


EMPLOYEE BY STATES



Count of Human Resources for each STR([index]) broken down by Location City. Color shows details about top state. The marks are labeled by count of Human Resources. The data is filtered on Selected Location, Tooltip (Location State) and Selected Year. The Selected Location filter keeps True. The Tooltip (Location State) filter keeps 7 members. The Selected Year filter keeps True.

EMPLOYEE BY STATES

40	Gary	26
41	Anderson	25
42	Farmington	24
43	New Castle	22
44	Mansfield	22
45	Crawfordsville	22
46	Aurora	22
47	Appleton	21
48	Southfield	20
49	Schaumburg	20
50	Racine	20
51	Levittown	20
52	Allentown	20
53	Ann Arbor	19
54	Palatine	18
55	Lima	18
56	East Saint Louis	18
57	Valley Forge	17
58	Muskegon	17
59	Lafayette	17
60	Muncie	16
61	Midland	16
62	Evanston	16
63	Bethlehem	16
64	Battle Creek	16
65	Naperville	15
66	London	15
67	Champaign	15
68	York	14
69	Mc Keesport	14
70	Joliet	14
71	Hamilton	14
72	Decatur	14
73	Dearborn	14
74	Troy	13
75	Johnstown	10
76	Jeffersonville	10
77	Frankfort	9


top state

False

True

Count of Human Resources for each STR([index]) broken down by Location City. Color shows details about top state. The marks are labeled by count of Human Resources. The data is filtered on Selected Location, Tooltip (Location State) and Selected Year. The Selected Location filter keeps True. The Tooltip (Location State) filter keeps 7 members. The Selected Year filter keeps True.

active/terminated - tooltip

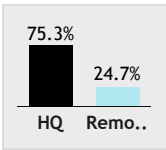
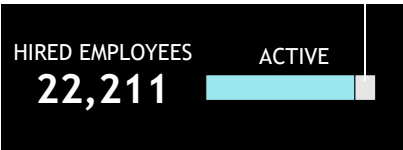


Count of Human Resources for each Employment Status. Color shows details about Employment Status. The marks are labeled by count of Human Resources. The data is filtered on Selected Location, Tooltip (Department), Tooltip (Department,Jobtitle), Tooltip (Gender), Tooltip (Gender,Race), Tooltip (Age (bin)), Tooltip (Location State), Selected Year, Tooltip (Age (bin)1) and Tooltip (Age (bin)) 1. The Selected Location filter keeps True. The Tooltip (Department) filter keeps 13 members. The Tooltip (Department,Jobtitle) filter keeps 243 members. The Tooltip (Gender) filter keeps 3 members. The Tooltip (Gender,Race) filter keeps 21 members. The Tooltip (Age (bin)) filter keeps 9 members. The Tooltip (Location State) filter keeps 7 members. The Selected Year filter keeps True. The Tooltip (Age (bin)1) filter keeps 9 members. The Tooltip (Age (bin)) 1 filter keeps 9 members.

HUMAN RESOURCES DASHBOARD

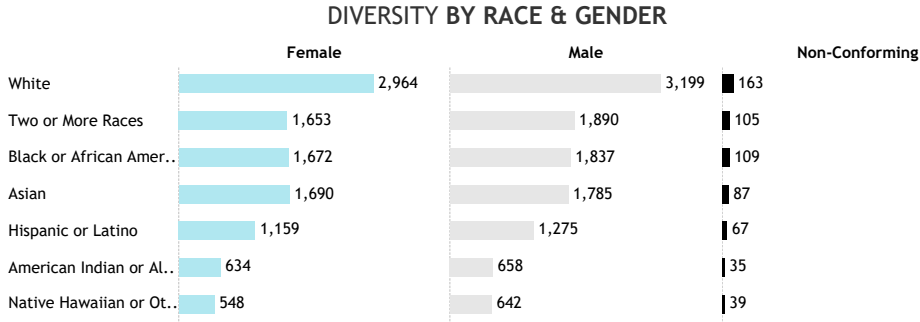
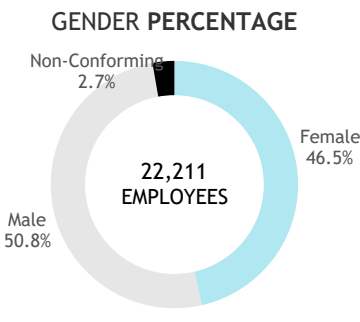

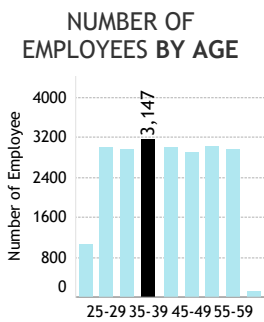
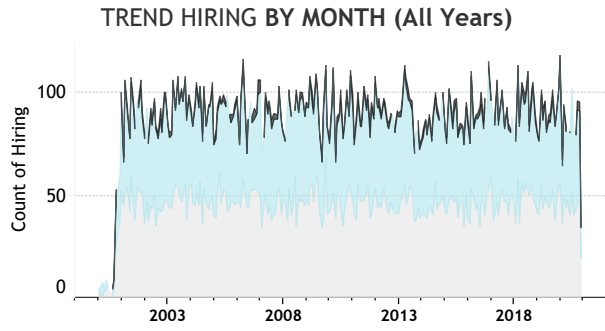

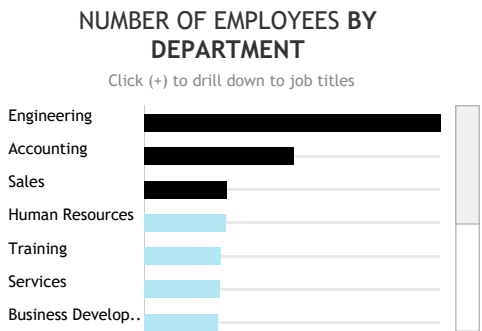
Filter Trend Hiring Chart for a specific year
All Years

Selected: All Locations

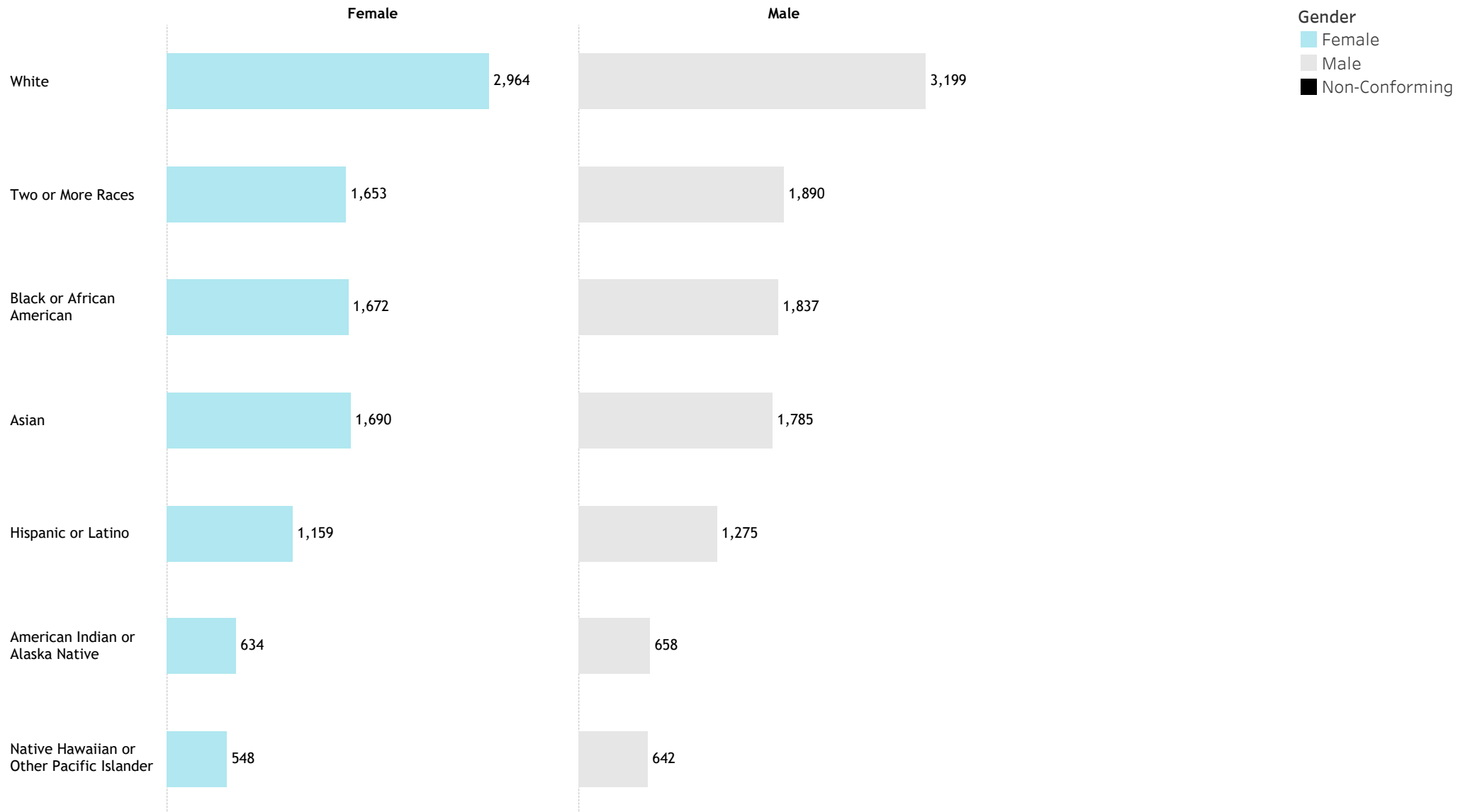


top state
False
True

Set Location (Headquarters/Remo..
All Locations




DIVERSITY BY RACE & GENDER



Count of Human Resources for each Race broken down by Gender. Color shows details about Gender. The marks are labeled by count of Human Resources. The data is filtered on Selected Location, which keeps True.

DIVERSITY BY RACE & GENDER



Count of Human Resources for each Race broken down by Gender. Color shows details about Gender. The marks are labeled by count of Human Resources. The data is filtered on Selected Location, which keeps True.

HUMAN RESOURCES DASHBOARD | EMPLOYEE DIRECTORY

ID	EMPLOYEE NAME	DEPARTMENT	BIRTH DATE	HIRE DATE	TERMINATION DATE	STATUS
00-0037846	Kimmy Walczynski Programmer Analyst I	Engineering	April 6, 1991 Male	January 20, 2002		Active
00-0041533	Ignatius Springett Business Analyst	Business Development	June 29, 1984 Male	August 4, 2019		Active
00-0045747	Corbie Bittlestone Solutions Engineer Manager	Sales	July 29, 1989 Male	December 10, 2010		Active
00-0055274	Baxy Matton Service Tech	Services	September 14, 1982 Female	October 4, 2005		Active
00-0076100	Terrell Suff Business Analyst	Product Management	November 4, 1994 Female	September 29, 2010	October 29, 2029	Active
00-0116166	Kacie Offiler Developer III	Engineering	January 18, 1971 Male	January 9, 2018		Active
00-0363185	Sandro Admans Quality Engineer	Product Management	November 19, 1979 Male	August 11, 2012		Active
00-0380704	Eugene Lehrahan Developer I	Engineering	October 14, 1988 Female	June 27, 2007		Active
00-0381660	Wainwright Corfield Business Systems Development	Engineering	December 13, 1996 Male	February 20, 2001	December 5, 2008	Terminated
00-0419202	Dyann Isoldi Web Developer I	Engineering	March 27, 1980 Male	January 27, 2005		Active
00-0472287	Grantley Oret Service Tech II	Services	June 9, 1975 Male	January 11, 2004		Active
00-0472832	Elmore Worner Business Systems Development	Engineering	July 1, 1966 Female	May 12, 2000		Active
00-0566380	Dud Brain Business Analyst	Business Development	March 17, 1984 Male	September 17, 2008		Active
00-0571075	Aguie Conford Research Assistant II	Business Development	February 11, 1971 Male	November 25, 2015		Active
00-0624189	Katerina Rosborough Analyst Programmer	Engineering	August 20, 1967 Male	May 17, 2019		Active
00-0715212	Alida Longley Staff Accountant III	Accounting	January 28, 1973 Female	April 2, 2002		Active