



# Electric Cars

158bn  
Total\_Cost

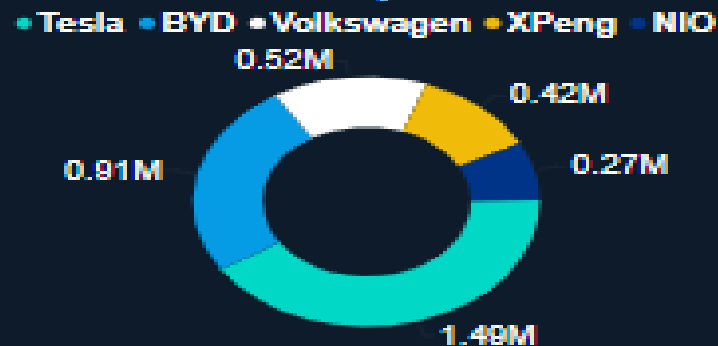
199bn  
Total\_Sales

42bn  
Total\_Profit

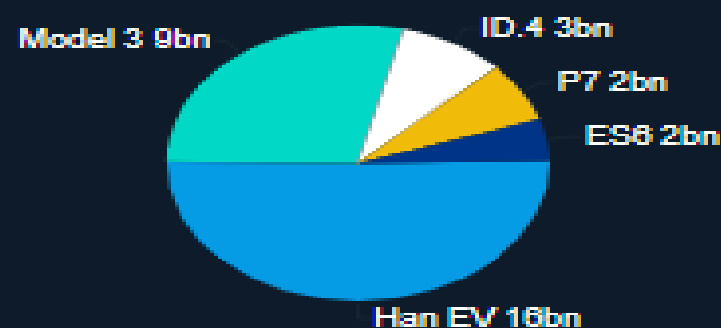
21%  
Profit\_Margin



Total Unit sold by Manufacturer



Total\_Profit and First Manufacturer by Model



## Vehicle\_Type

- ☐ Hatchback
- ☐ Sedan
- ☐ SUV

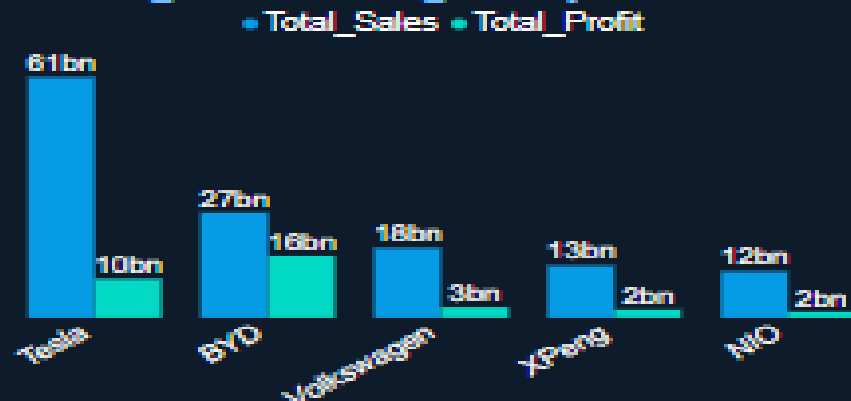
## Year

- ☐ 2021
- ☐ 2022
- ☐ 2023
- ☐ 2024

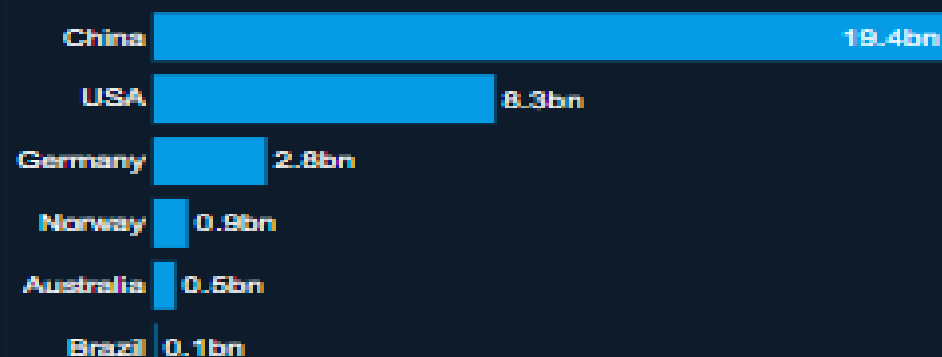
## Manufacturer

- ☐ BYD
- ☐ NIO
- ☐ Tesla
- ☐ Volkswagen
- ☐ XPeng

Total\_Sales and Total\_Profit by Manufacturer



Total\_Profit by Country



Total\_Profit by Year

