





NIKO RELOCATION
nikoinlondon@outlook.com
Wechat: nikoinlondon
www.nikorelocation.co.uk

Wiverton Tower, New Drum Street, London, E1

£1,038 | 3 Bedroom | 2 Bathroom



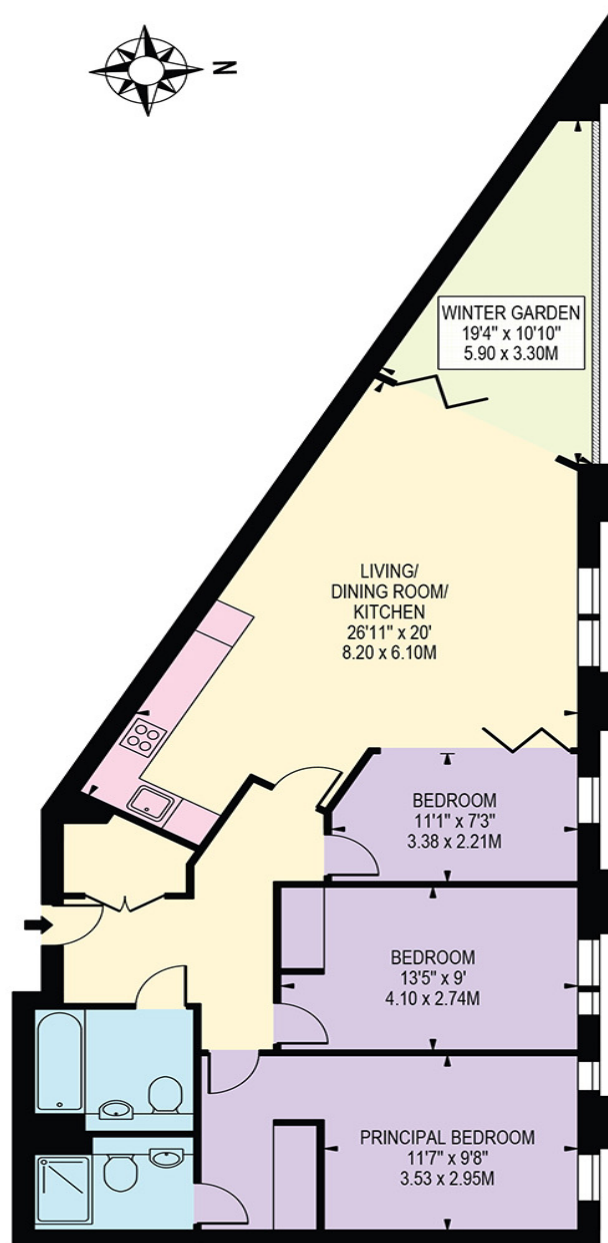


WIVERTON TOWER

APPROXIMATE TOTAL INTERNAL FLOOR AREA: 1050 SQ FT - 97.54 SQ M
(INCLUDING WINTER GARDEN)

APPROXIMATE GROSS INTERNAL FLOOR AREA: 940 SQ FT - 87.30 SQ M
(EXCLUDING WINTER GARDEN)

APPROXIMATE GROSS INTERNAL FLOOR AREA OF WINTER GARDEN: 110 SQ FT - 10.24 SQ M



SIXTH FLOOR.

FOR ILLUSTRATION PURPOSES ONLY

THIS FLOOR PLAN SHOULD BE USED AS A GENERAL OUTLINE FOR GUIDANCE ONLY AND DOES NOT CONSTITUTE IN WHOLE OR IN PART AN OFFER OR CONTRACT.
ANY INTENDING PURCHASER OR LESSEE SHOULD SATISFY THEMSELVES BY INSPECTION, SEARCHES, ENQUIRIES AND FULL SURVEY AS TO THE CORRECTNESS OF EACH STATEMENT.
ANY AREAS, MEASUREMENTS OR DISTANCES QUOTED ARE APPROXIMATE AND SHOULD NOT BE USED TO VALUE A PROPERTY OR BE THE BASIS OF ANY SALE OR LET



NIKO RELOCATION
nikoinlondon@outlook.com
Wechat: nikoinlondon
www.nikorelocation.co.uk
144621674

Letting Details:

- Let available date: Ask agent
- Deposit: 6,230
- Min. Tenancy: Ask agent
- Let type: Long term
- Furnish type: Furnished
- Council Tax: Ask agent

key Features:

- 3 bedrooms
- 1 reception room
- 2 bathrooms
- Winter Garden
- Lift
- Modern
- Concierge
- Gym
- New Build
- New Development