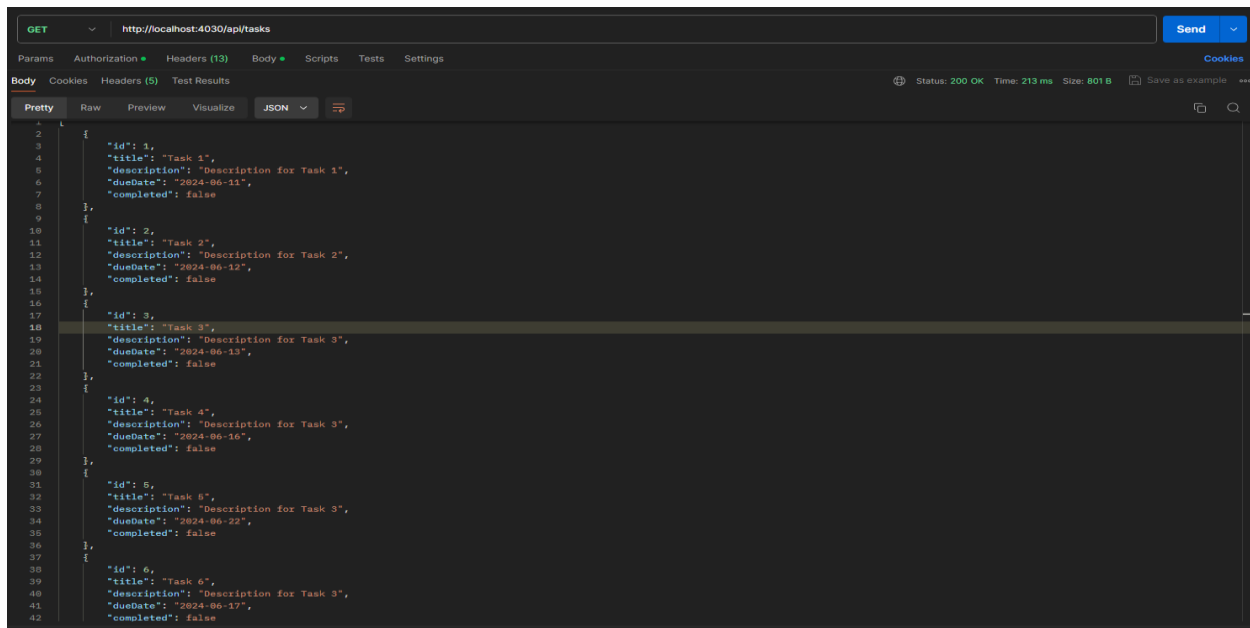


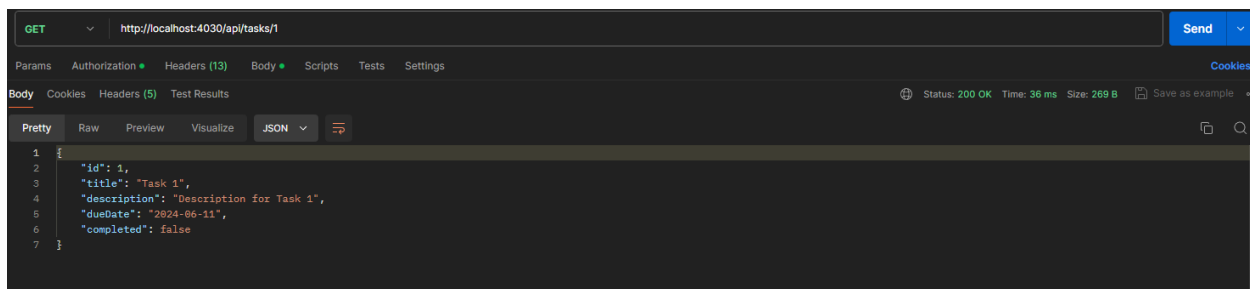
1 – TEST GET <http://localhost:4030/api/tasks>

(get all Tasks)



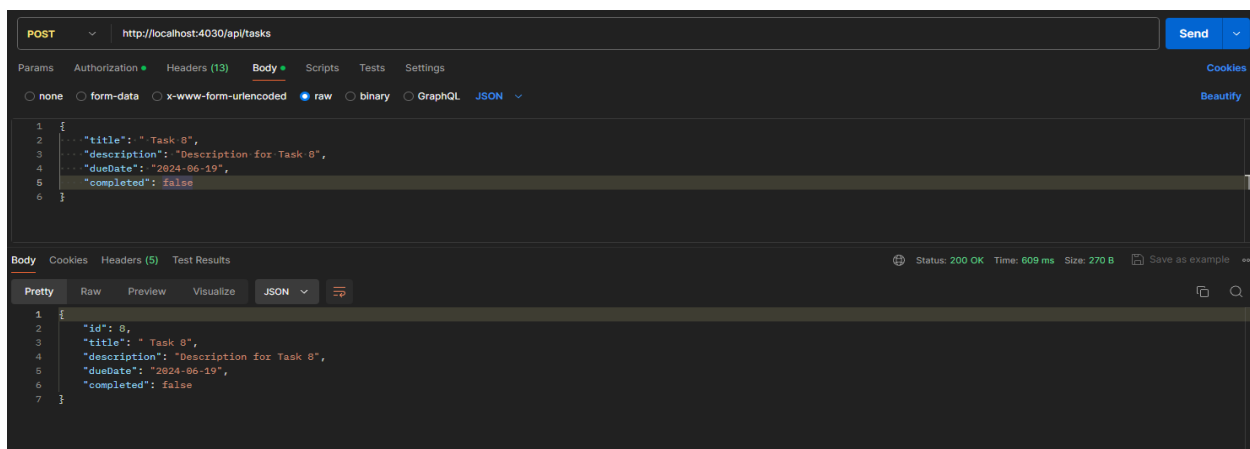
2- Test GET <http://localhost:4030/api/tasks/{{id}}>

(get task by id)

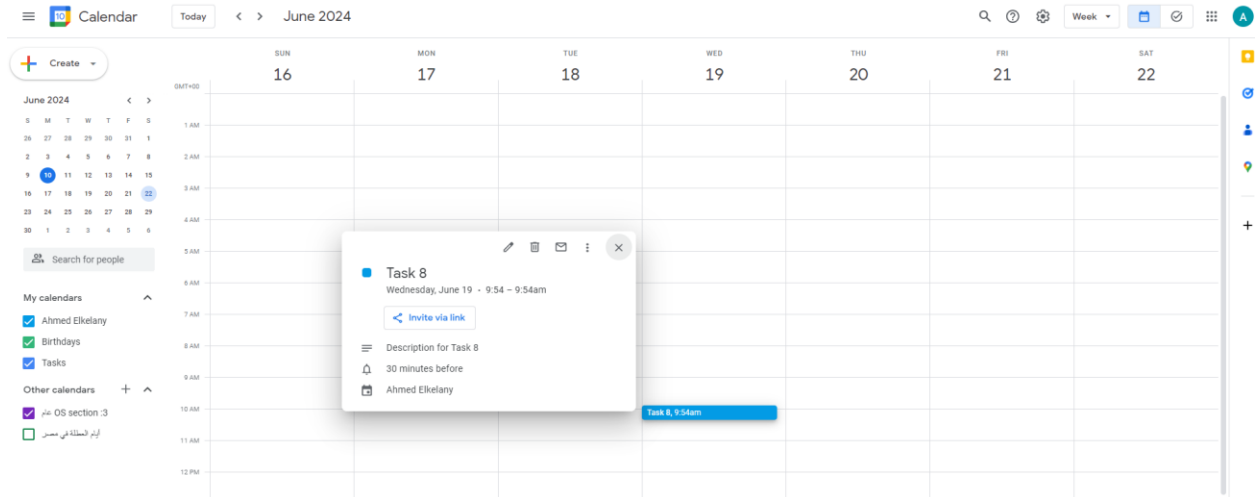


3- Test POST <http://localhost:4030/api/tasks>

(create new Task)

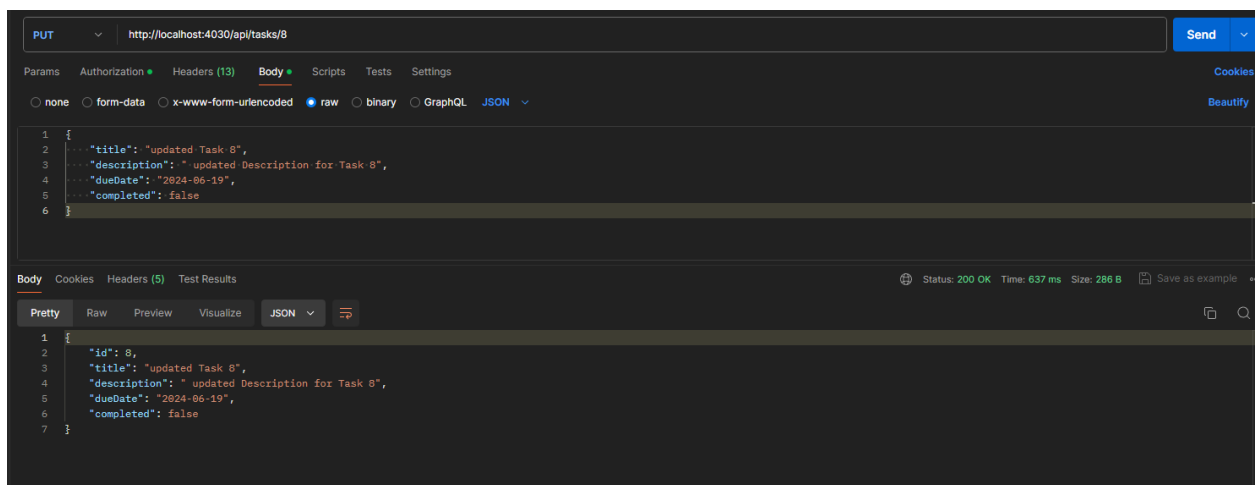


And add it to Google calendar using Google Calendar API



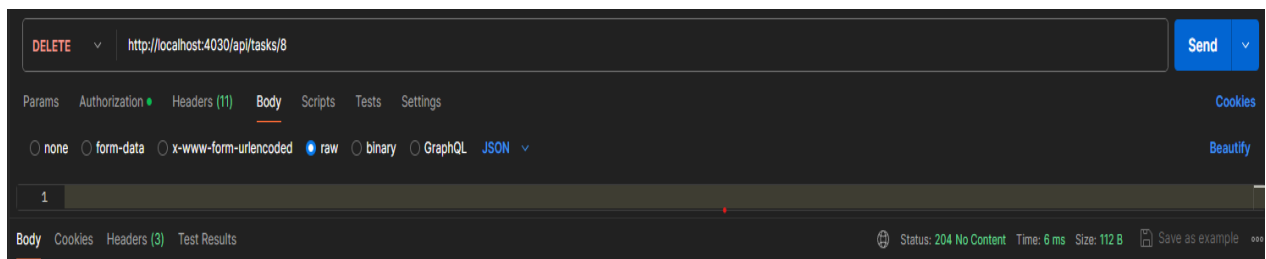
4- Test PUT <http://localhost:4030/api/tasks/{{id}}>

(Update Task)



5- DELETE <http://localhost:4030/api/tasks/{{id}}>

(Delete Task)



Interact with the user interface

1-create Task

Task Management

Title

Description

Due Date

2- update or delete task

<div><div>Task ID: 1</div><div>Task 1 Description for Task 1 2024-06-11</div><div>Edit</div><div>Delete</div></div>	<div><div>Task ID: 2</div><div>Task 2 Description for Task 2 2024-06-12</div><div>Edit</div><div>Delete</div></div>	<div><div>Task ID: 3</div><div>Task 3 Description for Task 3 2024-06-13</div><div>Edit</div><div>Delete</div></div>
<div><div>Task ID: 4</div><div>Task 4 Description for Task 3 2024-06-16</div><div>Edit</div><div>Delete</div></div>	<div><div>Task ID: 5</div><div>Task 5 Description for Task 3 2024-06-22</div><div>Edit</div><div>Delete</div></div>	<div><div>Task ID: 6</div><div>Task 6 Description for Task 3 2024-06-17</div><div>Edit</div><div>Delete</div></div>