

Grasshopper PDF Report

13 Nis 2022 23:27:37

Start : Nis 13, 11:27:36.580 ÖS

End : Nis 13, 11:27:36.623 ÖS

Duration : 0.043 s

Features

Scenarios

Steps

PASSED - 1

FAILED - 0

SKIPPED - 0

PASSED - 2

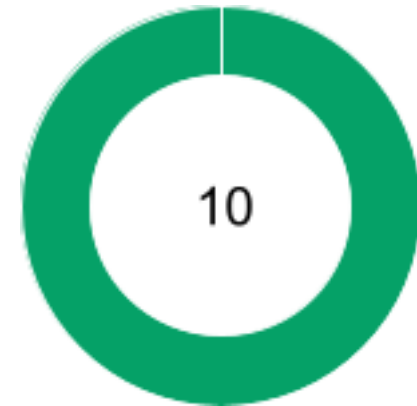
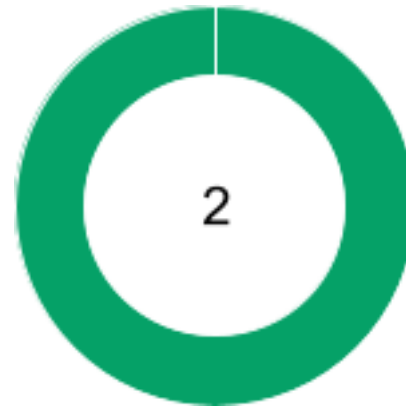
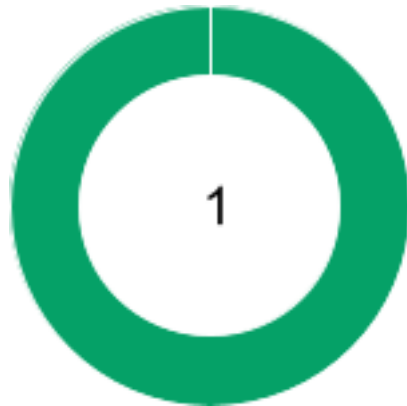
FAILED - 0

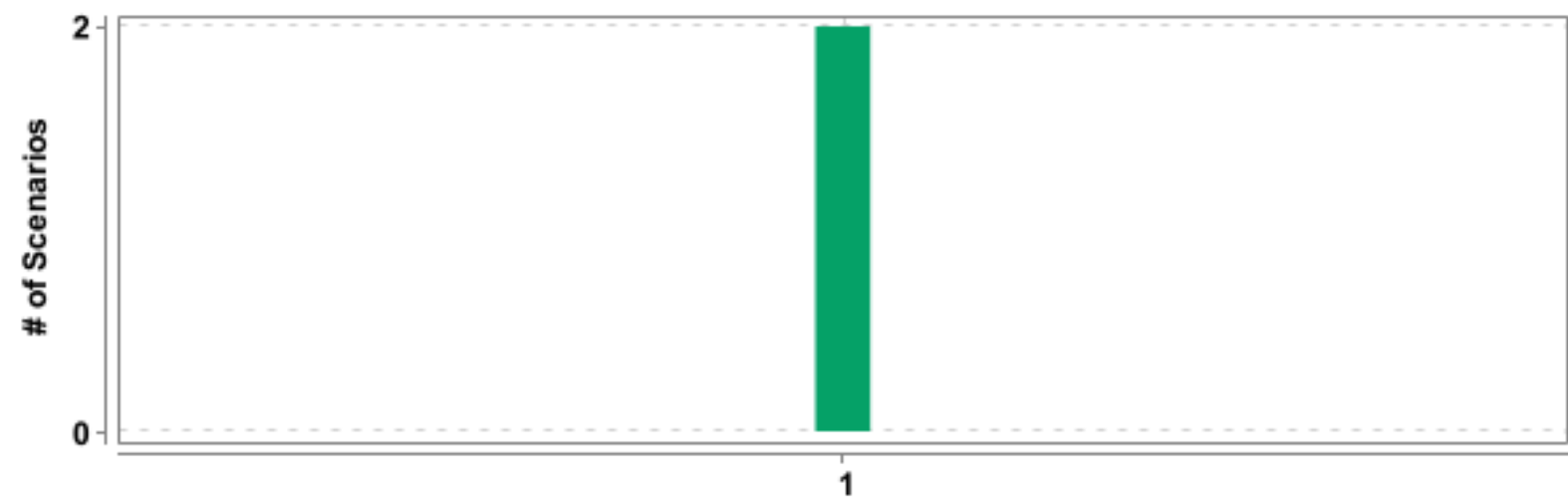
SKIPPED - 0

PASSED - 10


FAILED - 0

SKIPPED - 0




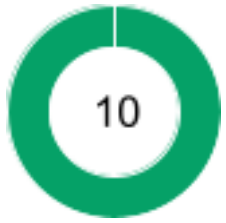


#	Feature Name	T	P	F	S	Duration
1	<u>feature deneme</u>	2	2	0	0	0.043 s

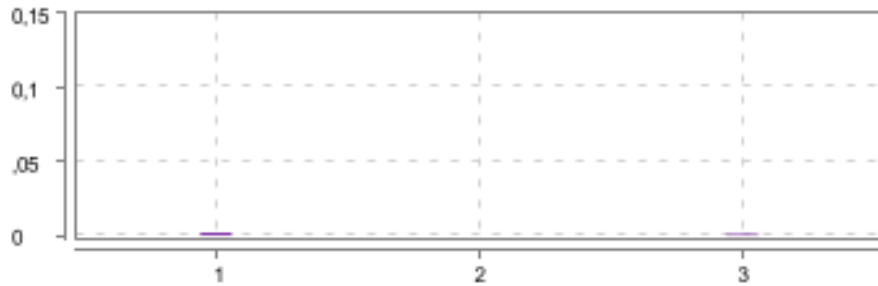



#	Feature Name	Scenario Name	T	P	F	S	Duration
1	<u>feature deneme</u>	<u>senario 1</u>	3	3	0	0	0.013 s
2	<u>feature deneme</u>	<u>senario 2</u>	7	7	0	0	0.017 s

(F)- feature deneme

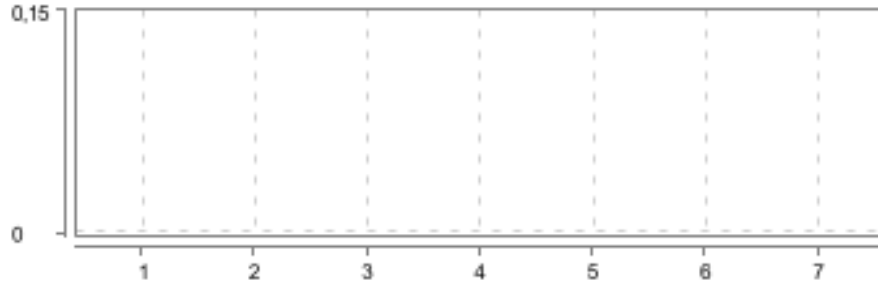

PASSED	DURATION - 0.043 s	Scenarios		Steps	
/ 11:27:36.580 ÖS // 11:27:36.623 ÖS /		Total - 2		Total - 10	
		Pass - 2		Pass - 10	
		Fail - 0		Fail - 0	
		Skip - 0		Skip - 0	

(S)- senario 1

PASSED	DURATION - 0.013 s		Steps	
/ 11:27:36.584 ÖS // 11:27:36.597 ÖS /			Total - 3	
feature deneme			Pass - 3	
@Tag3 @Tag2 @Tag1			Fail - 0	
		Skip - 0		

#	Step / Hook Details	Status	Duration
1	Given user on home page	PASSED	0.002 s
2	When user clicks to login button	PASSED	0.000 s
3	Then login form should be visible	PASSED	0.001 s

(S)- senario 2

PASSED	DURATION - 0.017 s		Steps	
/ 11:27:36.606 ÖS // 11:27:36.623 ÖS /			Total - 7	
feature deneme			Pass - 7	
@Tag2 @Tag1			Fail - 0	
		Skip - 0		

#	Step / Hook Details	Status	Duration
1	Given user on home page	PASSED	0.000 s

#	Step / Hook Details	Status	Duration
2	And user goes to login form	PASSED	0.000 s
3	When user input username	PASSED	0.000 s
4	And user input password	PASSED	0.000 s
5	And user clicks to login button	PASSED	0.000 s
6	Then page title should be My Account	PASSED	0.000 s
7	And My Account page should be visible	PASSED	0.000 s