


# BANK LOAN REPORT | SUMMARY



Total Loan Applications

38.6K

MTD  
4.3K

MoM  
6.9%

Total Funded Amount

\$435.8M

MTD  
\$54.0M

MoM  
13.0%

Total Amount Recieved

\$435.8M

MTD  
\$58.1M

MoM  
15.8%

Average Interest Rate

12.0%

MTD  
12.4%

MoM  
3.5%

Average DTI

13.3%

MTD  
13.7%

MoM  
2.7%

Summary

Overview

Details

State :  
All

Grade:  
All

Good vs Bad Loans:  
All

Select Measure  
Total Loan Applicati...

Good Loan Issued

86.2%

Good Loan Applications

33.2K

Good Loan Funded Amount

\$370.2M

Good Loan Received Amount

\$435.8M

Bad Loan Issued

13.8%

Bad loan Applications

5K

Bad Loan Funded Amount


\$65.5M

Bad Loan Received Amount

\$37.3M

Loan Status	Total Loan Applications	Total Funded Amount	Total Amount Received	MTD Funded Amount	MTD Received Amount	Avg. Interest Rate	Avg. DTI
Fully Paid	32145	\$351,358,350	\$411,586,256	\$41,302,025	\$47,815,851	11.64%	13.17%
Charged Off	5333	\$65,532,225	\$37,284,763	\$8,732,775	\$5,324,211	13.88%	14.00%
Current	1098	\$18,866,500	\$24,199,914	\$3,946,625	\$4,934,318	15.10%	14.72%
Total	38576	\$435,757,075	\$473,070,933	\$53,981,425	\$58,074,380	12.05%	13.33%

# BANK LOAN REPORT | OVERVIEW



Total Loan Applications		Total Funded Amount		Total Amount Recieved		Average Interest Rate		Average DTI	
38.6K		\$435.8M		\$435.8M		12.0%		13.3%	
MTD	MoM	MTD	MoM	MTD	MoM	MTD	MoM	MTD	MoM
4.3K	6.9%	\$54.0M	13.0%	\$58.1M	15.8%	12.4%	3.5%	13.7%	2.7%



Summary



Overview



Details

State :

All

Grade:

All

Good vs Bad Loans:

All

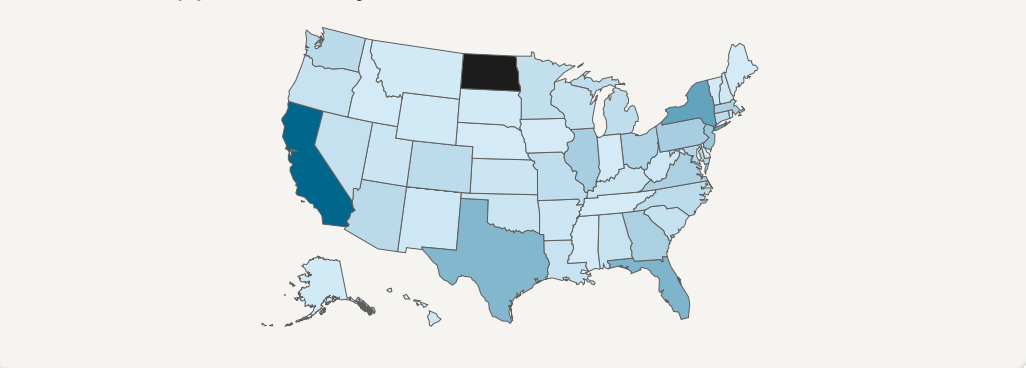
Select Measure

Total Loan Applicati...

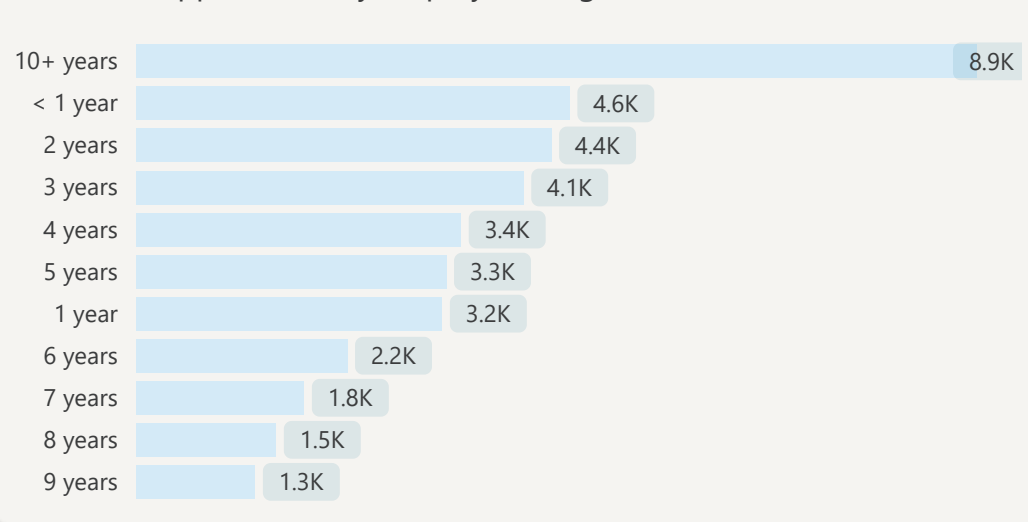
Total Loan Applications by Month



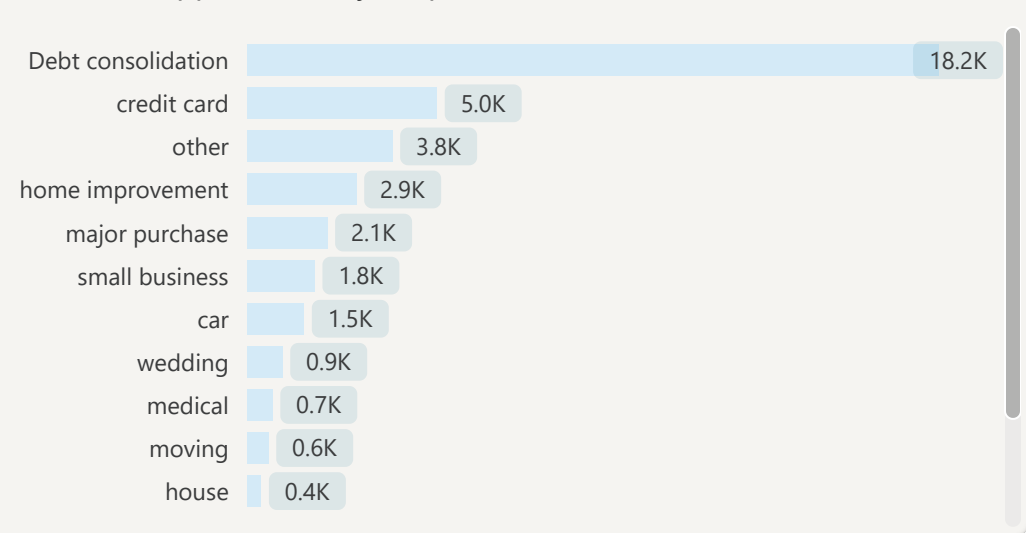
Total Loan Applications by State




Total Loan Applications by Employee Length



Total Loan Applications by Purpose



# BANK LOAN REPORT | DETAILS



Total Loan Applications

38.6K

MTD 4.3K MoM 6.9%

Total Funded Amount

\$435.8M

MTD \$54.0M MoM 13.0%

Total Amount Recieved

\$435.8M

MTD \$58.1M MoM 15.8%

Average Interest Rate

12.0%

MTD 12.4% MoM 3.5%

Average DTI

13.3%

MTD 13.7% MoM 2.7%

Summary

Overview

Details

State :  
All

Grade:  
All

Good vs Bad Loans:  
All

Select Measure  
Total Loan Applicati...

Id	Grade	Installment	Interest Rate	Issued Date	Sub Grade	Purpose	Funded Amount	Received Amount
61390	A	125.13	0.08	Wednesday, February 10, 2021	A5	credit card	\$4,000	\$4,000
67503	A	316.11	0.09	Saturday, October 09, 2021	A4	Debt consolidation	\$10,000	\$11,000
68163	A	92.82	0.07	Wednesday, February 10, 2021	A3	small business	\$3,000	\$3,000
68381	A	209.54	0.09	Monday, March 08, 2021	A5	Debt consolidation	\$6,625	\$7,000
69001	A	476.58	0.09	Thursday, September 09, 2021	A5	credit card	\$15,000	\$17,000
69251	A	188.02	0.08	Saturday, May 08, 2021	A3	other	\$6,000	\$6,000
69828	A	474.42	0.09	Monday, March 08, 2021	A5	other	\$15,000	\$17,000
69990	A	484.85	0.08	Wednesday, February 10, 2021	A5	credit card	\$15,500	\$17,000
84918	A	155.38	0.07	Tuesday, September 07, 2021	A2	other	\$5,000	\$5,000
88854	A	155.38	0.07	Saturday, August 07, 2021	A2	house	\$5,000	\$5,000
90376	A	155.38	0.07	Wednesday, July 07, 2021	A2	other	\$5,000	\$5,000
90395	A	156.84	0.08	Wednesday, July 07, 2021	A4	Debt consolidation	\$5,000	\$5,000