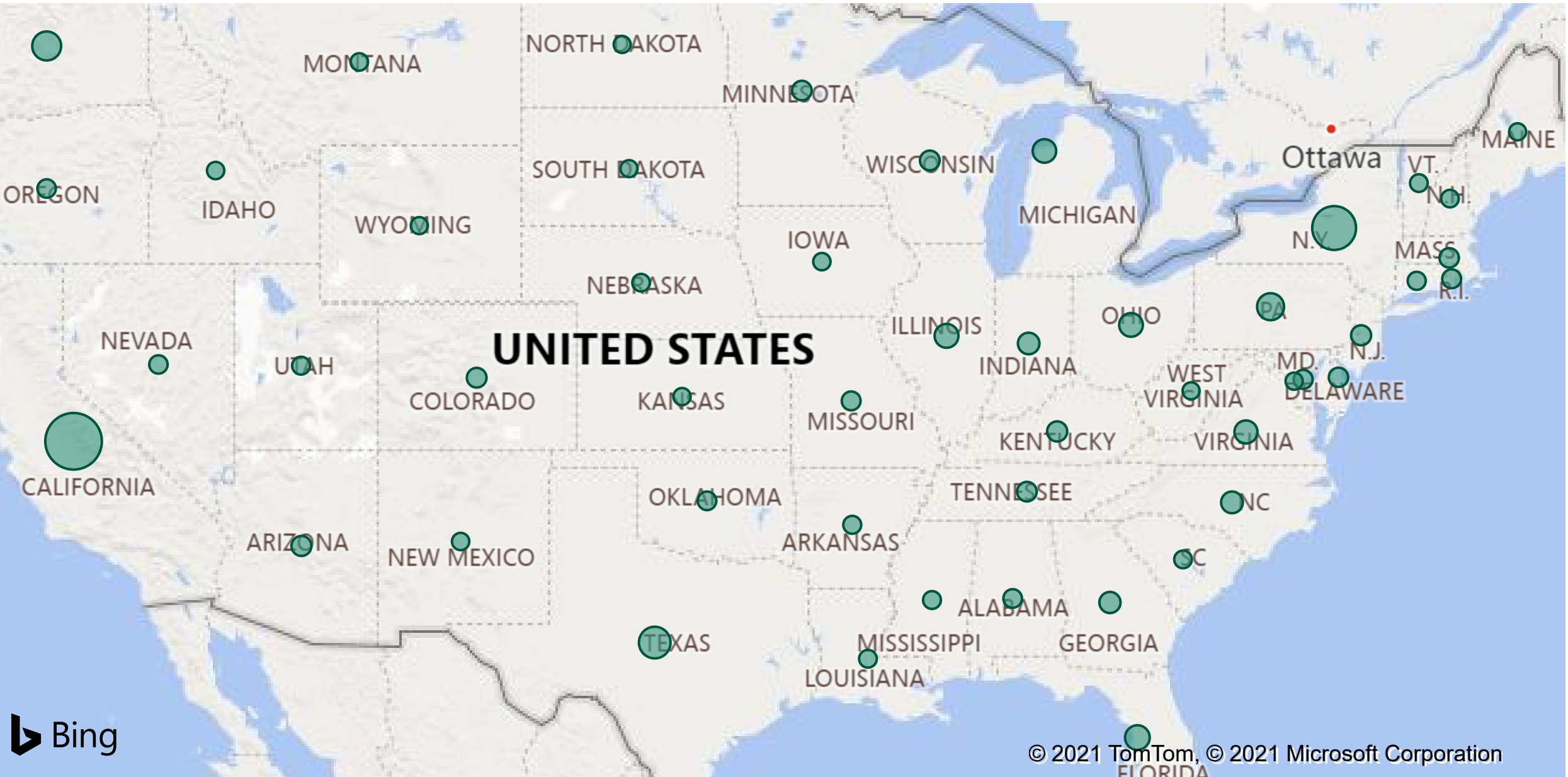


Sales by City

City	Sales	Profit Ratio
New York City	256.37K	24.20%
Los Angeles	175.85K	17.31%
Seattle	119.54K	24.39%
San Francisco	112.67K	15.54%
Philadelphia	109.08K	-12.69%
Houston	64.50K	-15.74%
Chicago	48.54K	-13.71%
San Diego	47.52K	13.42%
Jacksonville	44.71K	-5.20%
Springfield	43.05K	14.40%
Total	2297.20K	12.47%

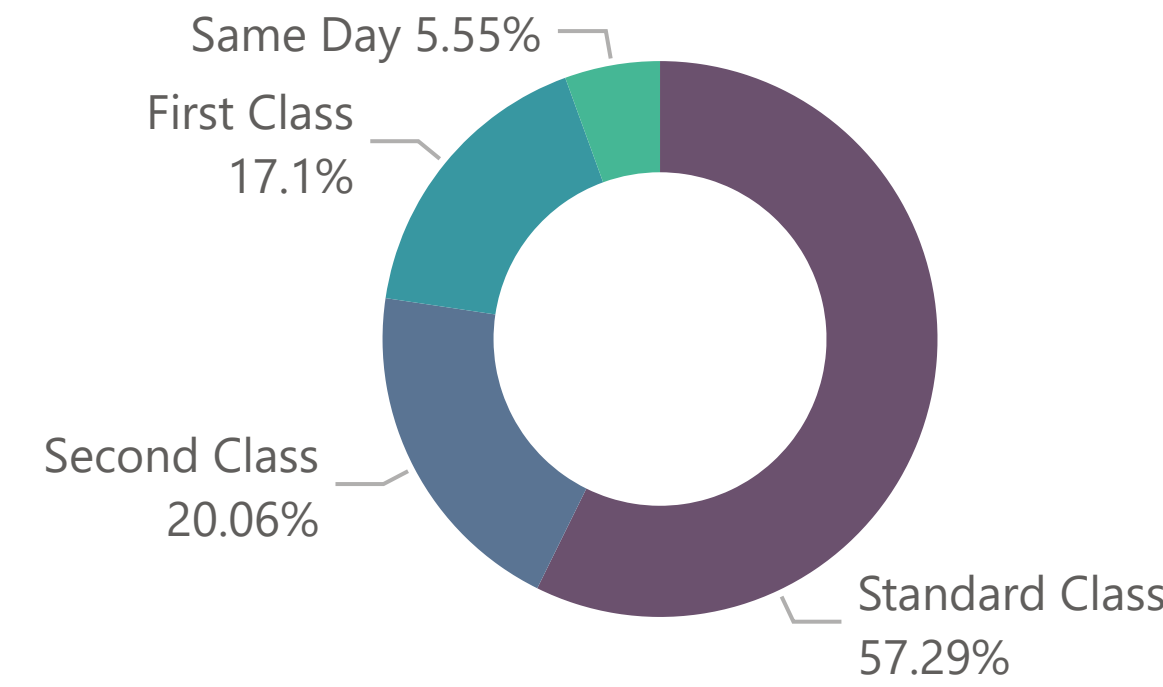
Sales by State



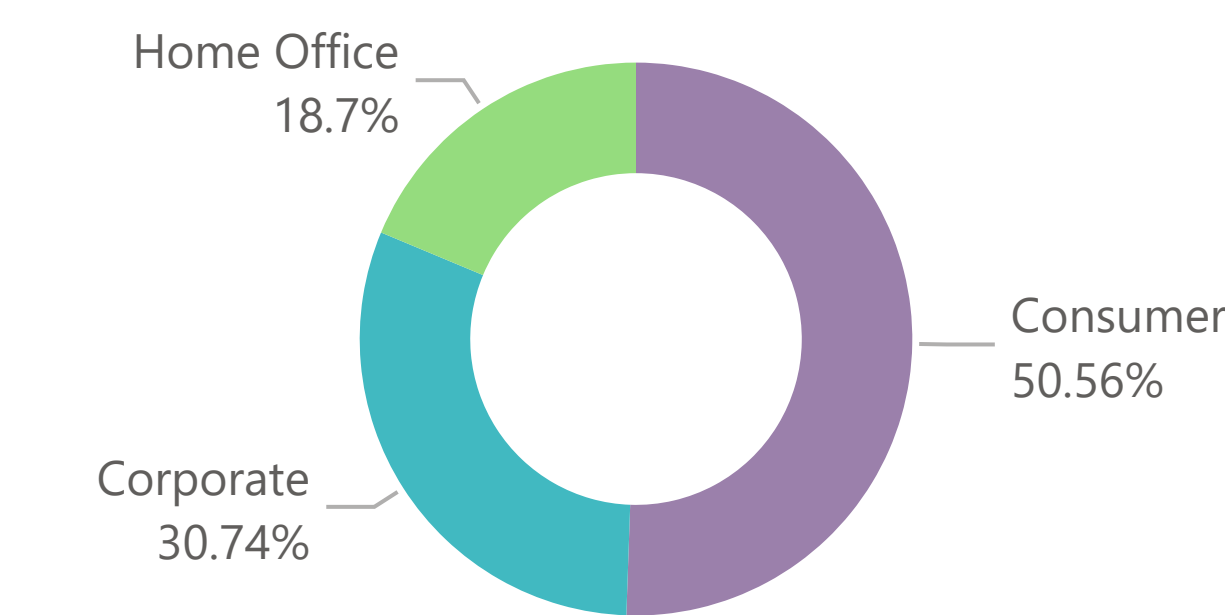
Sales vs Profit by Sub-Category

Sub-Category	Total Sales	Total Profit	Profit Ratio
Phones	330.01K	44.52K	13.49%
Chairs	328.45K	26.59K	8.10%
Storage	223.84K	21.28K	9.51%
Tables	206.97K	-17.73K	-8.56%
Binders	203.41K	30.22K	14.86%
Machines	189.24K	3.38K	1.79%
Accessories	167.38K	41.94K	25.05%
Copiers	149.53K	55.62K	37.20%
Bookcases	114.88K	-3.47K	-3.02%
Appliances	107.53K	18.14K	16.87%
Total	2297.20K	286.40K	12.47%

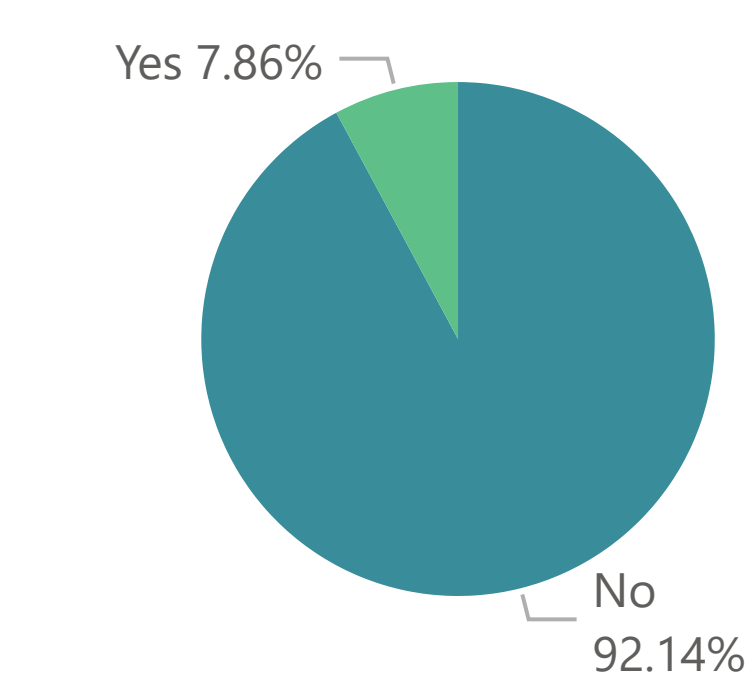
Profit by Ship Mode



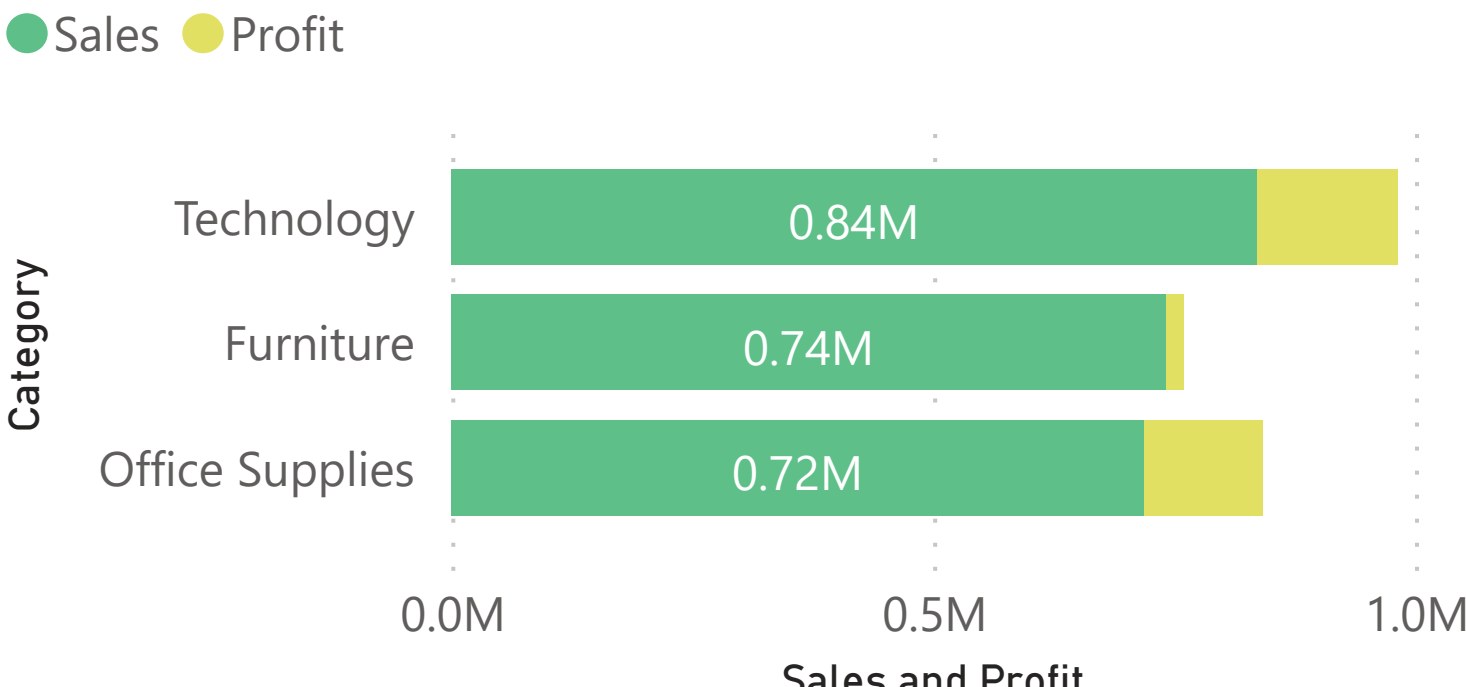
Sales by Segment



Returned



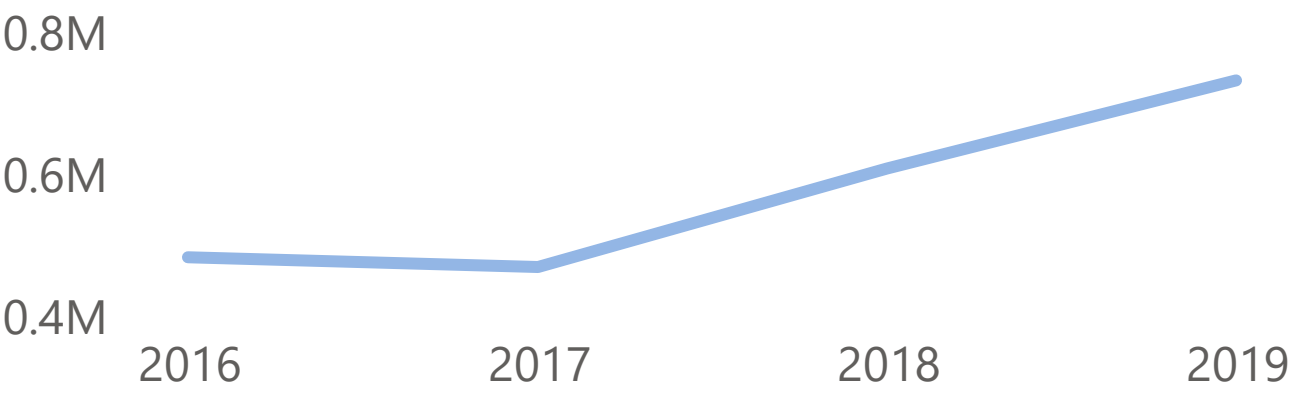
Sales and Profit by Category



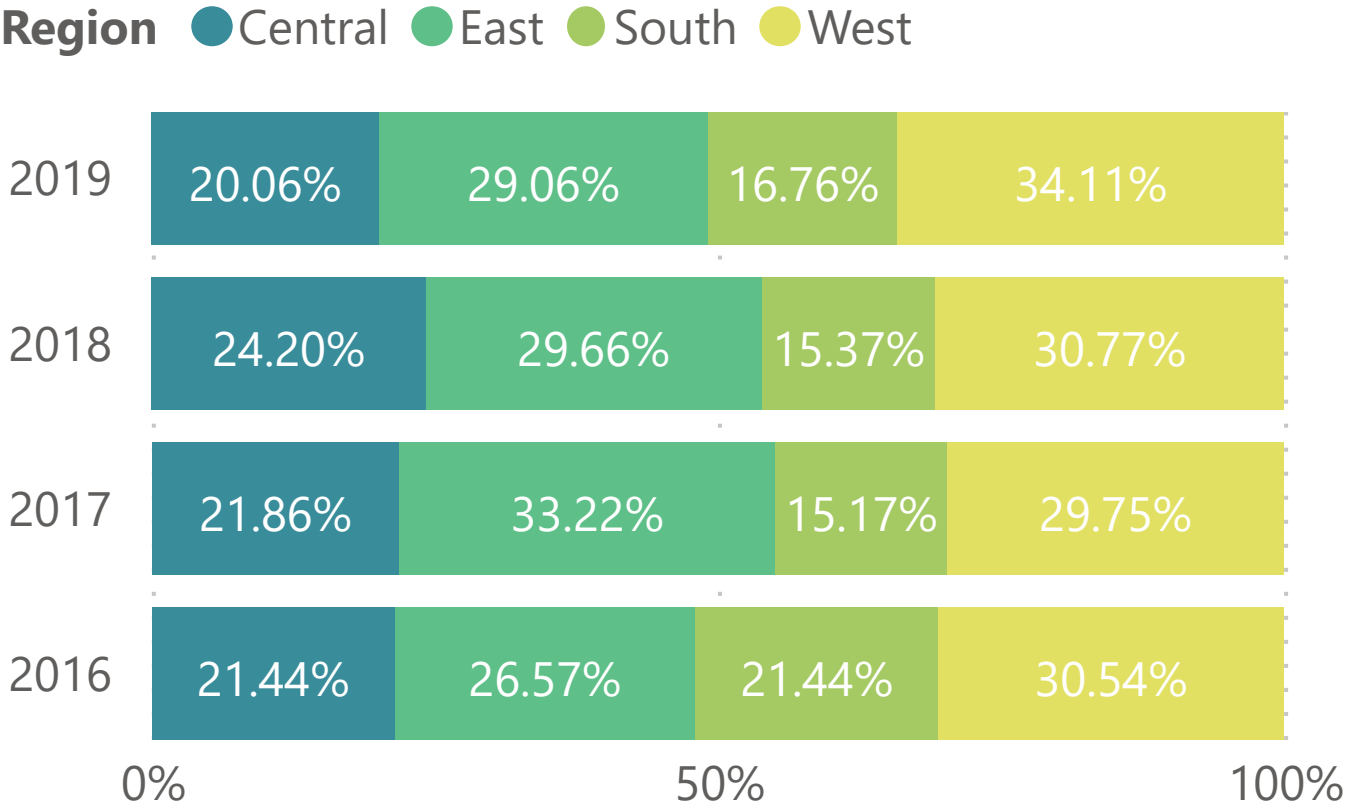
Product Tops

Select Product Category or Region on the left pane in order to filter product on the right to find out tops

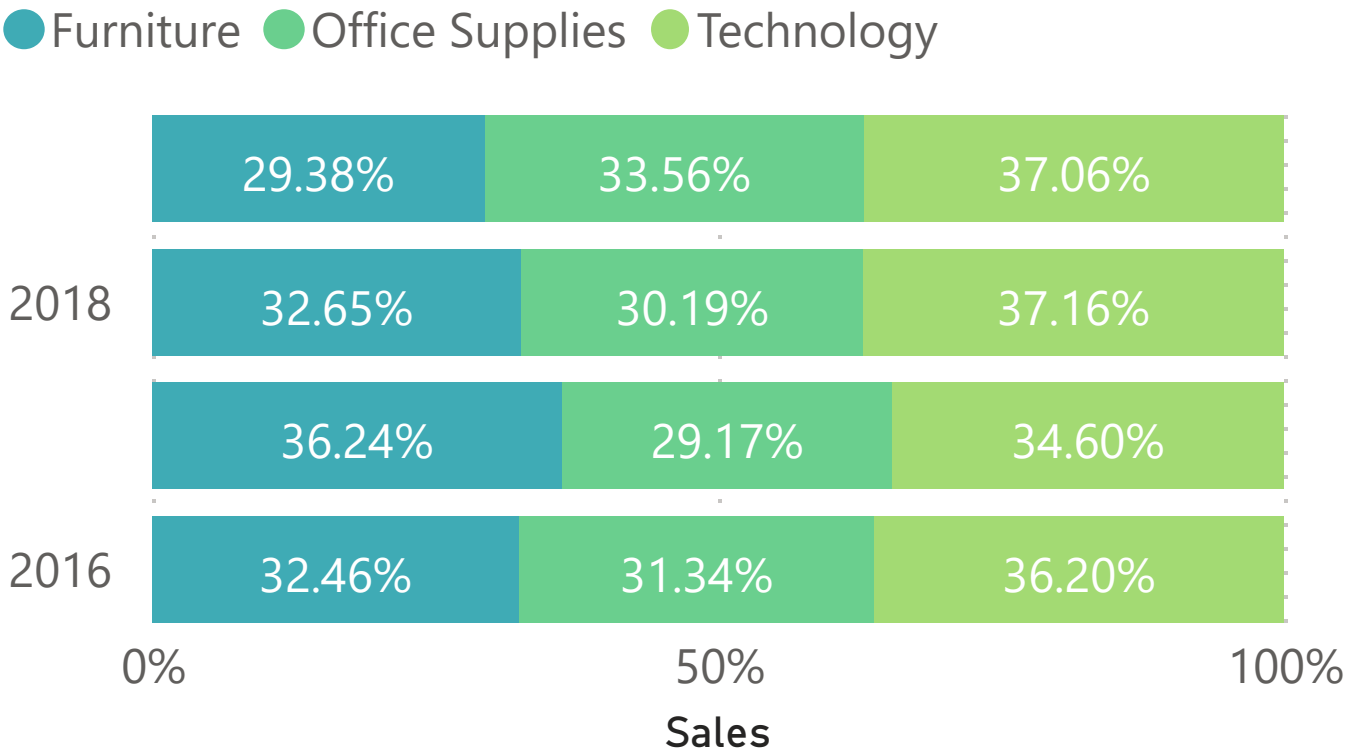
Sales by Year



Sales by Region



Sales by Year and Category



Product Name	Sales	Discount	Profit	Profit Ratio	Profit per Order	Quantity	Sales per Customer
Canon imageCLASS 2200 Advanced Copier	61600	60%	25199.93	40.91%	5,039.99	20	12,319.96
Fellowes PB500 Electric Punch Plastic Comb Binding Machine with Manual Bind	27453	240%	7753.04	28.24%	775.30	31	2,745.34
Cisco TelePresence System EX90 Videoconferencing Unit	22638	50%	-1811.08	-8.00%	-1,811.08	6	22,638.48
HON 5400 Series Task Chairs for Big and Tall	21871	160%	0.00	0.00%	0.00	39	2,733.82
GBC DocuBind TL300 Electric Binding System	19823	330%	2233.51	11.27%	203.05	37	1,802.13
GBC Ibimaster 500 Manual ProClick Binding System	19025	470%	760.98	4.00%	84.55	48	2,113.83
Hewlett Packard LaserJet 3310 Copier	18840	160%	6983.88	37.07%	872.99	38	2,354.96
HP Designjet T520 Inkjet Large Format Printer - 24" Color	18375	50%	4094.98	22.29%	1,364.99	12	6,124.97
GBC DocuBind P400 Electric Binding System	17965	270%	-1878.17	-10.45%	-313.03	27	2,994.18
High Speed Automatic Electric Letter Opener	17030	20%	-262.00	-1.54%	-87.33	11	5,676.77
Lexmark MX611dhe Monochrome Laser Printer	16830	160%	-4589.97	-27.27%	-1,147.49	18	4,207.48
Martin Yale Chadless Opener Electric Letter Opener	16656	60%	-1299.18	-7.80%	-216.53	22	2,776.03
Ibico EPK-21 Electric Binding System	15876	100%	3345.28	21.07%	1,115.09	13	5,291.97
Riverside Palais Royal Lawyers Bookcase, Royale Cherry Finish	15611	117%	-669.54	-4.29%	-133.91	24	3,122.19
3D Systems Cube Printer, 2nd Generation, Magenta	14300	0%	3717.97	26.00%	1,858.99	11	7,149.95
Samsung Galaxy Mega 6.3	13944	80%	1822.76	13.07%	303.79	39	2,323.94
Apple iPhone 5	12997	120%	1611.58	12.40%	268.60	24	2,166.10
Bretford Rectangular Conference Table Tops	12995	295%	-327.23	-2.52%	-27.27	46	1,082.94
Global Troy Executive Leather Low-Back Tilter	12975	180%	951.86	7.34%	105.76	32	1,441.71
Canon PC1060 Personal Laser Copier	11620	60%	4570.93	39.34%	1,142.73	19	2,904.96
SAFCO Arco Folding Chair	11573	260%	1179.37	10.19%	90.72	53	890.21
Honeywell Enviracaire Portable HEPA Air Cleaner for 17' x 22' Room	11304	40%	3247.02	28.72%	405.88	40	1,413.06
Cubify CubeX 3D Printer Double Head Print	11100	160%	-8879.97	-80.00%	-2,959.99	9	3,699.99
DMI Eclipse Executive Suite Bookcases	11047	110%	90.18	0.82%	15.03	27	1,841.10
Tennsco 6- and 18-Compartment Lockers	10925	60%	1575.11	14.42%	143.19	43	993.18
Plantronics CS510 - Over-the-Head monaural Wireless Headset System	10822	80%	3085.03	28.51%	308.50	35	1,082.24
Total	2297201	156109%	286397.02	12.47%	28.66	37873	229.86