



SUPERMARKET SALES

615K
SALES

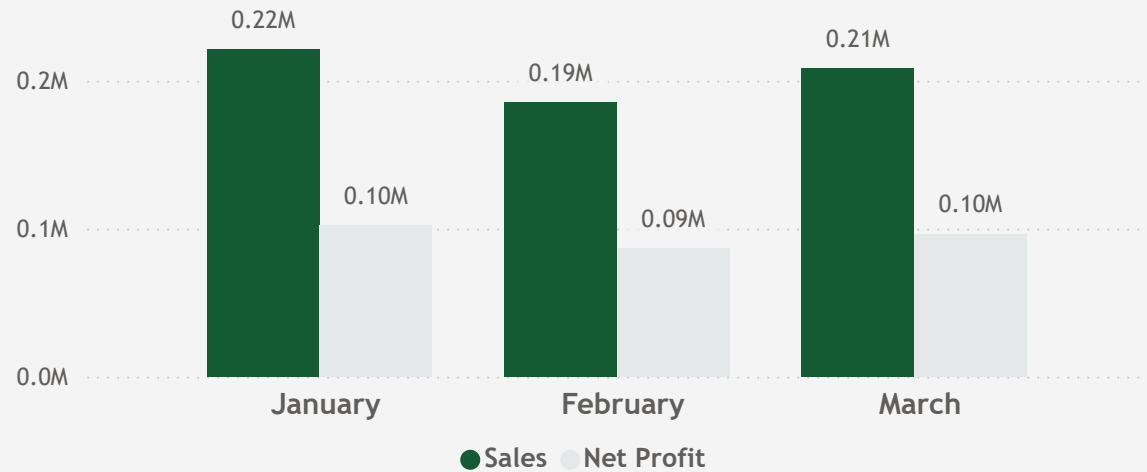
286K
NET PROFIT

63%
GROSS MARGIN

6.97
RATING

1K
CUSTOMERS

Sales & Net Profit by Month



Product Line

Net Profit

Rating

Gross Margin %

Fashion accessories	49,649	7.0	69%
Sports and travel	48,666	6.9	63%
Electronic accessories	47,529	6.9	62%
Food and beverages	49,801	7.1	62%
Health and beauty	43,222	7.0	62%
Home and lifestyle	46,783	6.8	61%
Total	285,651	7.0	63%

FILTERS

NET PROFIT

SALES

GENDER

Female

Male


PAYMENT TYPE

Cash

Credit card

Ewallet

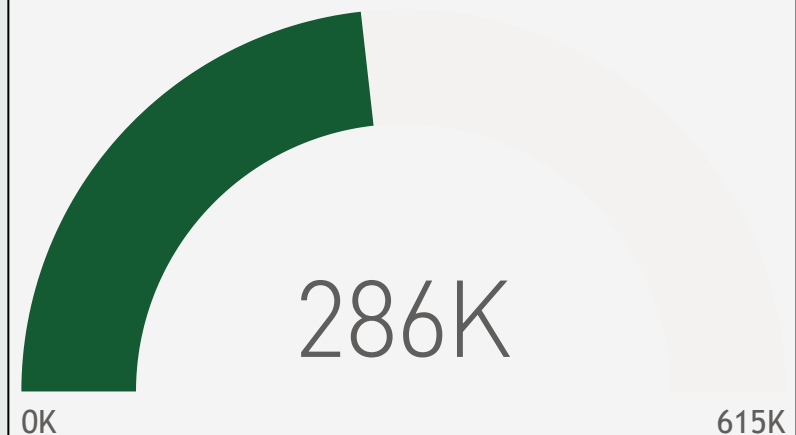
Sales by Branch



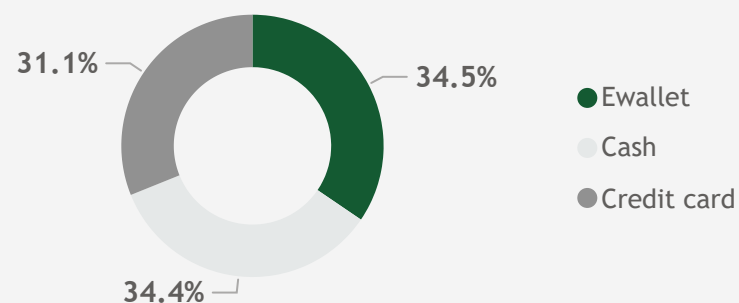
Sales by Cities



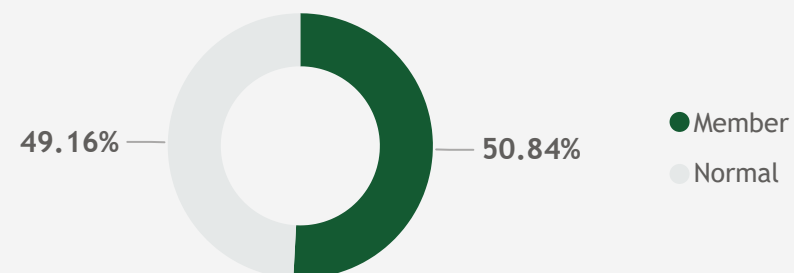
Net Profit vs Sales



Count by Payment Type



Sales by Customer Type



Sales by Gender

