



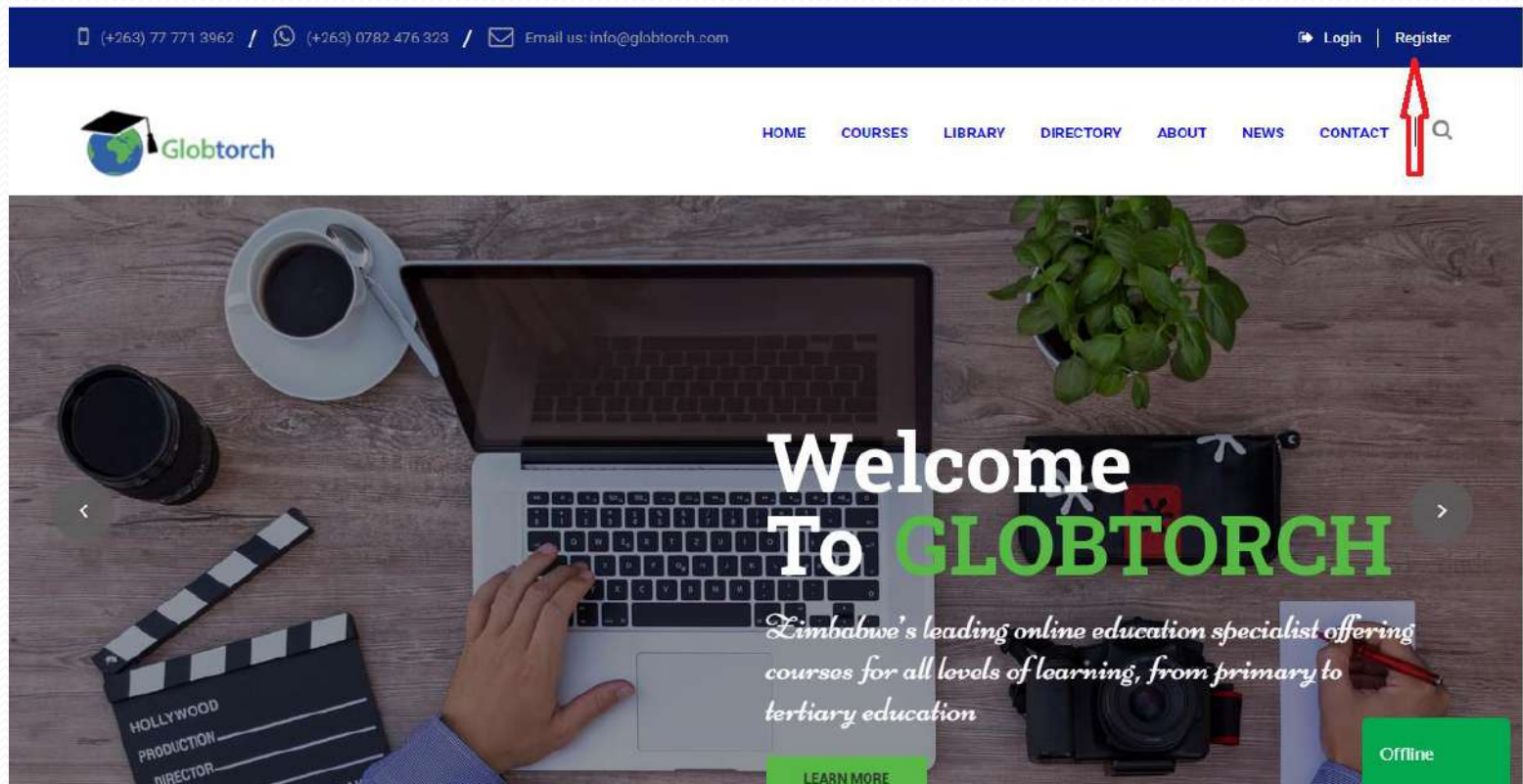
Globtorch

student guide

“ Learning Anywhere On Your Time”



Creating an account



Enter your details below

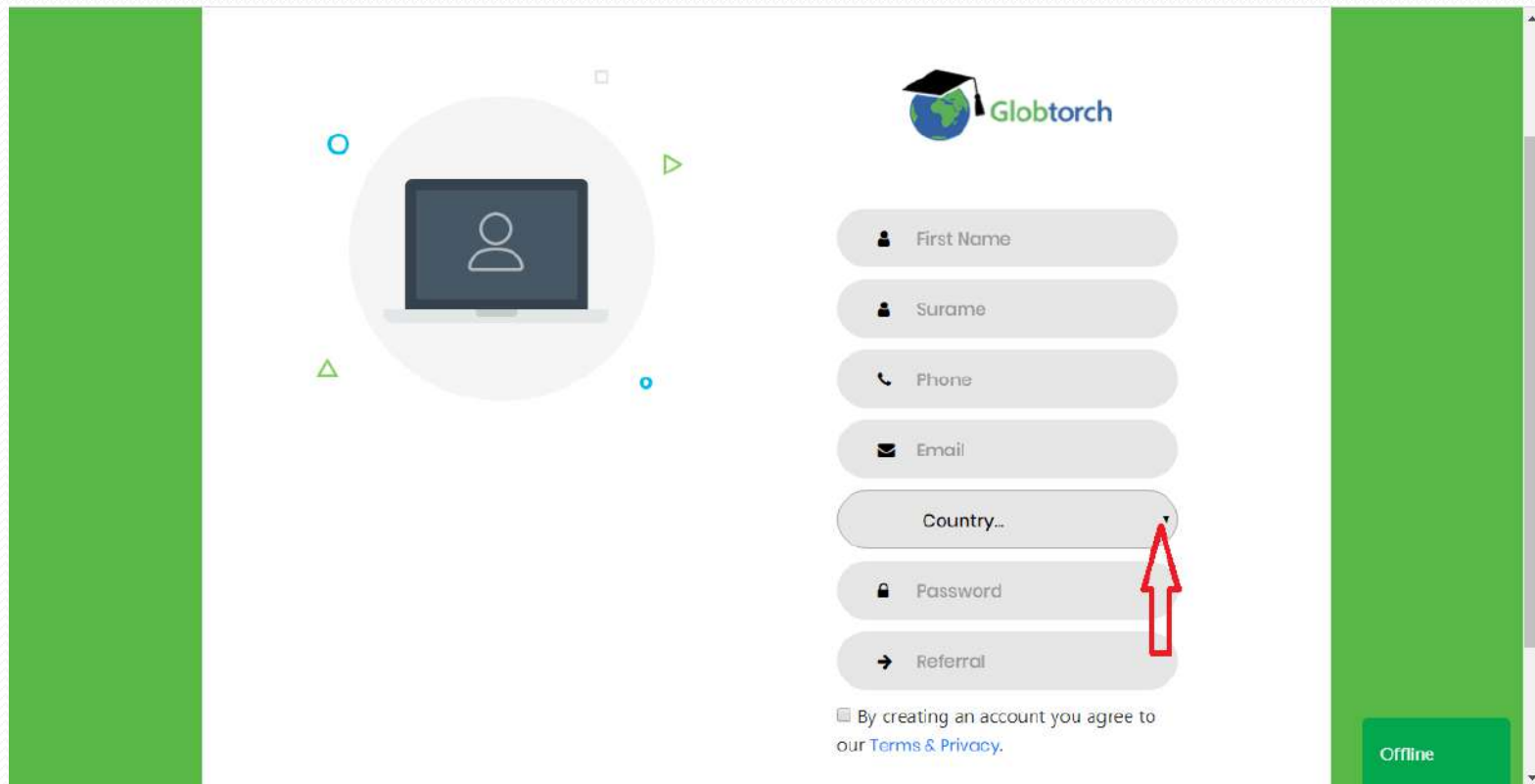


☐ By creating an account you agree to our [Terms & Privacy](#).


REGISTER NOW

Offline

Click on the drop down to choose your country



The image shows a registration form for Globtorch. On the left, there is a circular icon containing a laptop with a person silhouette on its screen, surrounded by four small geometric shapes (a square, a triangle, a circle, and a diamond). The Globtorch logo, featuring a graduation cap over a globe, is positioned at the top right of the form area. Below the logo, there are seven input fields: 'First Name', 'Surname', 'Phone', 'Email', 'Country...', 'Password', and 'Referral'. A red arrow points to the 'Country...' field, which has a small downward arrow on its right side. At the bottom of the form, there is a checkbox with the text 'By creating an account you agree to our [Terms & Privacy.](#)'. The entire form is set against a white background with green vertical bars on the left and right sides. A green bar at the bottom right contains the text 'Offline'.



First Name

Surname

Phone

Email

Country...

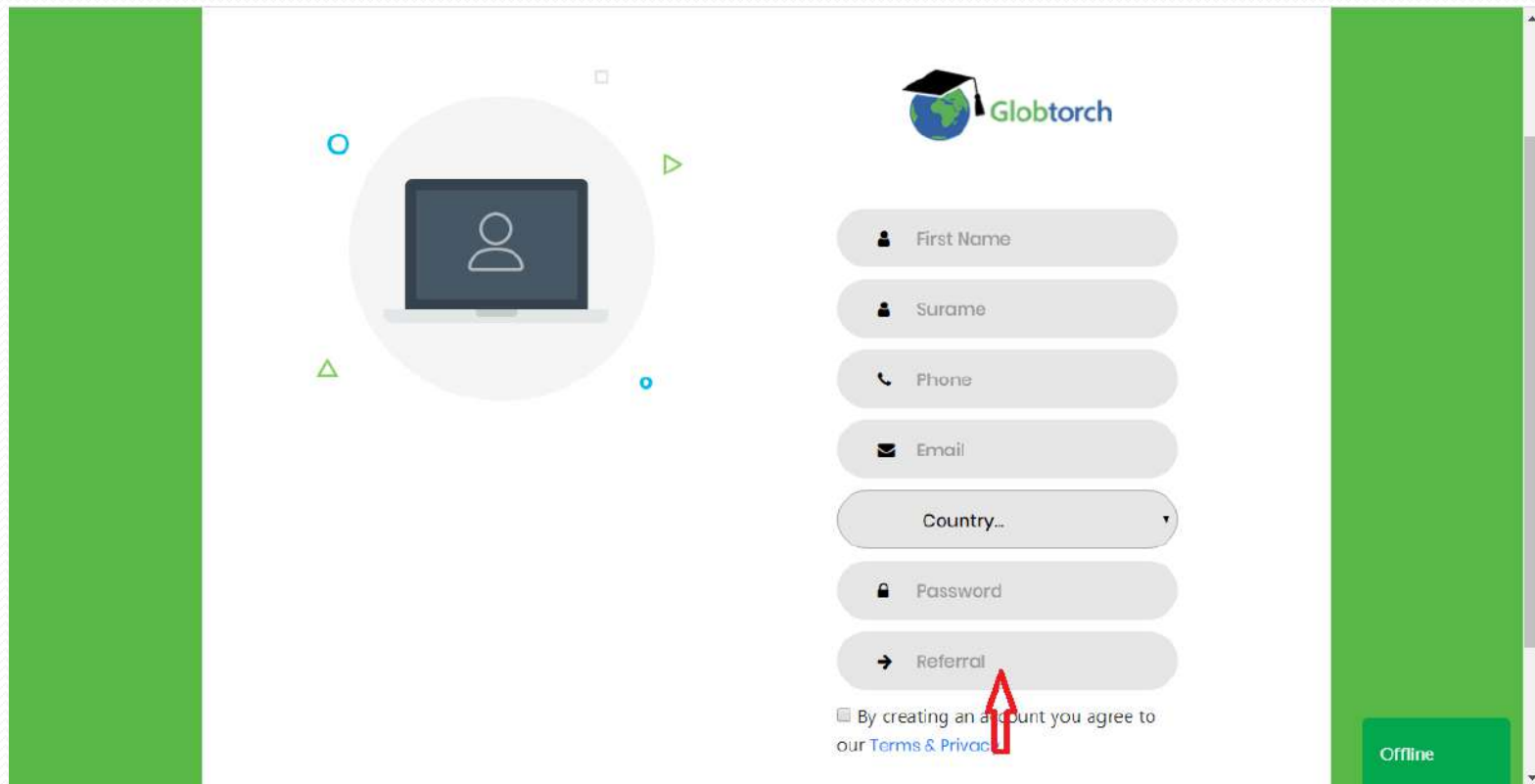
Password

Referral


☐ By creating an account you agree to our [Terms & Privacy.](#)

Offline

Don't worry about Referral. Leave it blank



The image shows a registration form for Globtorch. On the left, there is a circular icon containing a laptop with a person silhouette on its screen, surrounded by four small geometric shapes (a square, a triangle, a circle, and a diamond). The Globtorch logo, featuring a graduation cap over a globe, is positioned at the top right of the form area. Below the logo, there are seven input fields: 'First Name', 'Surname', 'Phone', 'Email', 'Country...' (with a dropdown arrow), 'Password', and 'Referral' (with a right-pointing arrow icon). A red arrow points to the 'Referral' field. At the bottom, there is a checkbox with the text 'By creating an account you agree to our [Terms & Privacy](#)'. The entire form is set against a white background with green vertical bars on the left and right sides. A green bar at the bottom right contains the text 'Offline'.



First Name

Surname

Phone

Email

Country...

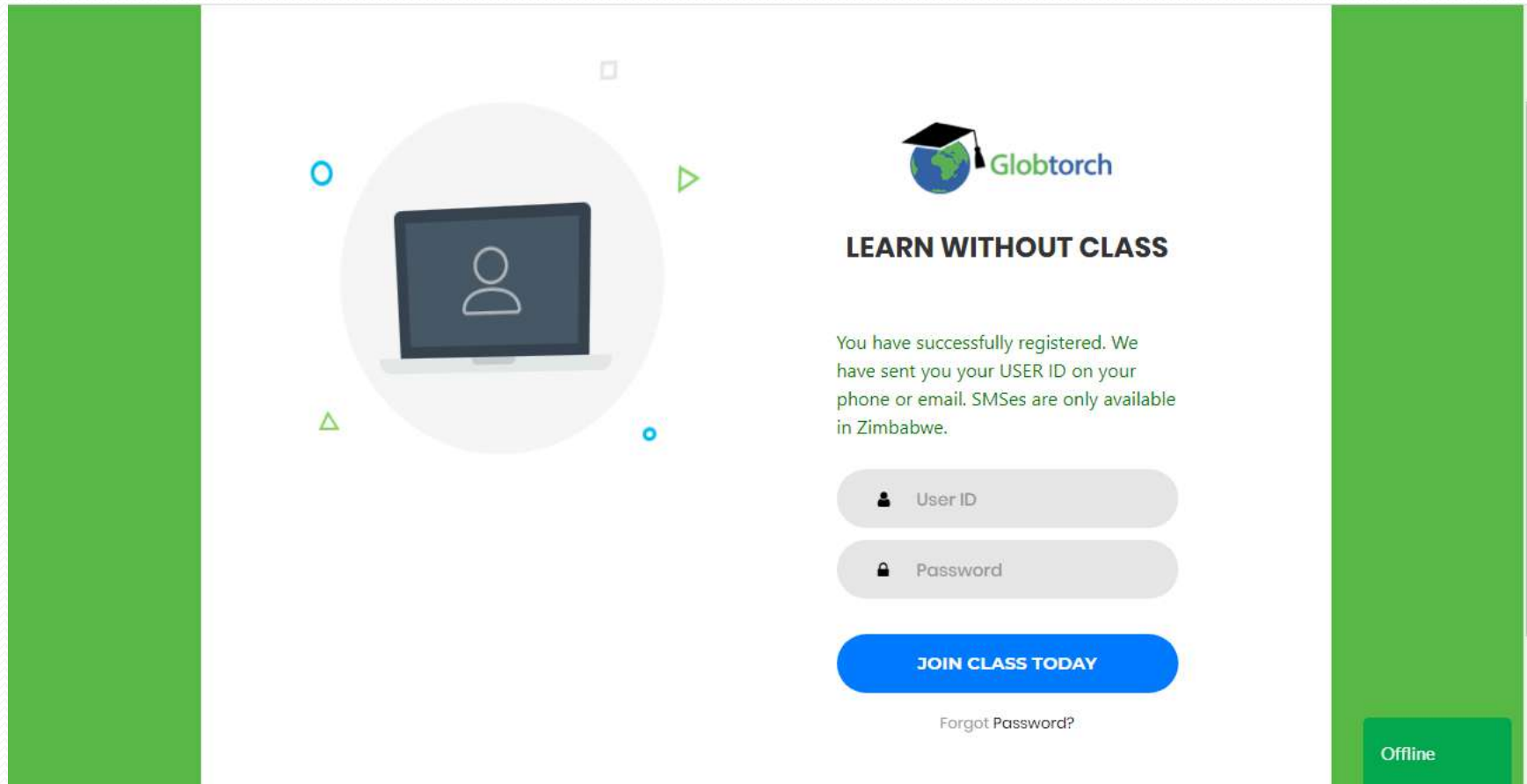
Password

Referral


☐ By creating an account you agree to our [Terms & Privacy](#)

Offline

After signing up you will be prompted with this page
Enter your details and log in





The image shows a registration confirmation page for Globtorch. On the left, there is a large green vertical bar. The main content area is white and features a central illustration of a laptop with a user icon on its screen, surrounded by four small geometric shapes (a square, a triangle, a circle, and a square) in light blue and green. To the right of the illustration, the Globtorch logo (a globe with a graduation cap) is displayed above the text "LEARN WITHOUT CLASS". Below this, a message states: "You have successfully registered. We have sent you your USER ID on your phone or email. SMSes are only available in Zimbabwe." There are two input fields: "User ID" with a person icon and "Password" with a lock icon. A blue button labeled "JOIN CLASS TODAY" is positioned below the input fields. At the bottom center, there is a link for "Forgot Password?". A green vertical bar on the right side contains a green button labeled "Offline".

 **Globtorch**

LEARN WITHOUT CLASS

You have successfully registered. We have sent you your USER ID on your phone or email. SMSes are only available in Zimbabwe.

 User ID

 Password

JOIN CLASS TODAY

[Forgot Password?](#)

Offline

Forgot your password?

NB:DUE TO TECHICAL ISSUES CONTACT ADMIN FOR PASSWORD RESET IF YOU DON'T GET A CODE

When you forget your password go on forgot password



LEARN WITHOUT CLASS

User ID

Password

JOIN CLASS TODAY

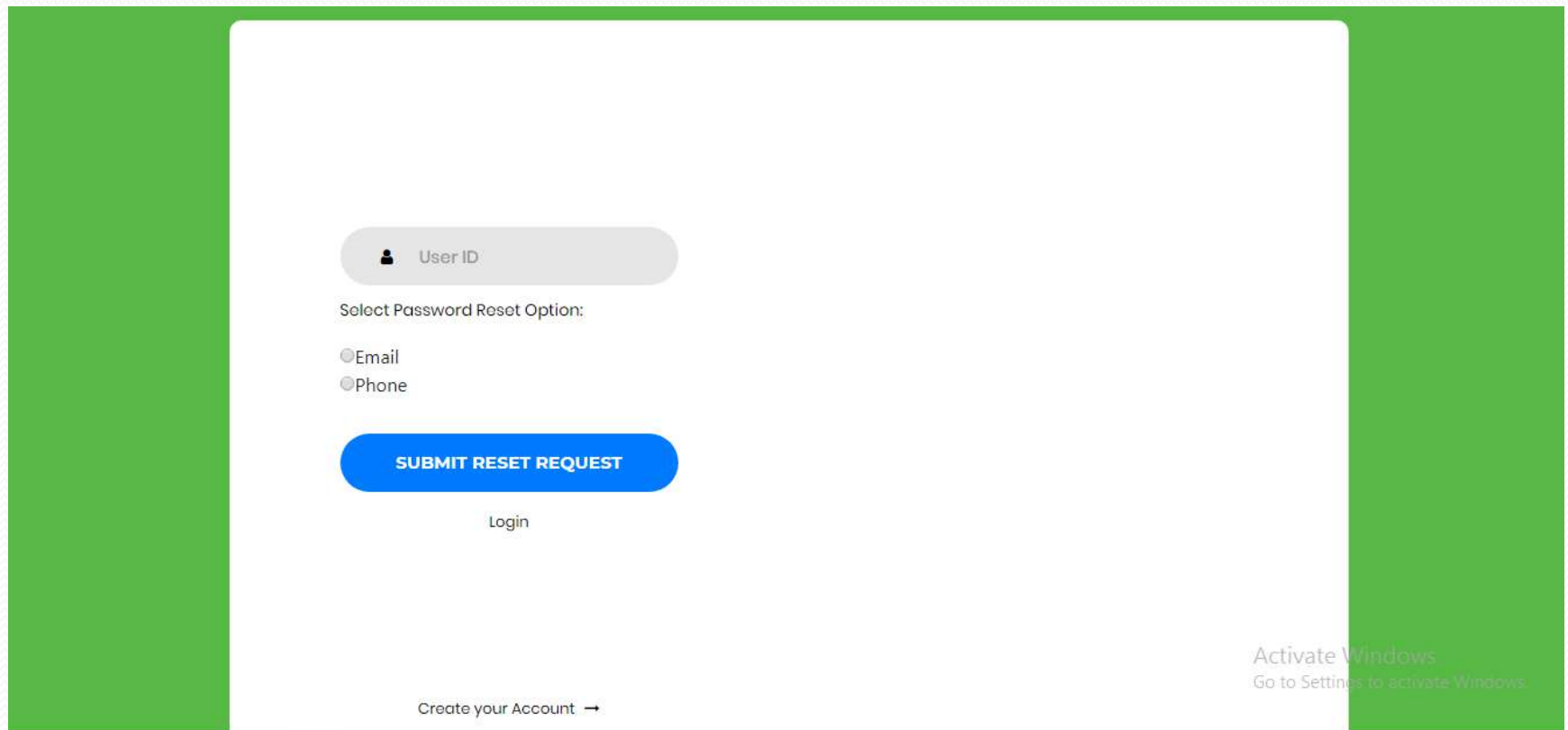
Forgot Password?



Create your Account →

Activate Windows
Go to Settings to activate Windows.
Offline

Enter you User ID and choose either email or phone number



The screenshot shows a web interface for password reset. It features a white central area with green sidebars. At the top, there is a grey input field with a person icon and the text 'User ID'. Below this, the text 'Select Password Reset Option:' is followed by two radio button options: 'Email' and 'Phone'. A prominent blue button with the text 'SUBMIT RESET REQUEST' is positioned below the options. Underneath the button is a link for 'Login'. At the bottom left, there is a link 'Create your Account' with a right-pointing arrow. At the bottom right, there is a watermark for 'Activate Windows' with the instruction 'Go to Settings to activate Windows.'

User ID

Select Password Reset Option:

☐ Email

☐ Phone

SUBMIT RESET REQUEST

[Login](#)


[Create your Account →](#)

Activate Windows
Go to Settings to activate Windows.

Open you email and put the code you receive as your password and submit the request and log in with the new password

Insert your
password reset
code that has been
sent to your
phone/email:

 GS12163



 Confirm Password



SUBMIT RESET REQUEST



Login

Activate Windows
Go to Settings to activate Windows.


After logging in you will enter this page.


“This is the home page of your account”


 Globtorch 


Announcement: Video content coming up soon. Currently under development.  


**NICHODIMUS
ANESU
NDAGURWA**


 Home


 My Courses


 My Teachers


 Assignments


 Discussions

 Report


 Feedback


 Library


 Commission


 External Resources

Successfully logged in

 \$0 Commissions Due

 4135 All Students



 2 Courses Enrolled

 7 Teachers



To Do List
There are currently no notes. Create some notes to remind you of things to be done

Referral Link
<https://www.globtorch.com/register?ref=GS12163>


If you have any courses subscribed you will see the courses under your courses as shown below


 Globtorch 


up soon. Currently under development.


 

**NICHODIMUS
ANESU
NDAGURWA**


 Home


 My Courses


 My Teachers


 Assignments


 Discussions

 Report

 Feedback

 Library


 Commission

 External Resources

Your Courses

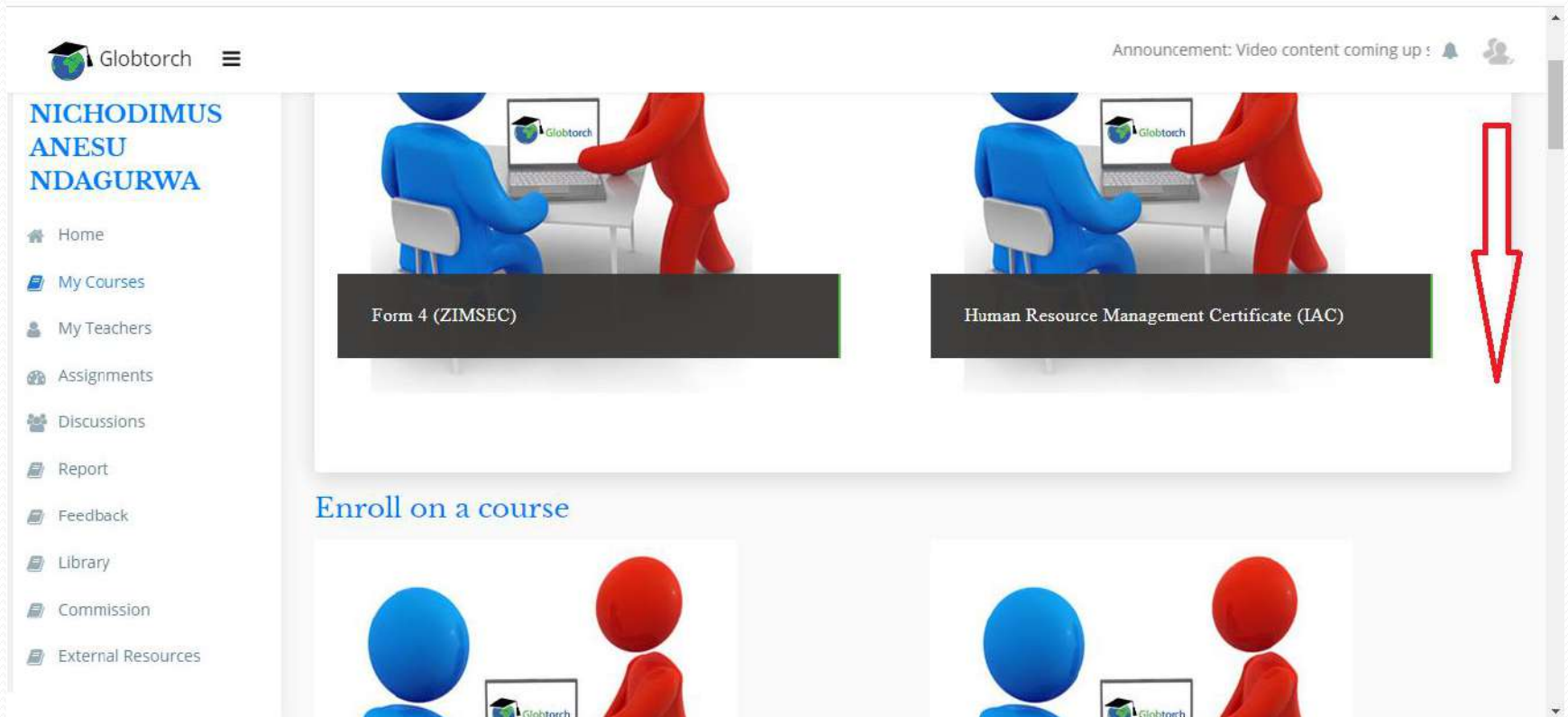


Form 4 (ZIMSEC)



Human Resource Management Certificate (IAC)

Scroll down to see all courses available



The screenshot displays the Globtorch Learning Management System (LMS) interface. At the top, the Globtorch logo is on the left, and an announcement "Announcement: Video content coming up !" with a bell icon is on the right. A sidebar on the left lists navigation options: Home, My Courses, My Teachers, Assignments, Discussions, Report, Feedback, Library, Commission, and External Resources. The main content area features two course cards, each with a blue figure at a laptop and a red figure standing by. The first card is titled "Form 4 (ZIMSEC)" and the second is "Human Resource Management Certificate (IAC)". A large red arrow points downwards on the right side of the course cards. Below these cards is a section titled "Enroll on a course" with two more placeholder images of the blue and red figures.

Globtorch

Announcement: Video content coming up !

**NICHODIMUS
ANESU
NDAGURWA**

Home

My Courses

My Teachers

Assignments

Discussions

Report

Feedback

Library

Commission

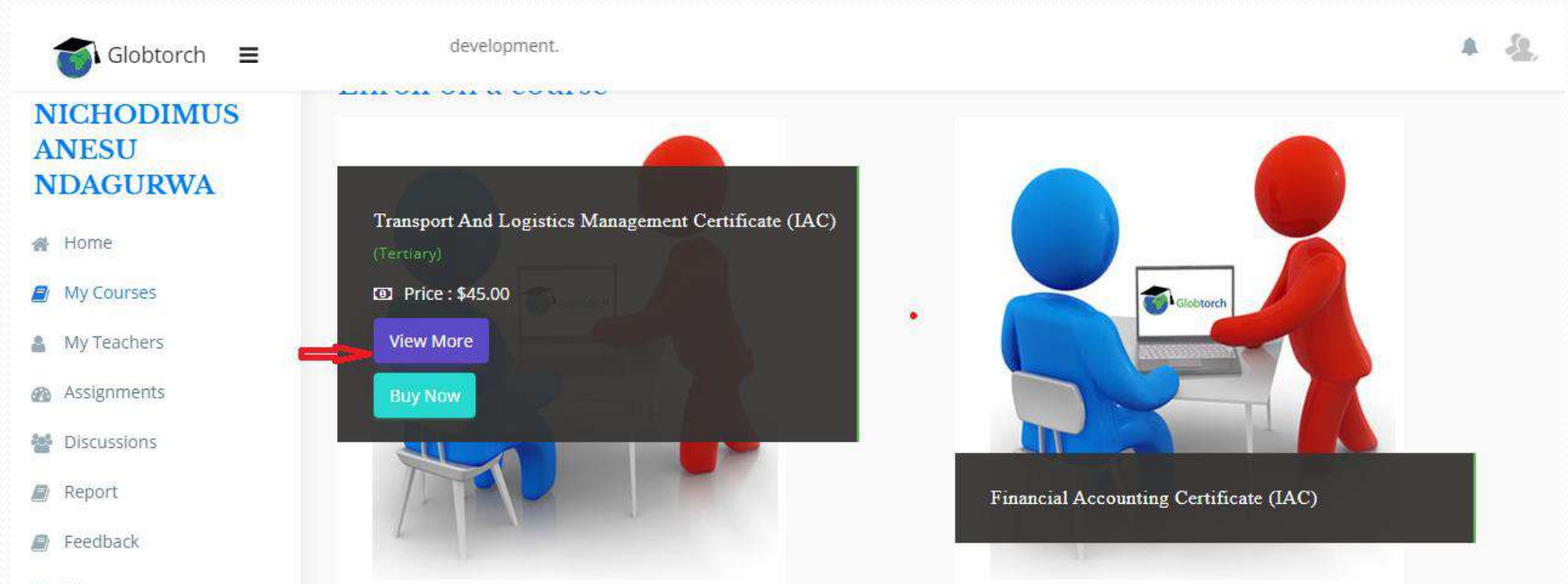
External Resources

Form 4 (ZIMSEC)

Human Resource Management Certificate (IAC)

Enroll on a course

Click on view more to explore the course



The screenshot displays the Globtorch website interface. At the top, the Globtorch logo is on the left, and the text "development." is in the center. On the right, there are notification and user profile icons. A sidebar on the left lists navigation options: Home, My Courses, My Teachers, Assignments, Discussions, Report, and Feedback. The main content area features a course card for "Transport And Logistics Management Certificate (IAC) (Tertiary)" with a price of \$45.00. A red arrow points to the "View More" button on this card. To the right, another course card for "Financial Accounting Certificate (IAC)" is partially visible, featuring an image of two 3D figures (one blue, one red) interacting with a laptop displaying the Globtorch logo.

Globtorch development.



NICHODIMUS ANESU NDAGURWA

- Home
- My Courses
- My Teachers
- Assignments
- Discussions
- Report
- Feedback



Transport And Logistics Management Certificate (IAC)
(Tertiary)
Price : \$45.00
[View More](#)
[Buy Now](#)

Financial Accounting Certificate (IAC)


All subjects under the course will be displayed


 Globtorch 


Announcement: Video content coming up soon. Currently under development.


 


**NICHODIMUS
ANESU
NDAGURWA**


 Home


 My Courses


 My Teachers


 Assignments


 Discussions

 Report

 Feedback


 Library

 Commission


 External Resources

Transport and
Logistics
Management
Certificate


Subjects




Management 1



Communication



Financial
Accounting 1



Principles Of
Logistics And
Transport

Click on view to explore the content on the course

The screenshot displays the Globtorch website interface. At the top left is the Globtorch logo and a hamburger menu icon. The top right shows an announcement bar with the text 'Announcement: Vide' and notification icons. The main header area includes the institution name 'NICHODIMUS ANESU NDAGURWA' and the course title 'Transport and Logistics Management Certificate'. Below the header, a sidebar on the left lists navigation options: Home, My Courses, My Teachers, Assignments, Discussions, Report, Feedback, Library, Commission, and External Resources. The main content area is titled 'Subjects' and features a grid of six course cards. Each card has a background image of two 3D figures (one blue, one red) interacting with a laptop. The cards are labeled: 'Management 1', 'Communication', 'Financial Accounting 1', and 'Principles Of Logistics And Transport'. A red arrow points to a green-bordered 'VIEW' button on the 'Management 1' card. The URL 'https://www.globtorch.com/subject/7' is visible in the bottom left corner.

Globtorch

Announcement: Vide

NICHODIMUS
ANESU
NDAGURWA

Transport and
Logistics
Management
Certificate

Subjects

Home
My Courses
My Teachers
Assignments
Discussions
Report
Feedback
Library
Commission
External Resources

Management 1
VIEW

Communication

Financial
Accounting 1

Principles Of
Logistics And
Transport

<https://www.globtorch.com/subject/7>

Click on the chapter to see all the content

The screenshot displays a web application interface for Globtorch. At the top left is the Globtorch logo and a hamburger menu icon. The top right features an announcement: "Announcement: Video content coming up sc" with notification and user icons. The left sidebar contains the logo for "NICHODIMUS ANESU NDAGURWA" and a list of navigation links: Home, My Courses, My Teachers, Assignments, Discussions, Report, Feedback, Library, Commission, and External Resources. The main content area is titled "Transport and Logistics Management Certificate/Management 1/2" and includes a "Chapters" link. Below this, a section titled "Chapters" lists three items: "1. Schools of Management Thought", "2. The Process Of Management", and "3. The Environment of a Business". Each item has a dropdown arrow icon. A red arrow points to the first item, "1. Schools of Management Thought".

Click on view content

The screenshot displays the Globtorch website interface. At the top left is the Globtorch logo. To its right is a navigation menu icon. Further right is an announcement: "Announcement: Video content coming up soon. Currently under development." On the far right of the top bar are notification and user profile icons. The left sidebar contains the text "NICHODIMUS ANESU NDAGURWA" and a list of navigation links: Home, My Courses, My Teachers, Assignments, Discussions, Report, Feedback, Library, Commission, and External Resources. The main content area has a blue header labeled "Chapters". Below this, the first chapter is "1. Schools of Management Thought", which is expanded to show a sub-section titled "School of Management Thought". A red arrow points to a black button labeled "VIEW CONTENT" within this sub-section. Below the expanded chapter, there are three more chapters listed with right-pointing chevrons: "2. The Process Of Management", "3. The Environment of a Business", and "4. Planning". At the bottom left of the page, the URL "https://www.globtorch.com/topic/63" is visible.

Globtorch

Announcement: Video content coming up soon. Currently under development.

NICHODIMUS
ANESU
NDAGURWA

- Home
- My Courses
- My Teachers
- Assignments
- Discussions
- Report
- Feedback
- Library
- Commission
- External Resources

Chapters

1. Schools of Management Thought

School of Management Thought


VIEW CONTENT



- > 2. The Process Of Management
- > 3. The Environment of a Business
- > 4. Planning

<https://www.globtorch.com/topic/63>

Click on buy now to purchase a course

The screenshot displays the Globtorch website interface. At the top left is the Globtorch logo, and at the top right is an announcement: "Announcement: Video content coming up soon. Curr" followed by notification and user icons. A left sidebar lists navigation items: Home, My Courses, My Teachers, Assignments, Discussions, Report, Feedback, Library, Commission, and External Resources. The main content area is titled "Enroll on a course" and features two course cards. The first card, "Transport And Logistics Management Certificate (IAC) (Tertiary)", shows a price of \$45.00 and includes "View More" and "Buy Now" buttons; a red arrow points to the "Buy Now" button. The second card, "Financial Accounting Certificate (IAC)", is partially visible below. The bottom of the page shows a URL bar with "https://www.globtorch.com/payment/1".

Globtorch 

Announcement: Video content coming up soon. Curr  

NICHODIMUS ANESU NDAGURWA

- Home
- My Courses
- My Teachers
- Assignments
- Discussions
- Report
- Feedback
- Library
- Commission
- External Resources

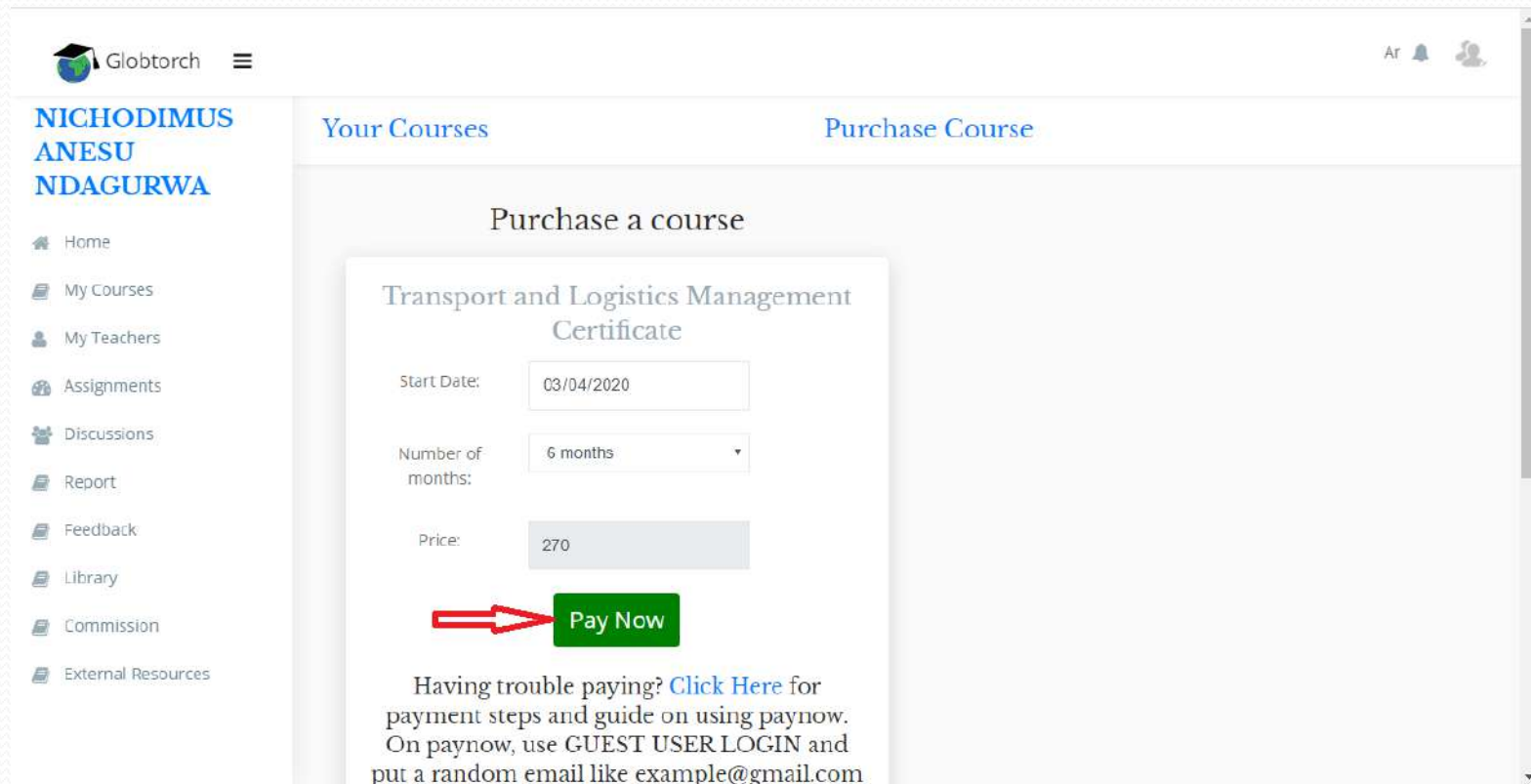
Enroll on a course

Transport And Logistics Management Certificate (IAC)
(Tertiary)
Price : \$45.00
[View More](#)
[Buy Now](#)


Financial Accounting Certificate (IAC)

<https://www.globtorch.com/payment/1>

If using the online platform “paynow platform” click on Paynow



The screenshot shows the Globtorch website interface. On the left is a sidebar with the logo 'NICHODIMUS ANESU NDAGURWA' and a list of navigation links: Home, My Courses, My Teachers, Assignments, Discussions, Report, Feedback, Library, Commission, and External Resources. The main content area is titled 'Purchase a course' and contains a form for the 'Transport and Logistics Management Certificate'. The form includes fields for 'Start Date' (03/04/2020), 'Number of months' (6 months), and 'Price' (270). A green 'Pay Now' button is highlighted with a red arrow. Below the button, there is a text block providing instructions for users having trouble paying, including a link to a guide and a note about using a guest user login with a random email address.

Globtorch 

NICHODIMUS ANESU NDAGURWA

Home
My Courses
My Teachers
Assignments
Discussions
Report
Feedback
Library
Commission
External Resources

Your Courses **Purchase Course**

Purchase a course

Transport and Logistics Management Certificate

Start Date: 03/04/2020

Number of months: 6 months

Price: 270

Pay Now

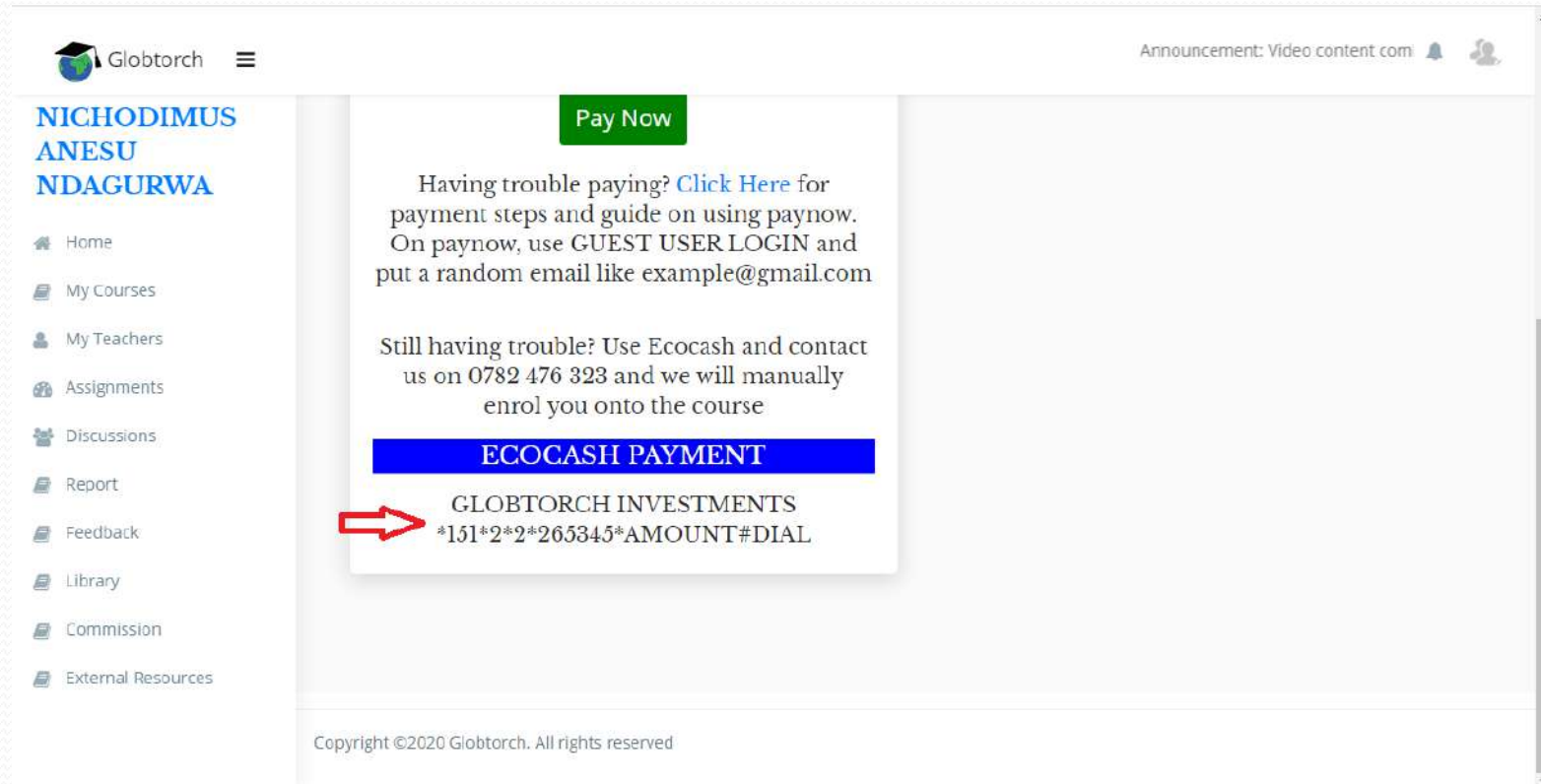
Having trouble paying? [Click Here](#) for payment steps and guide on using paynow. On paynow, use GUEST USER LOGIN and put a random email like example@gmail.com

Enter your username and password if you have an account or login as a guest instead

The screenshot shows the Paynow website's login interface. At the top, a dark blue header contains the 'paynow' logo and navigation links: 'Make Payments', 'Receive Payments', 'Log On', and 'Sign Up'. Below the header, a white section titled 'WELCOME TO PAYNOW' features a yellow message box stating: 'Please login using Guest Payment or Member Login to access this page'. Underneath, there's a 'paynow secure online payments' logo and a row of payment method icons: VISA, MasterCard, P24 SWITCH, ECH-CASH, telecash, and MONEY. To the right, a text block says: 'Paynow is a secure online payments gateway. [Click here](#) for more information about Paynow.'

The main content area is divided into two columns. The left column, titled 'GUEST USER (no registration required)', contains an 'Email Address' input field with a red arrow pointing to it, a 'Log in' button, and a 'Sign Up' button with a link 'Why sign up?'. The right column, titled 'REGISTERED USER LOGIN', contains an 'Email Address' input field with a red arrow pointing to it, a 'Password' input field, a 'Forgot your password?' link, and a 'Log in' button. A vertical line separates the two columns, with a small 'OR' label in the middle. At the bottom right, there is a blue button labeled 'Online'.

You can use the ecocash platform and contact our administration for registration



The screenshot shows the Globtorch website interface. At the top left is the Globtorch logo with a graduation cap icon. To its right is a hamburger menu icon. In the top right corner, there is an announcement bar that reads "Announcement: Video content com" followed by a bell icon and a user profile icon. On the left side, there is a vertical navigation menu with the following items: "Home", "My Courses", "My Teachers", "Assignments", "Discussions", "Report", "Feedback", "Library", "Commission", and "External Resources". The main content area features a modal window with a green "Pay Now" button at the top. Below the button, the text reads: "Having trouble paying? [Click Here](#) for payment steps and guide on using paynow. On paynow, use GUEST USER LOGIN and put a random email like example@gmail.com". Below this, it says: "Still having trouble? Use Ecocash and contact us on 0782 476 323 and we will manually enrol you onto the course". A blue bar with the text "ECOCASH PAYMENT" is followed by the text "GLOBTORCH INVESTMENTS" and a red arrow pointing to the alphanumeric string "*151*2*2*265345*AMOUNT#DIAL". At the bottom of the page, a copyright notice reads "Copyright ©2020 Globtorch. All rights reserved".

Globtorch

Announcement: Video content com

**NICHODIMUS
ANESU
NDAGURWA**

Home

My Courses

My Teachers

Assignments

Discussions

Report

Feedback

Library

Commission

External Resources

Pay Now

Having trouble paying? [Click Here](#) for payment steps and guide on using paynow. On paynow, use GUEST USER LOGIN and put a random email like example@gmail.com

Still having trouble? Use Ecocash and contact us on 0782 476 323 and we will manually enrol you onto the course

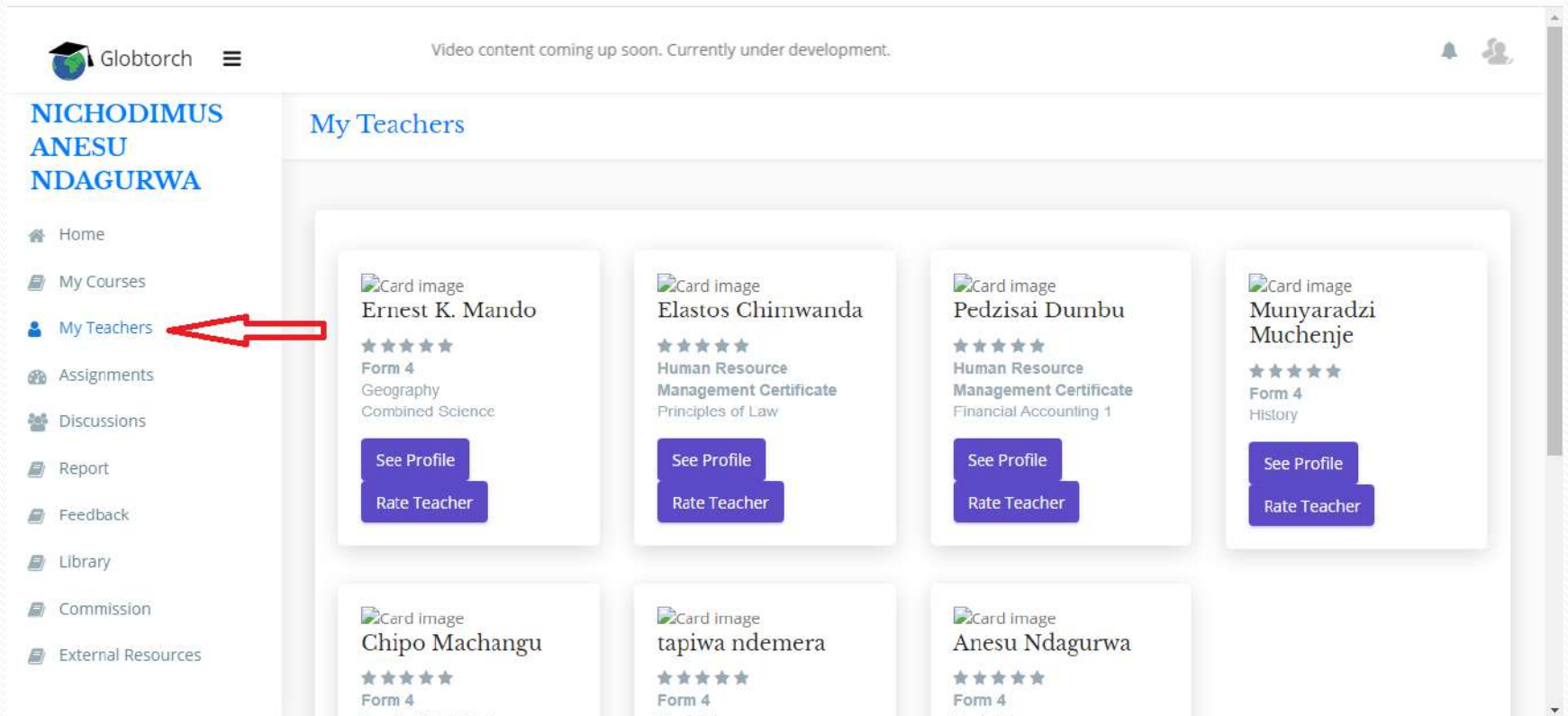
ECOCASH PAYMENT

GLOBTORCH INVESTMENTS

*151*2*2*265345*AMOUNT#DIAL

Copyright ©2020 Globtorch. All rights reserved

Click on my Teachers to view your Tutors



The screenshot displays the Globtorch user interface. At the top, the Globtorch logo is on the left, and a notification bar states "Video content coming up soon. Currently under development." on the right. The left sidebar contains a list of navigation links: Home, My Courses, My Teachers, Assignments, Discussions, Report, Feedback, Library, Commission, and External Resources. The "My Teachers" link is highlighted with a red arrow. The main content area is titled "My Teachers" and displays a grid of teacher profiles. Each profile includes a placeholder for a card image, the teacher's name, a star rating, their subjects, and two buttons: "See Profile" and "Rate Teacher".

Navigation Links:

- Home
- My Courses
- My Teachers**
- Assignments
- Discussions
- Report
- Feedback
- Library
- Commission
- External Resources

My Teachers Section:

Teacher Name	Subjects	Buttons
Ernest K. Mando	Form 4 Geography Combined Science	See Profile Rate Teacher
Elastos Chimwanda	Human Resource Management Certificate Principles of Law	See Profile Rate Teacher
Pedzisai Dumbu	Human Resource Management Certificate Financial Accounting 1	See Profile Rate Teacher
Munyaradzi Muchenje	Form 4 History	See Profile Rate Teacher
Chipo Machangu	Form 4 English & First Studies	See Profile Rate Teacher
tapiwa ndemera	Form 4 English Language	See Profile Rate Teacher
Anesu Ndagurwa	Form 4 English Language	See Profile Rate Teacher

To view assignments click on assignments then view subjects

The screenshot displays the Globtorch website interface. The top header includes the Globtorch logo, a navigation menu icon, the text "ly under development.", and notification/user icons. The left sidebar features the institution name "NICHODIMUS ANESU NDAGURWA" and a menu with the following items: Home, My Courses, My Teachers, Assignments (highlighted with a red arrow), Discussions, Report, Feedback, Library, Commission, and External Resources. The main content area is titled "My Active Courses" and contains two course cards. The first card, "Form 4 (ZIMSEC) (Secondary)", includes a description of ZIMSEC and a "VIEW SUBJECTS" button (highlighted with a red arrow). The second card is for the "Human Resource Management Certificate (IAC)".

https://www.globtorch.com/assignment/view_subjects/14

Click on any subject to view assignments and the due dates

The screenshot displays the Globtorch website interface. At the top, the Globtorch logo is on the left, and an announcement reads: "Announcement: Video content coming up soon. Currently under development." On the right of the header are a bell icon and a user profile icon. A left sidebar contains a navigation menu with the following items: Home, My Courses, My Teachers, Assignments, Discussions, Report, Feedback, Library, Commission, and External Resources. The main content area is titled "Assignments" and features a section called "My Subjects". This section contains three subject cards: "Mathematics (Form 4)", "English Language", and "Combined Science". The "Mathematics (Form 4)" card is highlighted with a dark overlay containing the text: "ZIMSEC was established as the body responsible for the administration of public examinations in primary and secondary education in Zimbabwe." Below this text is a "VIEW" button, which is highlighted with a red box and a red arrow. A tooltip next to the button says "View Assignments". The "English Language" and "Combined Science" cards also have dark overlays with their respective titles. The background of the "My Subjects" section features 3D rendered figures of students sitting at desks with laptops.

NICHODIMUS ANESU NDAGURWA

Home
My Courses
My Teachers
Assignments
Discussions
Report
Feedback
Library
Commission
External Resources

Announcement: Video content coming up soon. Currently under development.

Assignments

My Subjects


Mathematics (Form 4)
ZIMSEC was established as the body responsible for the administration of public examinations in primary and secondary education in Zimbabwe.
VIEW View Assignments

English Language

Combined Science

<https://www.globtorch.com/assignment/viewassign/74>

Click on download/view to access the assignment

 Globtorch

Announcement: Video content coming up soon. Cu

**NICHODIMUS
ANESU
NDAGURWA**

[Home](#)
[My Courses](#)
[My Teachers](#)
[Assignments](#)
[Discussions](#)
[Report](#)
[Feedback](#)
[Library](#)
[Commission](#)
[External Resources](#)

Assignments

Mathematics

All Assignments

Copy CSV Excel PDF Print

Search:

Name	Date/Time	Due Date	Questions	Answer	Mark %	Marked Answer	Action
ASSIGNMENT 2 FORM 4 ALGEBRAIC FRACTIONS	2019-11-19 11:38:33	2019-11-26	Download/View	Did not submit	Pending	Pending	Assignment Overdue
Assignment 3	2019-12-13 10:41:36	2019-12-21	Download/View	Did not submit	Pending	Pending	Assignment Overdue
Gradients and Equations of a straight line	2019-11-06 06:51:12	2019-11-10	Download/View	Did not submit	Pending	Pending	Assignment Overdue

Showing 1 to 3 of 3 entries

If you have any new assignments or notifications they will appear on the icon pointed

The screenshot displays the Globtorch website interface. On the left is a sidebar with the logo and navigation links: Home, My Courses, My Teachers, Assignments, Discussions, Report, Feedback, Library, Commission, and External Resources. The main content area is titled 'Assignments' and features a 'My Subjects' section with three subject cards: Mathematics, English Language (Form 4), and Combined Science. The English Language card includes a brief description of ZIMSEC and a 'VIEW' button. A notification dropdown menu is open in the top right corner, showing a bell icon with a red arrow pointing to it, the text 'Announcement: Video content', and a 'Notifications' section stating 'There are currently no notifications'. A 'Check all notifications >' link is at the bottom of the dropdown.

Globtorch

NICHODIMUS
ANESU
NDAGURWA

Home
My Courses
My Teachers
Assignments
Discussions
Report
Feedback
Library
Commission
External Resources

Assignments

My Subjects

Mathematics

English Language
(Form 4)

ZIMSEC was established as the body responsible for the administration of public examinations in primary and secondary education in Zimbabwe.

VIEW

Announcement: Video content

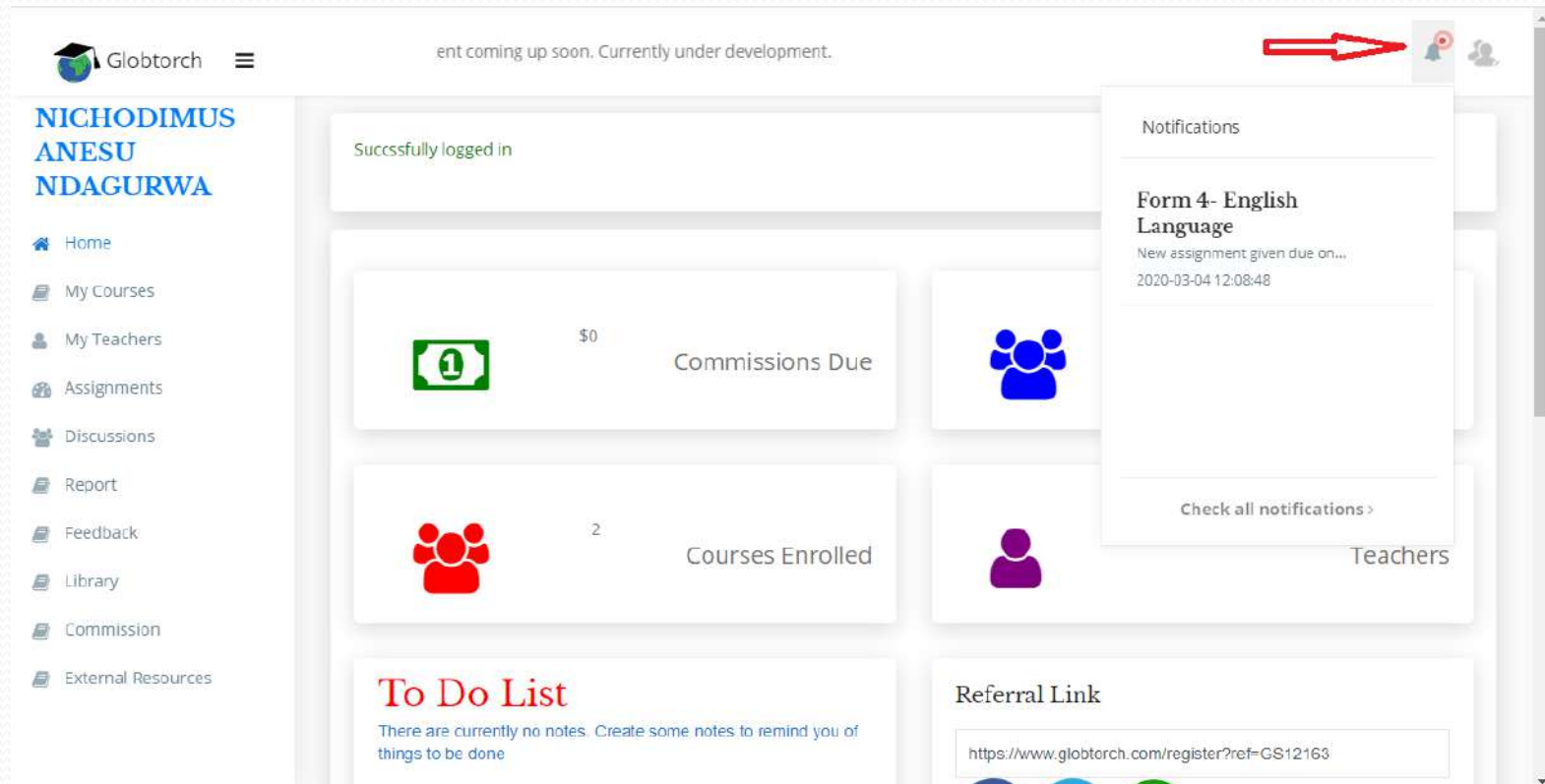
Notifications

There are currently no notifications

Check all notifications >

Combined Science

If you click on it you will see the notifications



The screenshot displays the Globtorch user interface. At the top, the Globtorch logo is on the left, and a status message "ent coming up soon. Currently under development." is in the center. On the right, there are user profile icons, with a red arrow pointing to the notifications icon. A dropdown menu for notifications is open, showing a notification for "Form 4- English Language" with the text "New assignment given due on..." and the date "2020-03-04 12:08:48". Below the notification is a link "Check all notifications >". The main content area shows a dashboard with several widgets: "Commissions Due" with a green icon and "\$0", "Courses Enrolled" with a red icon and "2", and a "To Do List" section with the text "There are currently no notes. Create some notes to remind you of things to be done". A "Referral Link" section at the bottom right contains the URL "https://www.globtorch.com/register?ref=GS12163".

Globtorch

ent coming up soon. Currently under development.

NICHODIMUS
ANESU
NDAGURWA

Home

My Courses

My Teachers

Assignments

Discussions

Report

Feedback

Library

Commission

External Resources

Successfully logged in

Commissions Due

Courses Enrolled

To Do List

There are currently no notes. Create some notes to remind you of things to be done

Referral Link

<https://www.globtorch.com/register?ref=GS12163>

Notifications

Form 4- English Language



New assignment given due on...



2020-03-04 12:08:48

Check all notifications >


Teachers


Click on the icon to attempt the assignment


 Globtorch 


Announcement: Video content coming up soon. Currently under development.  


**NICHODIMUS
ANESU
NDAGURWA**


 Home


 My Courses


 My Teachers


 Assignments


 Discussions

 Report

 Feedback

 Library

 Commission



 External Resources



Assignments

English Language
All Assignments


Name	Date/Time	Due Date	Questions	Answer	Mark %	Marked Answer	Action
First	2020-03-04 12:08:44	2020-05-05	Download/View	Not yet submitted	Pending	Submit Assignment	
Exam papers	2019-09-30 18:02:59	2019-10-04	Download/View	Did not submit	Pending	Pending	Assignment Overdue
Exam papers	2019-09-30 18:08:26	2019-10-04	Download/View	Did not submit	Pending	Pending	Assignment Overdue
Memorandum	2019-09-30 15:01:39	2019-10-03	Download/View	Did not submit	Pending	Pending	Assignment Overdue


Click on choose file to upload the assignment


 Globtorch 


Announcement: Video content coming up soon. Cur  


**NICHODIMUS
ANESU
NDAGURWA**


 Home


 My Courses


 My Teachers


 Assignments


 Discussions

 Report

 Feedback

 Library

 Commission

 External Resources

Submit/Upload Assignments

Assignment Name


First

ZIP FILE

Choose File

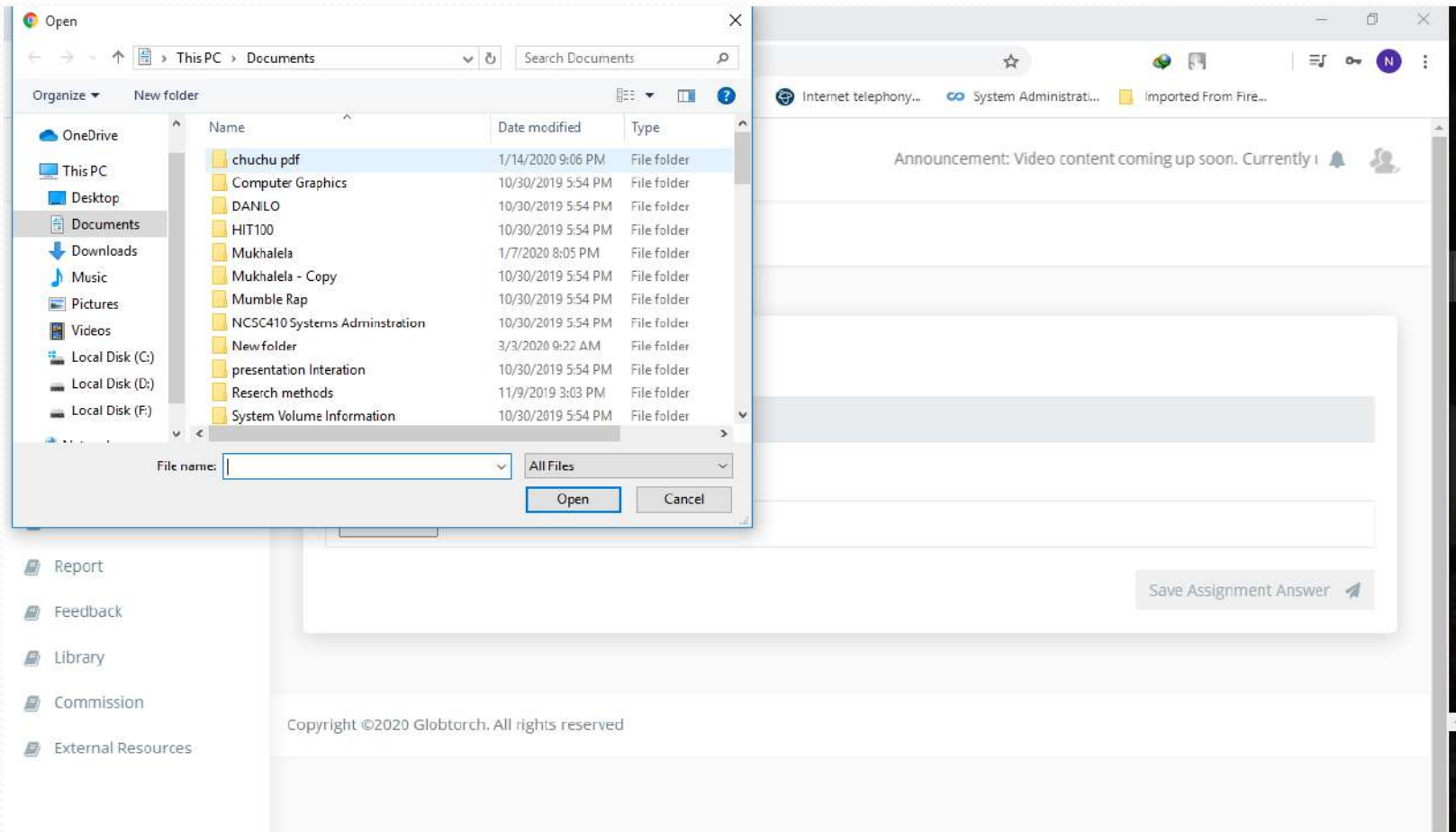
No file chosen

Save Assignment Answer





Copyright ©2020 Globtorch. All rights reserved



Navigate to select the folder with the assignment




Click on reports to see the progress of your courses


 Globtorch 


Announcement: Video content coming up soon. Currently under development.


 


**NICHODIMUS
ANESU
NDAGURWA**



 Home


 My Courses


 My Teachers


 Assignments


 Discussions

 Report 

 Feedback

 Library

 Commission

 External Resources

Form 4 - Progress report

Mathematics	
Chapter	Percentage (%)
Consumer Arithmetic	-
Functional Graphs	-
Graphs	-
Variation	-
Algebra	-
Equations	-

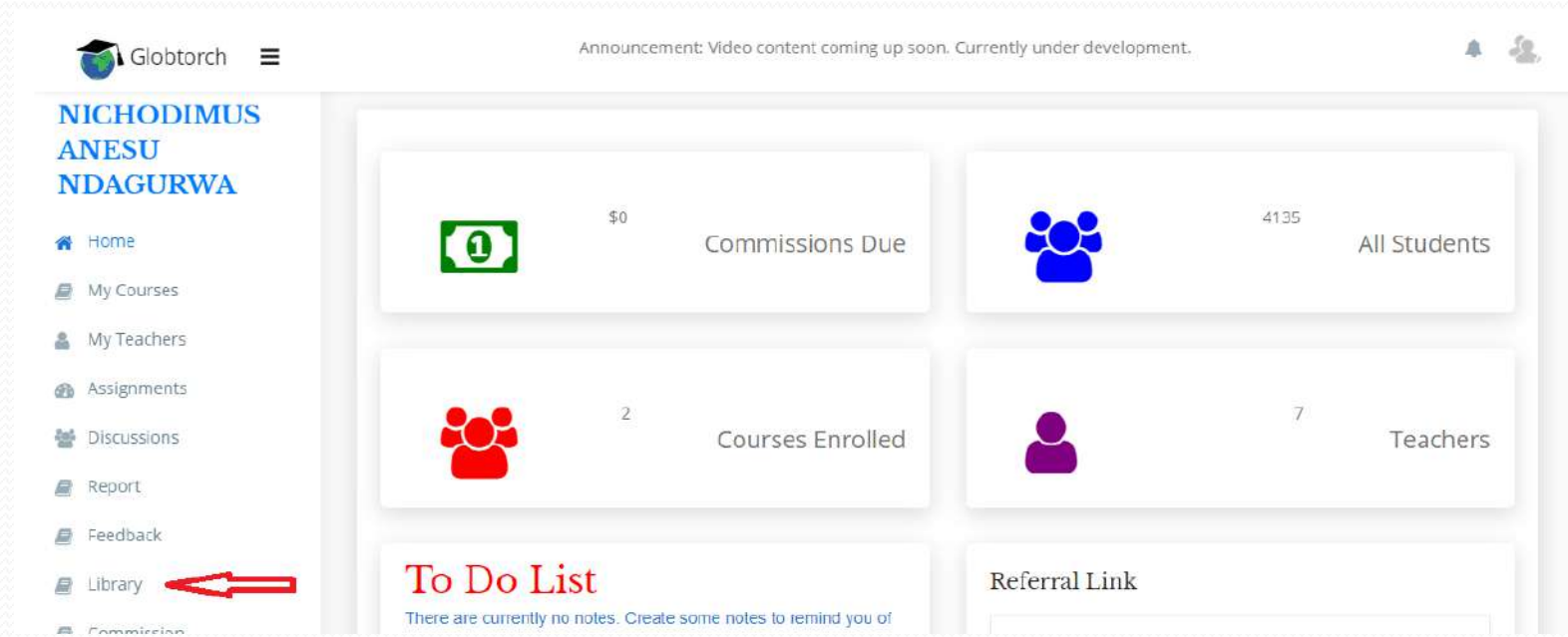
English Language	
Chapter	Percentage (%)
Comprehension and Summary	-
Compositions	-
Communication	-
Conjunctions	-
Clauses	-
Language	-
Model Verbs	-

Combined Science	
Chapter	Percentage (%)
Ecosystems	-
Separation	-
Respiratory Systems	-
Transport Systems	-
Reproductive System	-
Nutrition	-

Family & Rel Studies	
Chapter	Percentage (%)
Religions	-
Contemporary Issues	-
Judaism	-
Christianity	-
Islam	-
Religion and Education	-

Click on Library to visit our library or go to

<https://library.globtorch.com/>



The screenshot shows the Globtorch dashboard. At the top, there is a navigation bar with the Globtorch logo, a menu icon, an announcement about video content, and notification icons. Below the navigation bar is a sidebar with the text "NICHODIMUS ANESU NDAGURWA" and a list of menu items: Home, My Courses, My Teachers, Assignments, Discussions, Report, Feedback, Library, and Commission. A red arrow points to the "Library" item. The main content area displays four summary cards: "Commissions Due" with a green icon and "\$0", "All Students" with a blue icon and "4135", "Courses Enrolled" with a red icon and "2", and "Teachers" with a purple icon and "7". Below these cards are two sections: "To Do List" with a red title and a message about no current notes, and "Referral Link" with an input field.

Globtorch

Announcement: Video content coming up soon. Currently under development.

NICHODIMUS
ANESU
NDAGURWA

- Home
- My Courses
- My Teachers
- Assignments
- Discussions
- Report
- Feedback
- Library
- Commission

Commissions Due \$0

All Students 4135

Courses Enrolled 2

Teachers 7

To Do List
There are currently no notes. Create some notes to remind you of

Referral Link

This is the library home page

