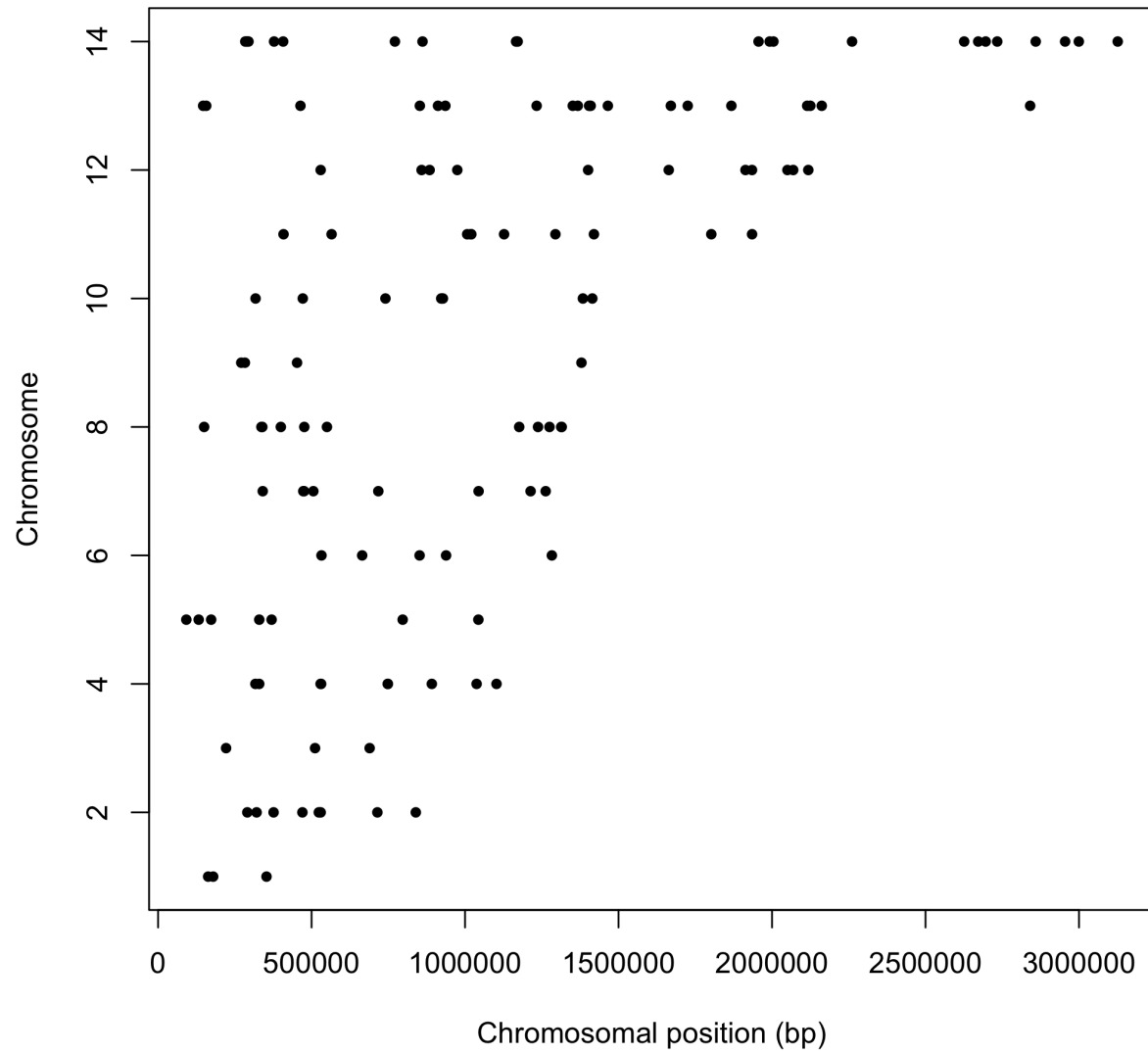
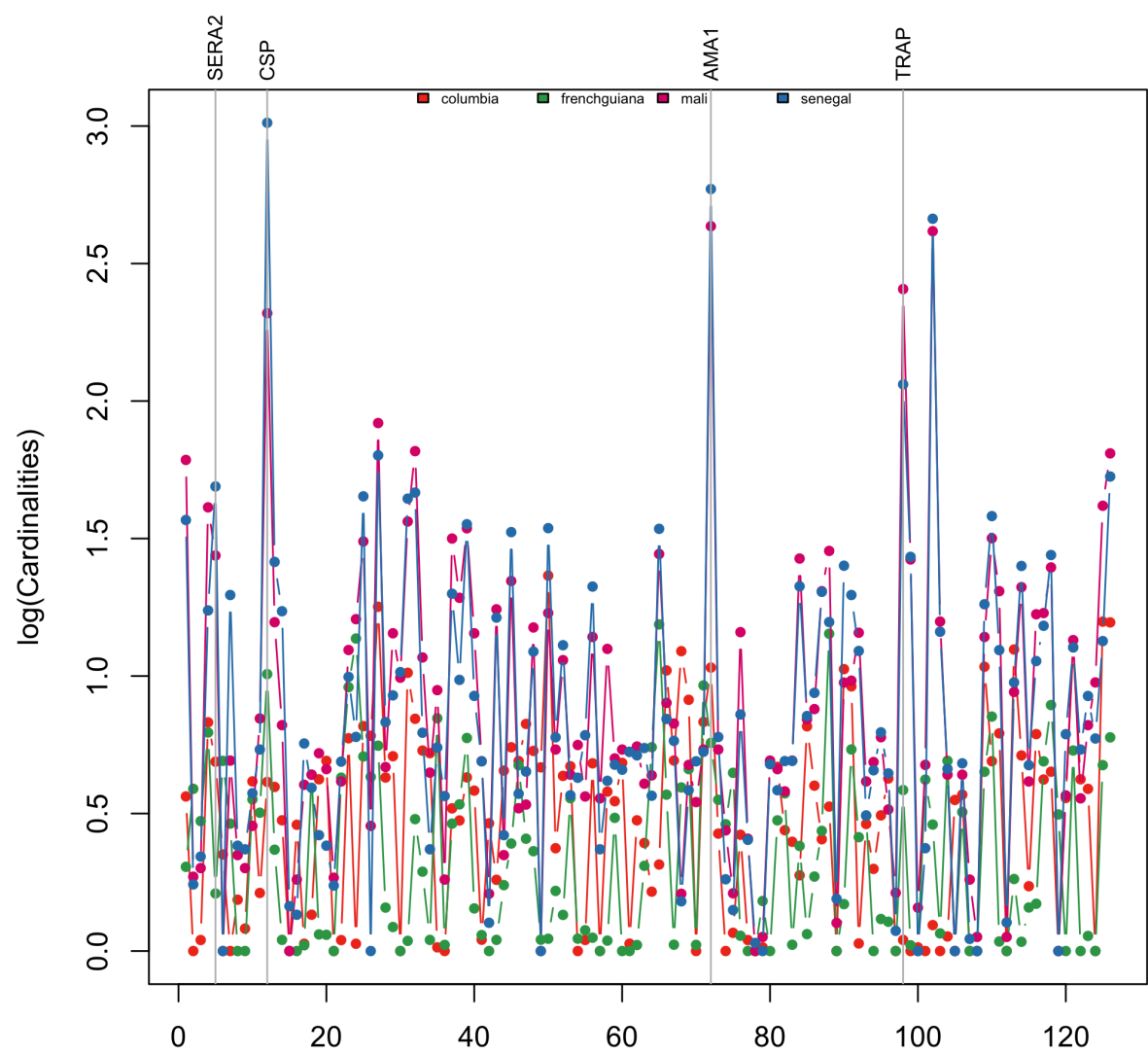
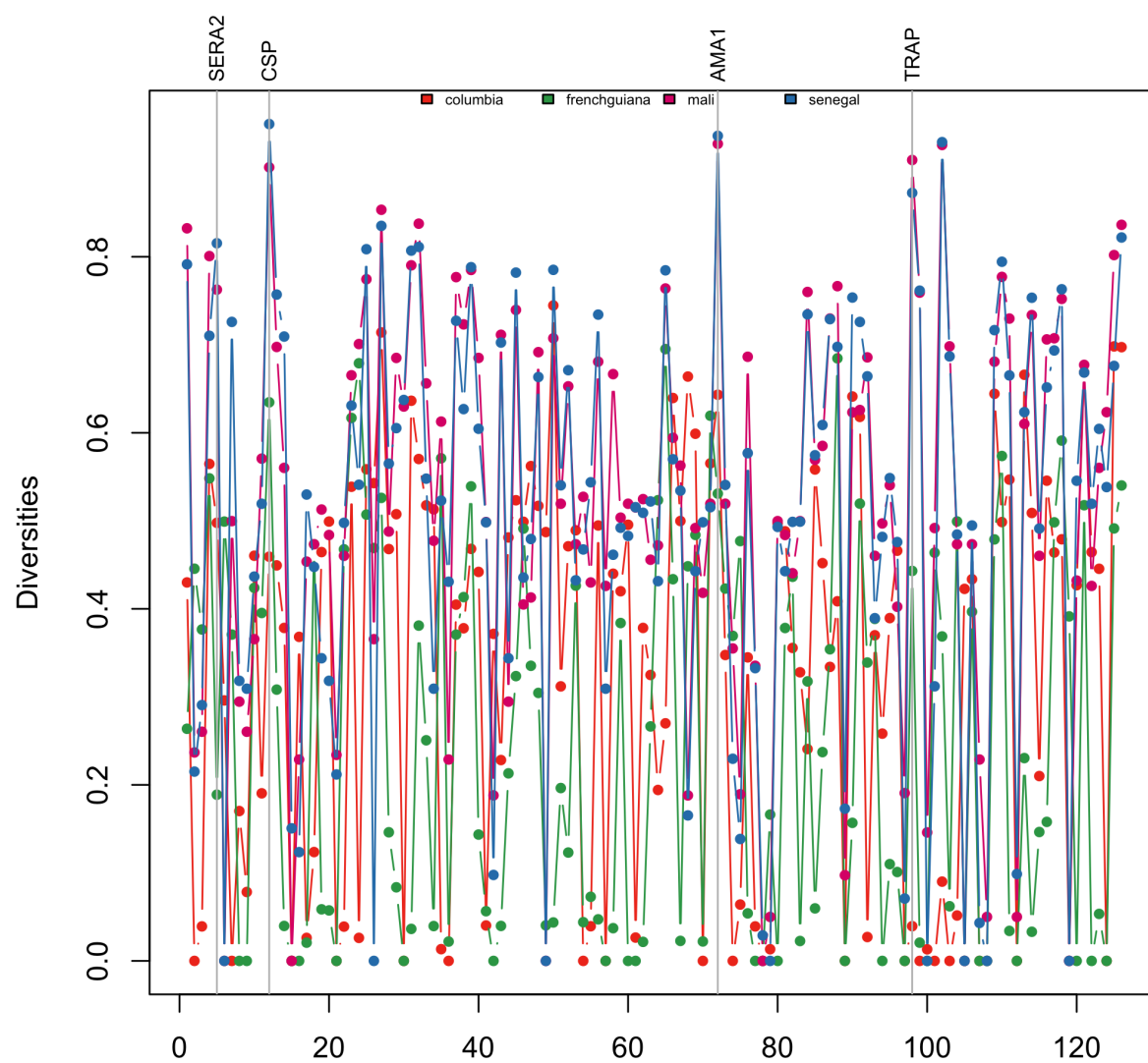
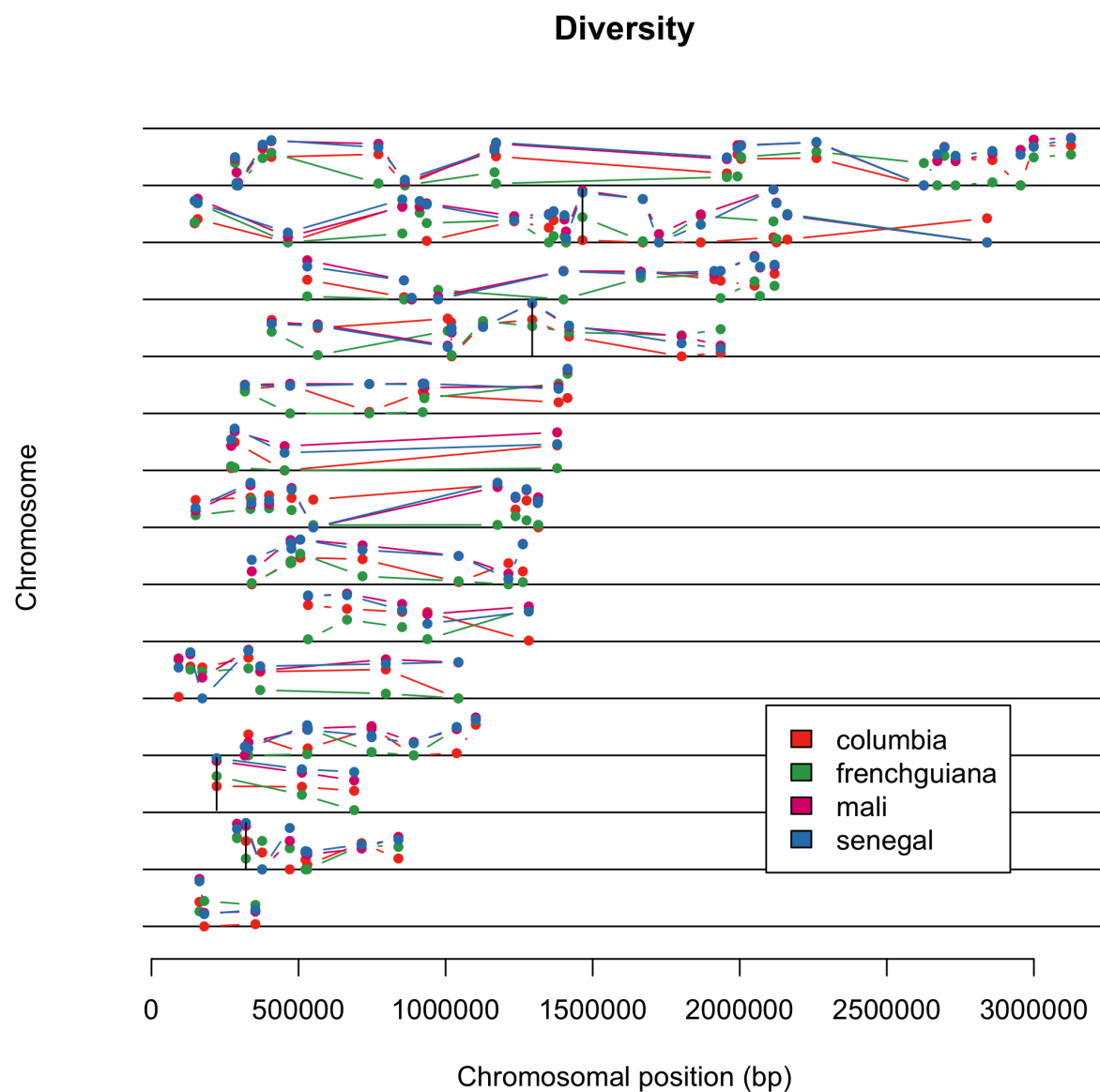


## CTSA (unordered) are labelled: zSERA2 zCSP zAMA1 zTRAP









## Cardinalities exc. CTSA:

	columbia	frenchguiana	mali	senegal
Min.	1.000000	1.000000	1.000000	1.000000
1st Qu.	1.040847	1.025993	1.707096	1.552466
Median	1.658977	1.257575	2.071784	2.086345
Mean	1.689397	1.457282	2.586055	2.530902
3rd Qu.	1.996467	1.772184	3.186969	3.075255
Max.	3.916691	3.279790	13.702710	14.337989

## Cardinalities inc. CTSA:

	columbia	frenchguiana	mali	senegal
Min.	1.000000	1.000000	1.000000	1.000000
1st Qu.	1.041014	1.034482	1.724549	1.667473
Median	1.685487	1.285099	2.080711	2.111528
Mean	1.696753	1.473696	2.816963	2.843923
3rd Qu.	1.996467	1.801669	3.311830	3.296494
Max.	3.916691	3.279790	13.954137	20.325287

**## Diversities exc. CTSA:**

	columbia	frenchguiana	mali	senegal
Min.	0.0000000	0.0000000	0.0000000	0.0000000
1st Qu.	0.0392444	0.0253136	0.4142009	0.3552388
Median	0.3971216	0.2047308	0.5173151	0.5206892
Mean	0.3268068	0.2410120	0.5075507	0.4947930
3rd Qu.	0.4991151	0.4357220	0.6862219	0.6748099
Max.	0.7446824	0.6951025	0.9270217	0.9302552

**## Diversities inc. CTSA:**

	columbia	frenchguiana	mali	senegal
Min.	0.0000000	0.0000000	0.0000000	0.0000000
1st Qu.	0.0393976	0.0333324	0.4201181	0.3997353
Median	0.4066936	0.2217531	0.5193950	0.5263840
Mean	0.3294454	0.2476264	0.5192362	0.5074676
3rd Qu.	0.4991151	0.4449570	0.6980519	0.6966370
Max.	0.7446824	0.6951025	0.9283367	0.9508002