

# **MANUAL PENGGUNA (Admin) SISTEM PENGURUSAN BILIK ASRAMA**

Oleh  
AINA ATIKAH BINTI MOHD AZHAR  
23221084  
TPP

# ISI KANDUNGAN

- 01 Tujuan projek
- 02 Kelebihan projek
- 03 Langkah-langkah Manual Pengguna
- 04 Push repository projek

## TUJUAN PROJEK DIBANGUN

- Untuk mengurus pendaftaran pelajar asrama.
- Untuk mengetahui jumlah pelajar yang berada di asrama.
- Untuk mengetahui jumlah bilik yang digunakan.
- Untuk mengetahui jumlah kursus yang ada.

# KELEBIHAN

- Memudahkan pengurus Sistem Pengurusan Bilik Asrama
- Dapat menyemak bilangan pelajar, bilik dan kursus.
- Manage bilangan pelajar, bilik dan kursus.

# Langkah-langkah manual pengguna

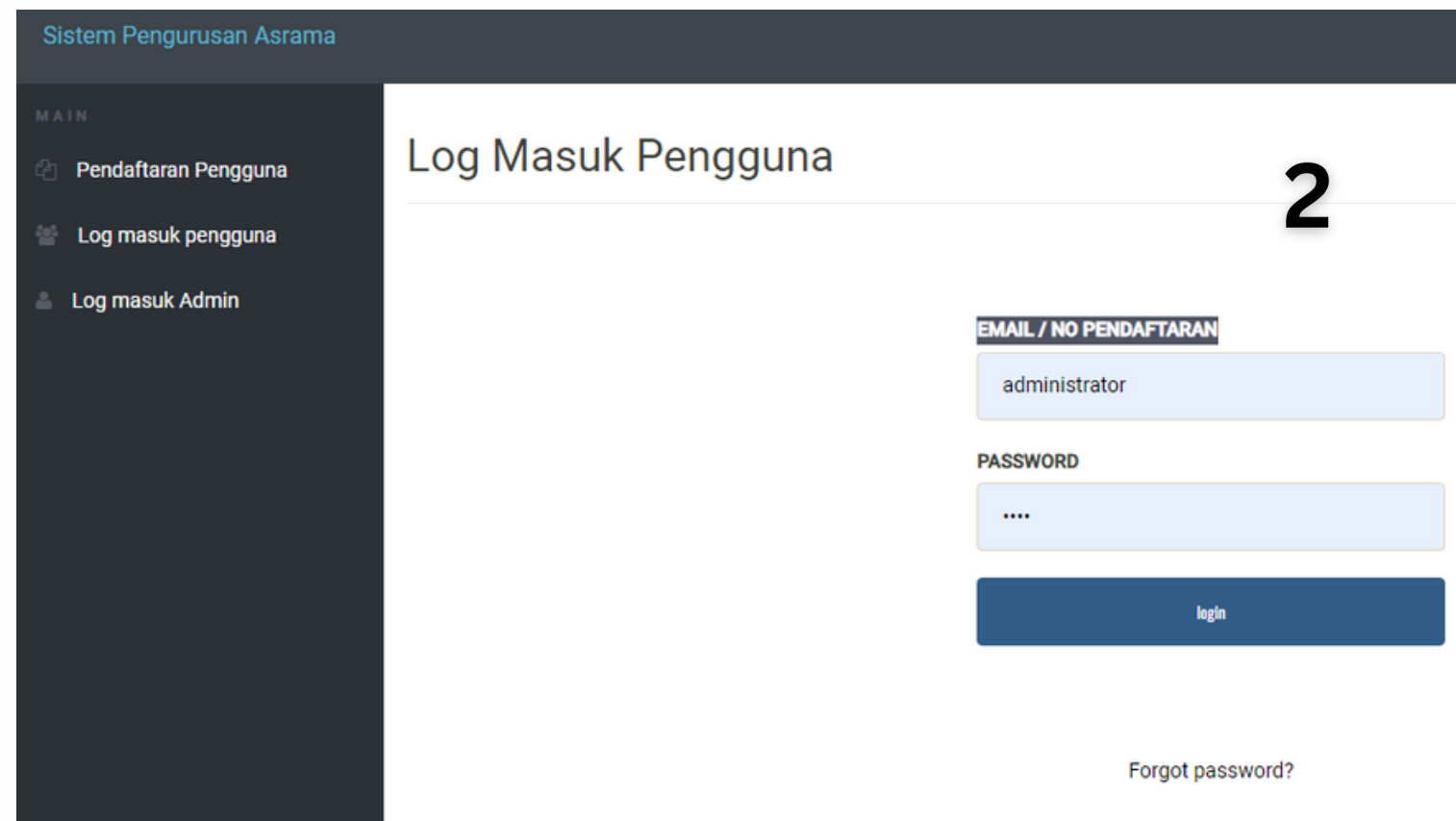
## LOGIN

### 1. Skrin Log Masuk Pengguna

1

`localhost/asrama/index.php`

### 2. Halaman utama dipaparkan




The screenshot shows the 'Sistem Pengurusan Asrama' login interface. On the left is a dark sidebar with a 'MAIN' menu containing 'Pendaftaran Pengguna', 'Log masuk pengguna', and 'Log masuk Admin'. The main content area is titled 'Log Masuk Pengguna' and features a login form. The form has two input fields: 'EMAIL / NO PENDAFTARAN' with the value 'administrator' and 'PASSWORD' with masked characters '....'. Below these is a blue 'login' button. At the bottom of the form is a link for 'Forgot password?'.

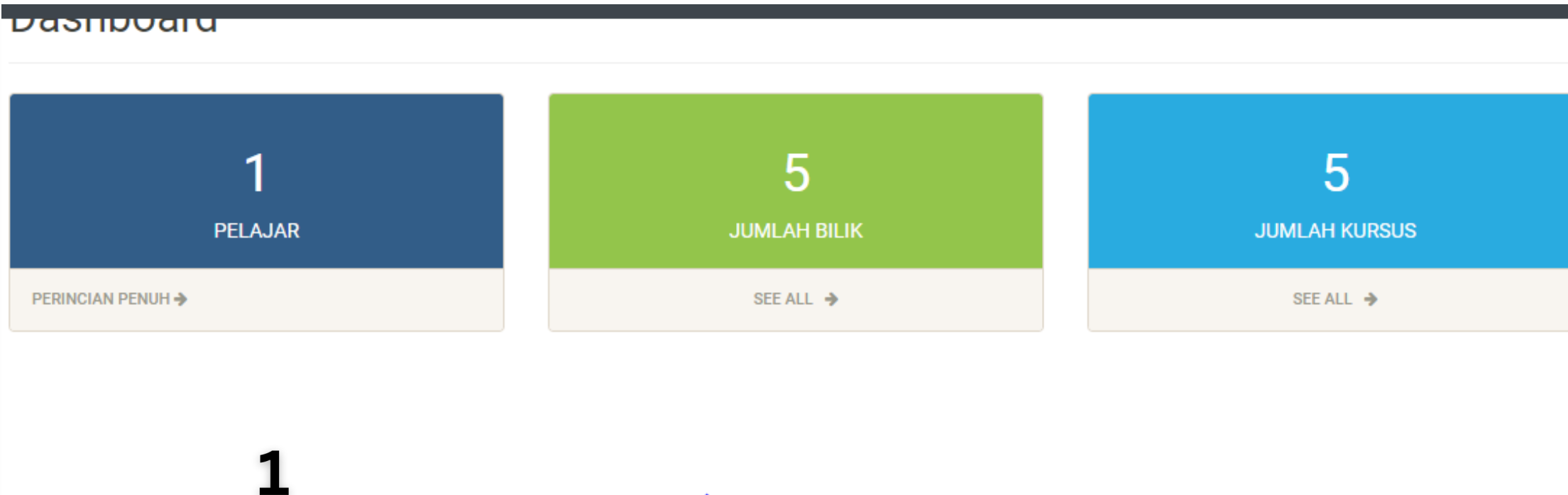
## ARAHAN PENGGUNA

1. Buka pelayar web dan  
taipkan url  
<http://localhost/asrama/>  
Skrin utama Asrama akan  
dipaparkan.

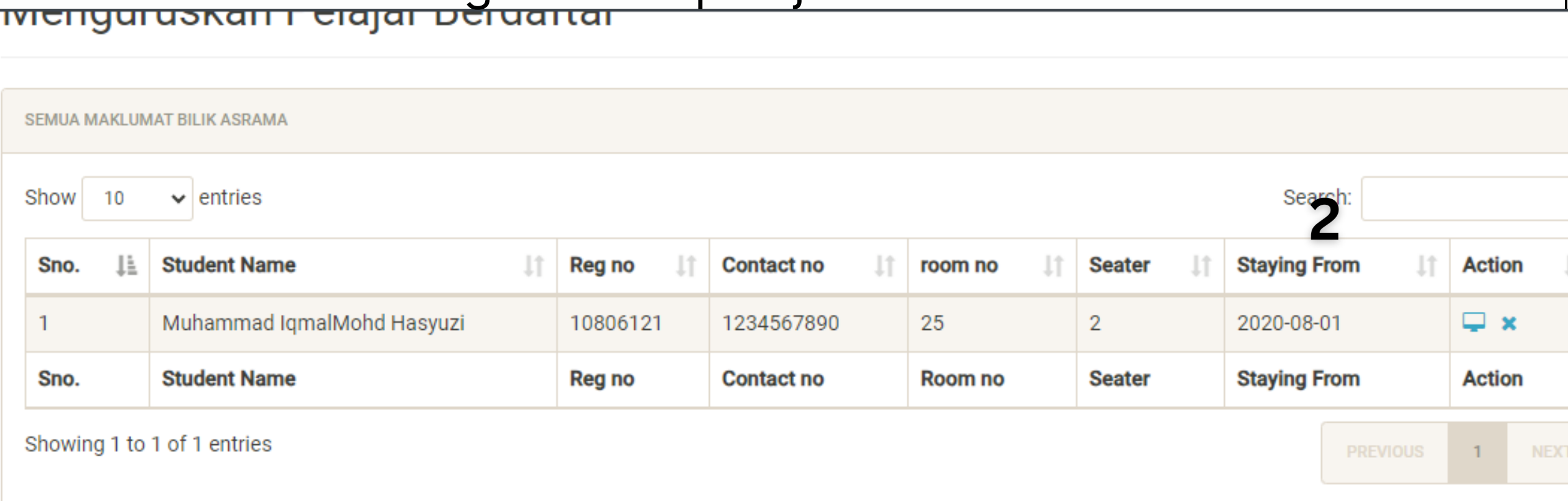
2. Tekan butang

 `Log masuk Admin`

2. Skrin Dashboard



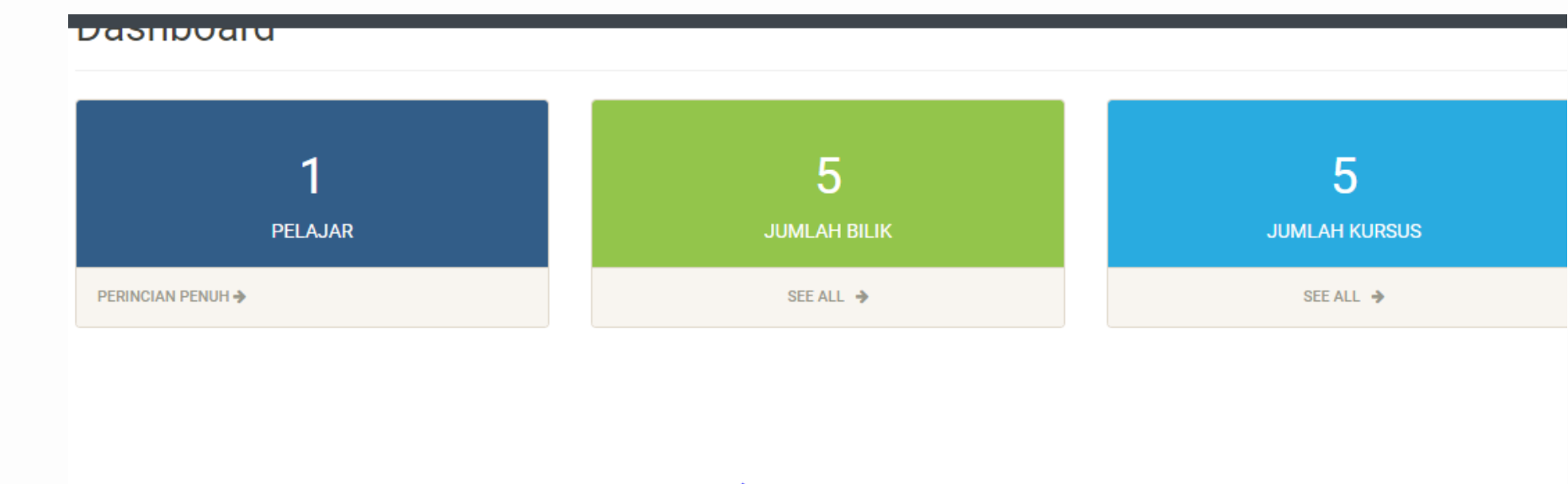
3. Skrin Menguruskan pelajar



ARAHAN PENGGUNA

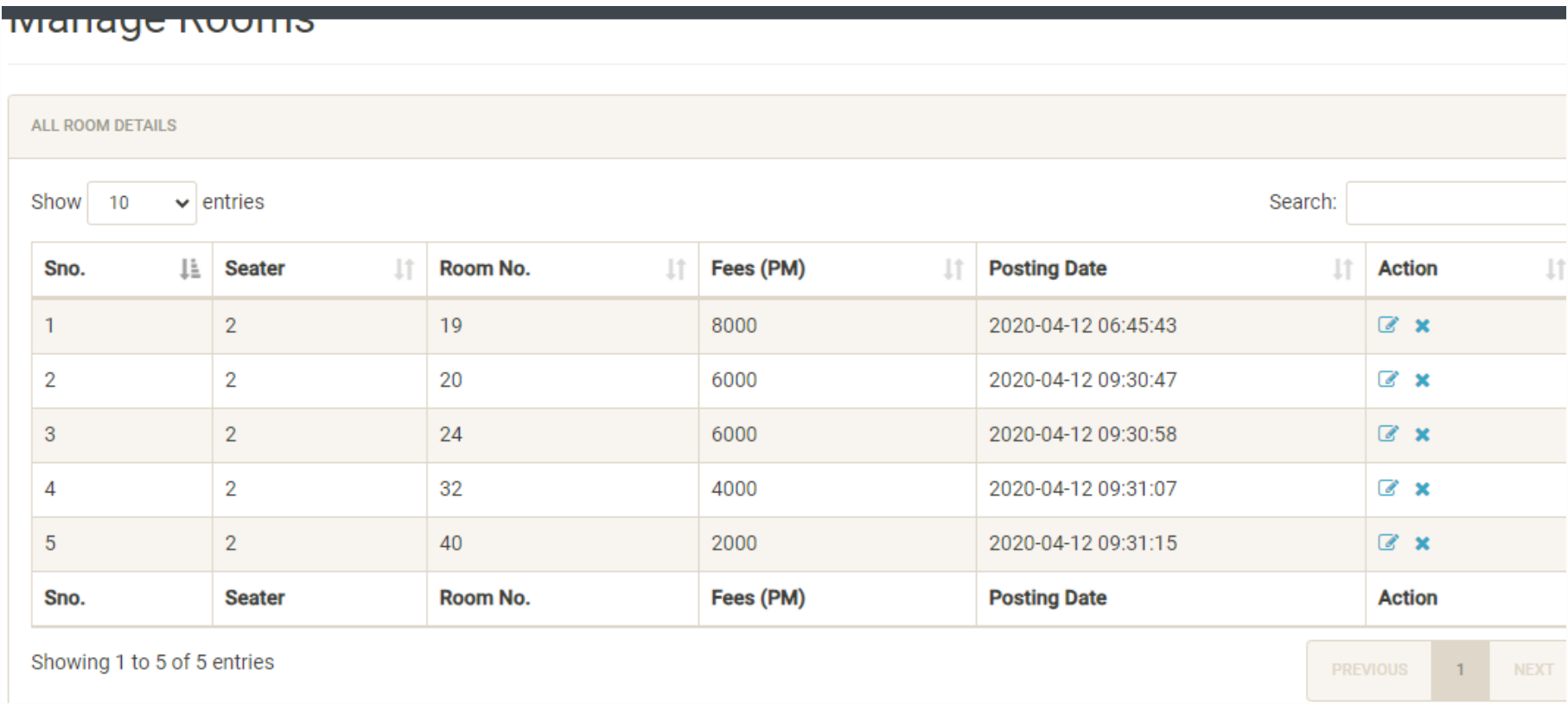
- 1. Tekan perician penuh
- 2. Skrin Menguruska pelajar dipaparkan

4. Skrin Dashboard



1

5. Manage rooms

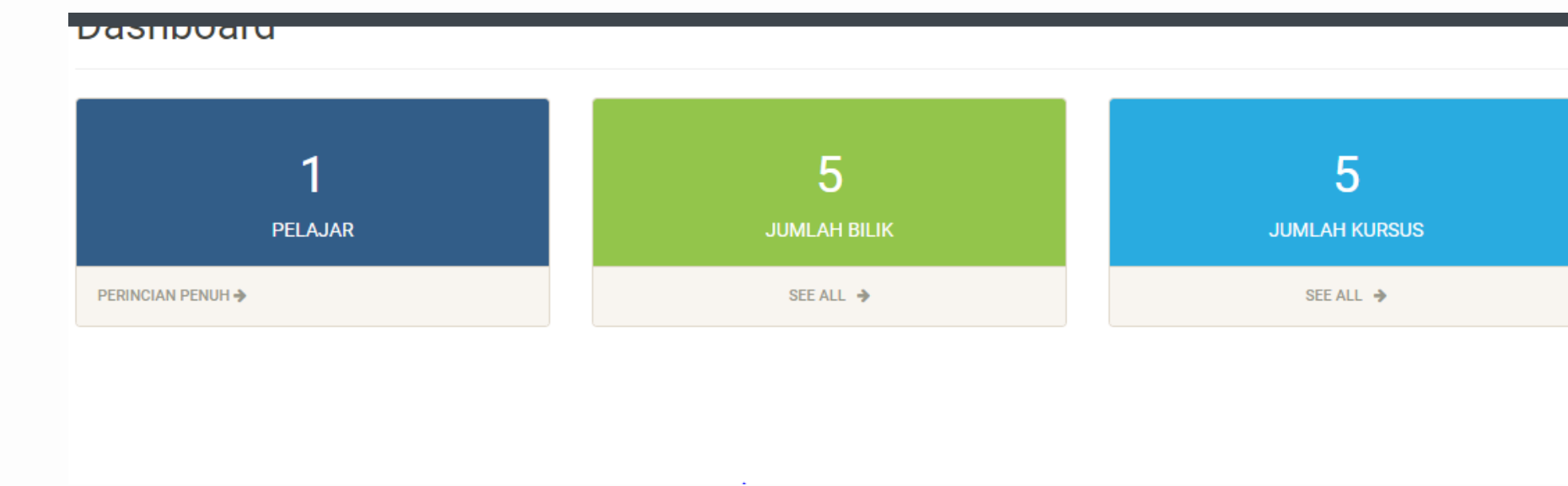


2

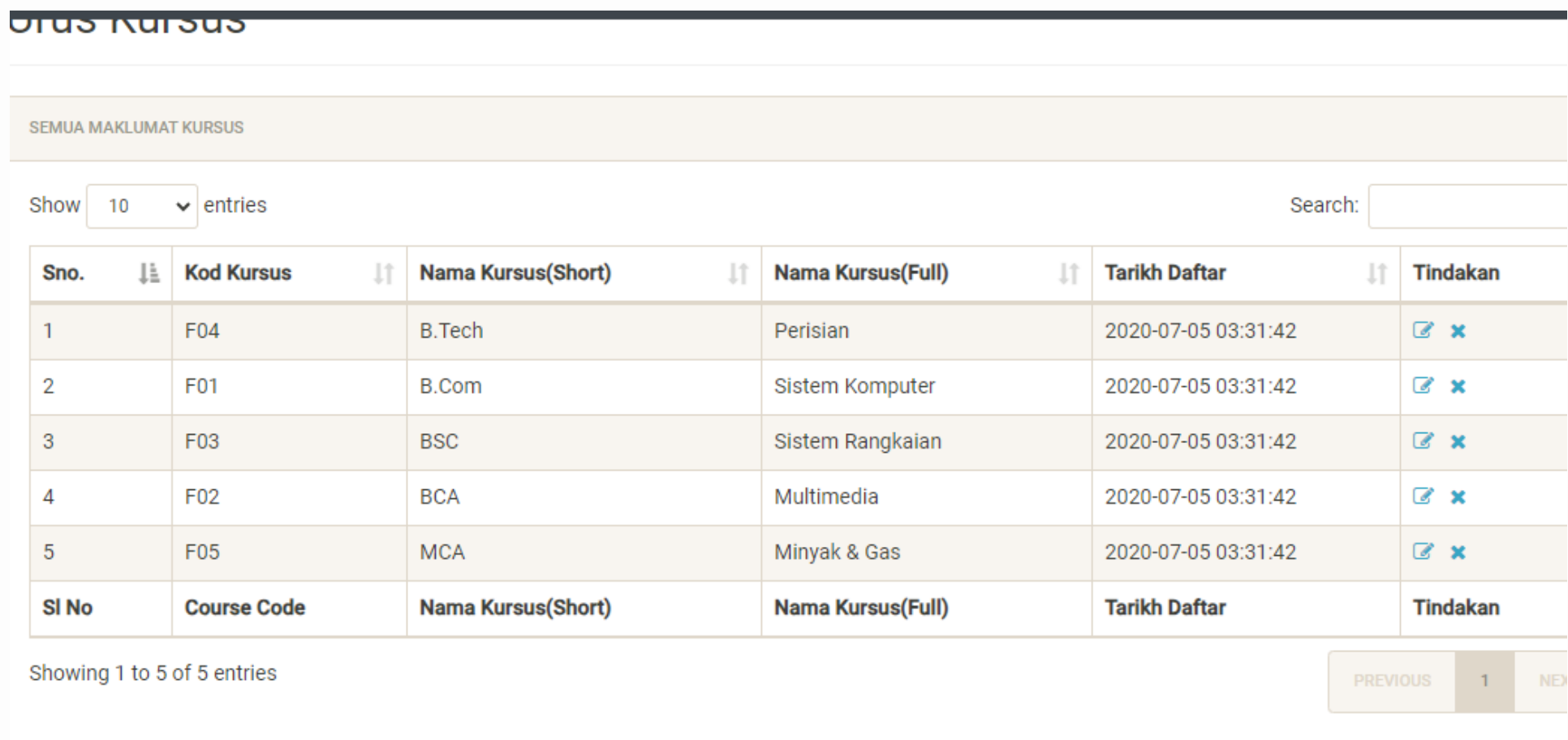
ARAHAN  
PENGGUNA

- 1. Tekan See all
- 2. Paparan manage rooms dipaparkan

6. Skrin Dashboard



7. URUS KURSUS



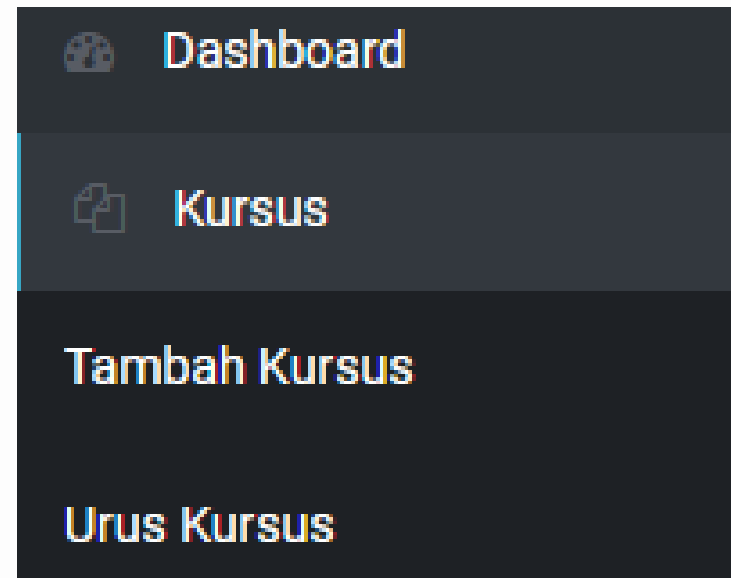
ARAHAN  
PENGGUNA

- 1. Tekan See all
- 2. Paparan Urus Kursus dipaparkan



# KURSUS

## 8. Navigation



1

## ARAHAN PENGGUNA

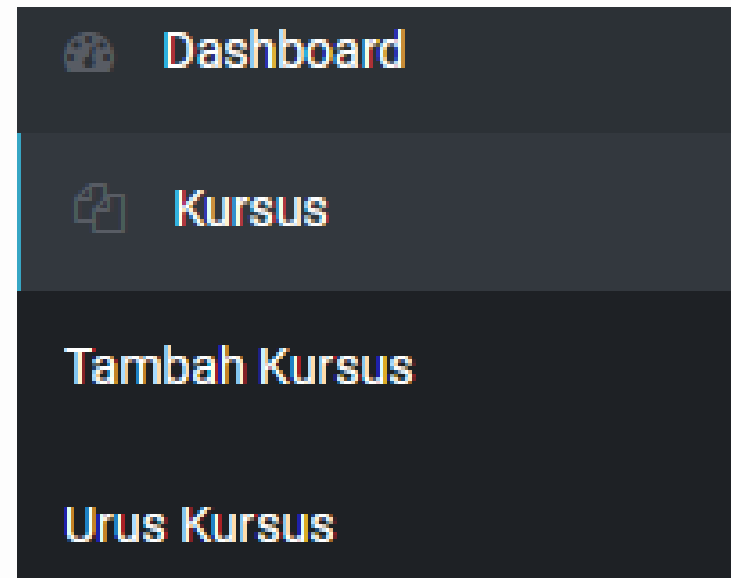
1. Tekan Tambah kursus
2. Masukkan maklumat dan tekan butang Add Course

## 9. Paparan Add Course

A light-themed form titled 'Add Courses' with a header bar labeled 'ADD COURSES'. It contains three input fields: 'Course Code' with the value 'sistem', 'Course Name (Short)' with the value 'F09', and 'Course Name (Full)' with the value 'Teknologi Komputer|Sistem'. A blue 'Add course' button is at the bottom.











2

## 10. Navigation





1

## 11. Paparan Urus Kursus

SEMUA MAKLUMAT KURSUS						
Show 10 entries Search: <input type="text"/>						
Sno.	Kod Kursus	Nama Kursus(Short)	Nama Kursus(Full)	Tarikh Daftar	Tindakan	
1	F04	B.Tech	Perisian	2020-07-05 03:31:42		
2	F01	B.Com	Sistem Komputer	2020-07-05 03:31:42		
3	F03	BSC	Sistem Rangkaian	2020-07-05 03:31:42		
4	F02	BCA	Multimedia	2020-07-05 03:31:42		
5	F05	MCA	Minyak & Gas	2020-07-05 03:31:42		
Sl No	Course Code	Nama Kursus(Short)	Nama Kursus(Full)	Tarikh Daftar	Tindakan	

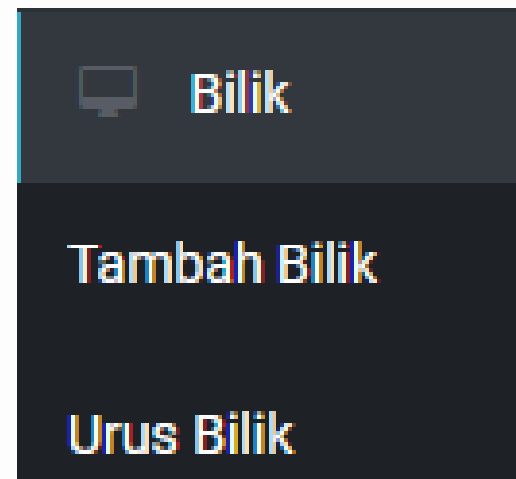
2

## ARAHAN PENGGUNA

1. Tekan Tambah kursus
2. tekan  untuk edit
3. Tekan  untuk delete

## BILIK

### 12. Navigation



1

### 13. Add a room

**Add a Room**

ADD A ROOM

Select Seater

Room No.

Fee(Per Student)

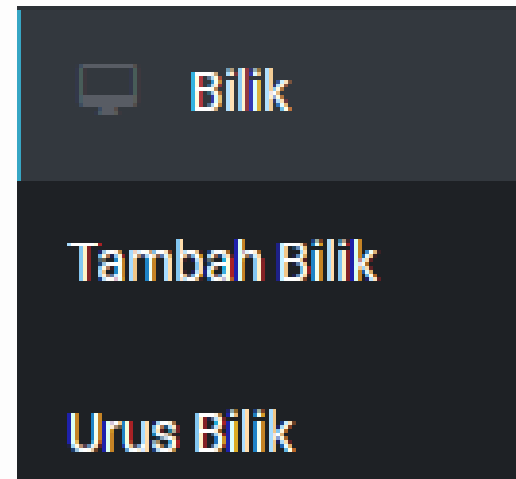
Create Room

2

## ARAHAN PENGGUNA

1. Tekan Tambah Bilik
2. Masukkan maklumat dan tekan butang Create Room

## 14. Navigation



1

## 15. Manage room

Manage Rooms						
ALL ROOM DETAILS						
Show 10 entries		Search: <input type="text"/>				
Sno.	Seater	Room No.	Fees (PM)	Posting Date	Action	
1	2	19	8000	2020-04-12 06:45:43		
2	2	20	6000	2020-04-12 09:30:47		
3	2	24	6000	2020-04-12 09:30:58		
4	2	32	4000	2020-04-12 09:31:07		
5	2	40	2000	2020-04-12 09:31:15		
6	5	69	100	2023-07-13 16:10:04		
Sno.	Seater	Room No.	Fees (PM)	Posting Date	Action	

2

## ARAHAN PENGGUNA

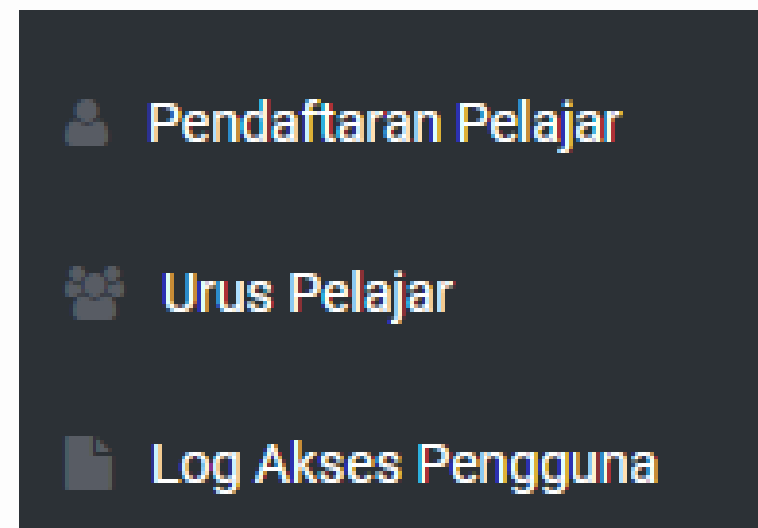
1. Tekan Urus Bilik

2. Tekan tekan untuk edit

Tekan untuk delete

## PENDAFTARAN PELAJAR

### 16. *Navigation*

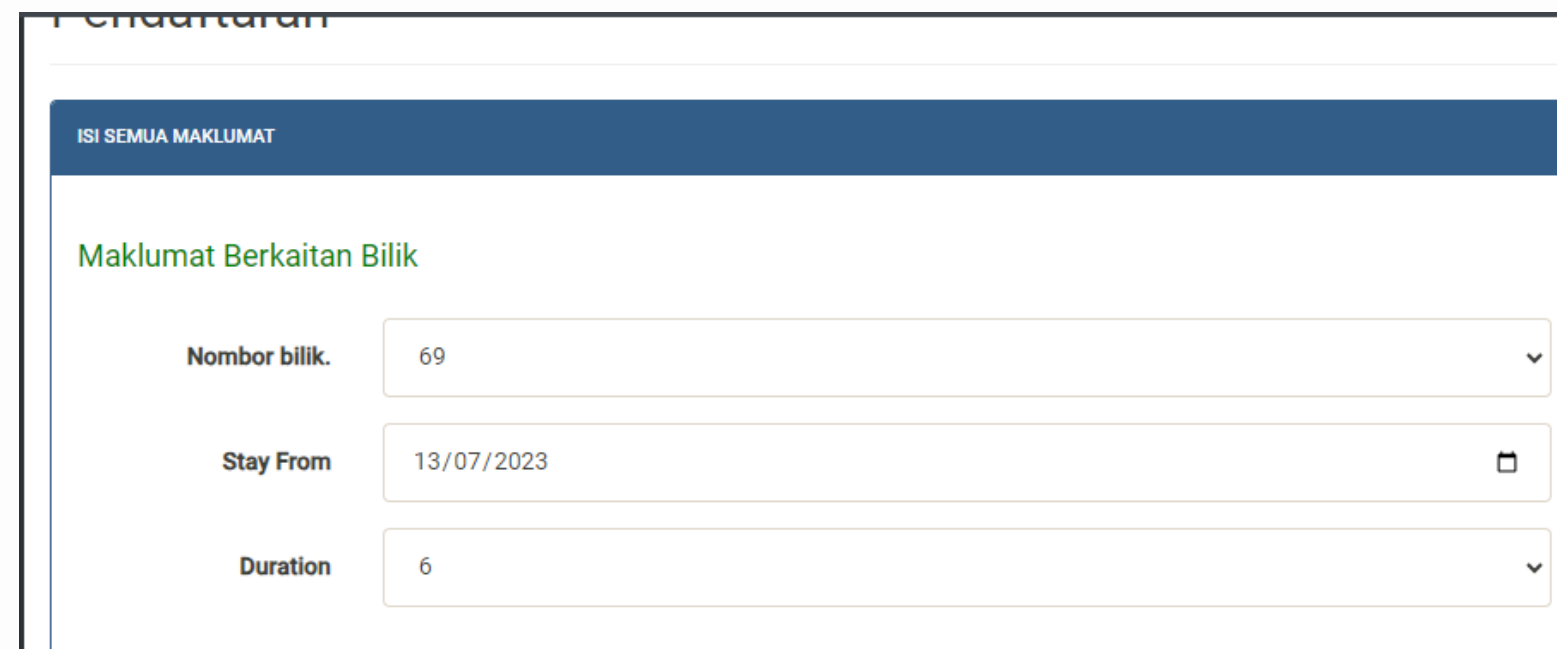


1

## ARAHAN PENGGUNA

1. Tekan butang Pendaftaran Pelajar
2. Masukkan maklumat bilik yang diminta

### 17. Maklumat Pendaftaran berkaitan bilik

A registration form titled 'Pendaftaran' with a blue header bar containing the text 'ISI SEMUA MAKLUMAT'. Below the header, the section is titled 'Maklumat Berkaitan Bilik'. It contains three input fields: 'Nombor bilik.' with the value '69', 'Stay From' with the date '13/07/2023', and 'Duration' with the value '6'. Each field has a dropdown arrow on the right.

2

18. Maklumat Pendaftaran berkaitan peribadi

Maklumat peribadi

Kursus

Sistem Komputer (B.Com)

Registration No :

069

First Name :

Aina

Gender :


Female

Contact No :

01162700612

Email id :

atikahazhar612@gmail.com



1

19. Maklumat Pendaftaran berkaitan alamat

Alamat Tetap

Permanent Address same as Correspondence address :

☐

Address :

A-5-5 DESA AMAN 1 , PANTAI DALAM 59200 , KUALA LUMPUR

City :

Kuala Lumpur

State

Select State

Pincode :

59200

Cancel

Register

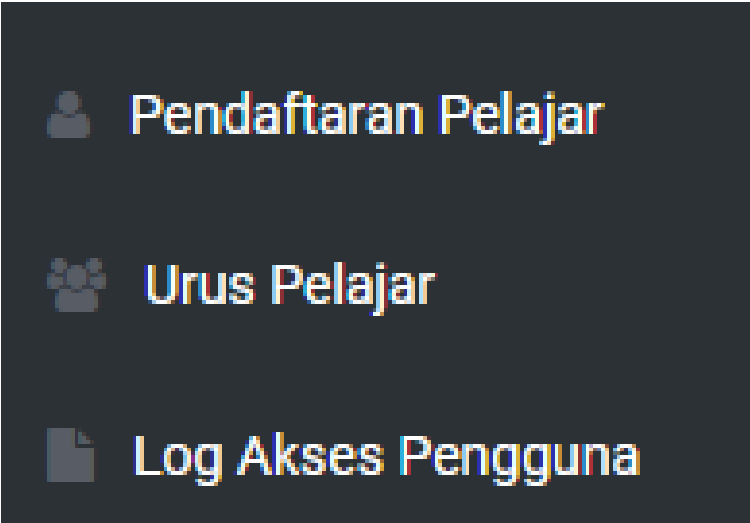
2

ARAHAN  
PENGGUNA

- 1.Masukkan maklumat bilik yang diminta.
2. Tekan butang Register

# URUS PELAJAR

## 20. Navigation



1

## 21. Paparan urus pelajar


menyuruskan Pelajar Berdaftar

SEMUA MAKLUMAT BILIK ASRAMA							
Show 10 entries Search:							
Sno.	Student Name	Reg no	Contact no	room no	Seater	Staying From	Action
1	Muhammad IqmalMohd Hasyuzi	10806121	1234567890	25	2	2020-08-01	
2	Aina	69	1162700612	69		2023-07-13	
Sno.	Student Name	Reg no	Contact no	Room no	Seater	Staying From	Action

Showing 1 to 2 of 2 entries

# ARAHAN PENGGUNA

1. Tekan butang Pendaftaran Pelajar
2. Masukkan maklumat bilik yang diminta.
3. Tekan butang untuk view.



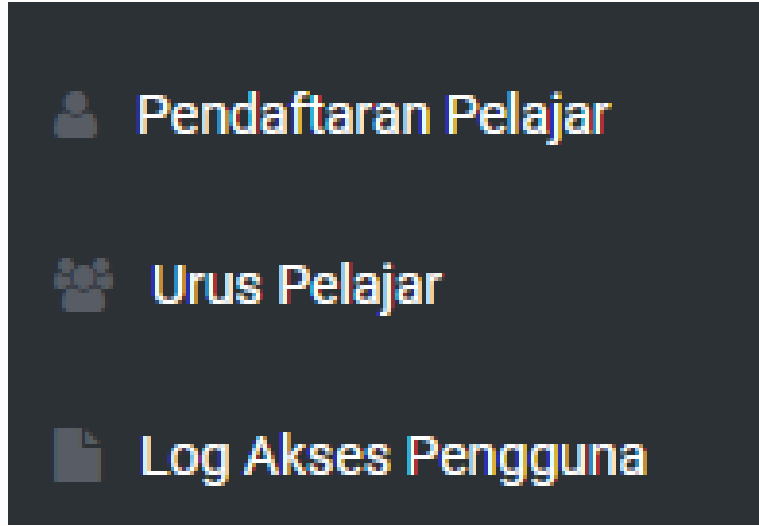
## 22. Room Details

Maklumat Berkaitan Bilik					
Registration Number :	69	Apply Date :	2023-07-13 16:18:00		
Room no :	69	Seater :		Fees PM :	
Food Status:	Without Food	Stay From :	2023-07-13	Duration:	6 Months
Hostel Fee:	0	Food Fee:	0 (You booked hostel without food).		
Total Fee :	0				
Maklumat peribadi					
Reg No. :	69	Full Name :	Aina	Email :	atikahazhar612@gmail.com
Contact No. :	1162700612	Gender :	female	Course :	Sistem Komputer
Emergency Contact No. :		Guardian Name :		Guardian Relation :	
Guardian Contact No. :					
Addresses					
Correspondence Address			Permanent Address	A-5-5 DESA AMAN 1 , PANTAI DALAM 59200 , KUALA LUMPUR Kuala Lumpur, 59200	

## ARAHAN PENGGUNA



## 23. Navigation



1

## 24. Log akses Pengguna

### Log Akses

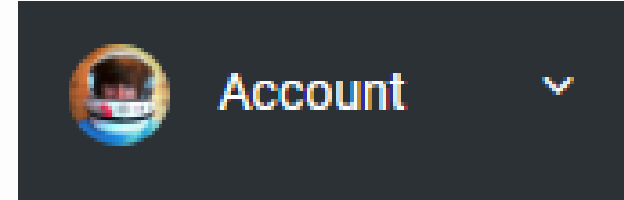
SEMUA MAKLUMAT KURSUS						
Show 10 entries		Search: <input type="text"/>				
Sno.	User Id	User Email	IP	City	Country	Login Time
1	3	10806121	::1			2020-07-20 22:56:45
2	3	iqmal@gmail.com	::1			2021-06-23 17:19:54
3	3	iqmal@gmail.com	::1			2021-06-23 23:21:40
4	3	iqmal@gmail.com	::1			2023-07-13 14:53:02
Sno.	User Id	User Email	IP	City	Country	Login Time
Showing 1 to 4 of 4 entries						
PREVIOUS		1	NEXT			

2

## ARAHAN PENGGUNA

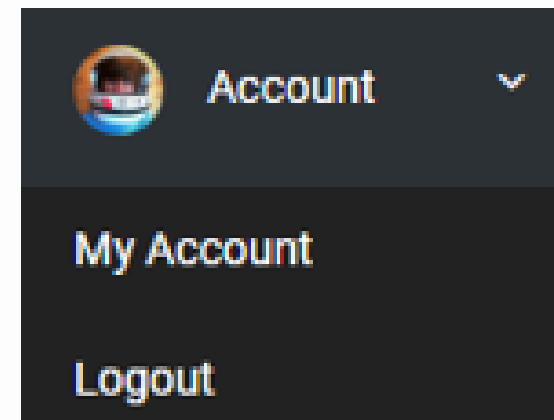
1. Tekan butang Log Akses Pengguna.
2. Paparan Log Akses Pengguna.

## 25. Profile



1

## 26. List drop down



## 27. Paparan My Account

### Admin Profile

ADMIN PROFILE DETAILS		CHANGE PASSWORD	
<b>Username</b>	<input type="text" value="iqmal"/> <small>Username can't be changed.</small>	<b>old Password</b>	<input type="password"/>
<b>Email</b>	<input type="text" value="iqmal@gmail.com"/>	<b>New Password</b>	<input type="password"/>
<b>Reg Date</b>	<input type="text" value="2016-04-05 04:31:45"/>	<b>Confirm Password</b>	<input type="password"/>
<div><button>Cancel</button><button>Update Profile</button></div>		<div><button>Cancel</button><button>Change Password</button></div>	

## ARAHAN PENGGUNA

1. Tekan butang



2. *List drop down*. Tekan butang *My Account*.

3. Tekan butang *Log out*

# PUSH REPOSITORY PROJEK

## 1. Create repository

```
MINGW64:/c/xampp/htdocs/asrama
student@DESKTOP-M24JPSD MINGW64 /c/xampp/htdocs/asrama (master)
$ echo "# asrama" >> README.md
git init
git add README.md
git commit -m "first commit"
git branch -M main
git remote add origin https://github.com/ainatikah612/asrama.git
git push -u origin main
Reinitialized existing Git repository in C:/xampp/htdocs/asrama/.git/
warning: in the working copy of 'README.md', LF will be replaced by CRLF the next time Git touches it
[master (root-commit) a98015f] first commit
 1 file changed, 1 insertion(+)
 create mode 100644 README.md
Enumerating objects: 3, done.
Counting objects: 100% (3/3), done.
Writing objects: 100% (3/3), 220 bytes | 220.00 KiB/s, done.
Total 3 (delta 0), reused 0 (delta 0), pack-reused 0
To https://github.com/ainatikah612/asrama.git
 * [new branch]      main -> main
branch 'main' set up to track 'origin/main'.
```

## 2. git add .

```
student@DESKTOP-M24JPSD MINGW64 /c/xampp/htdocs/asrama (main)
$ git add .
warning: in the working copy of 'admin/check_availability.php', LF will be replaced by CRLF the next time Git touches it
warning: in the working copy of 'admin/css/awesome-bootstrap-checkbox.css', LF will be replaced by CRLF the next time Git touches it
warning: in the working copy of 'admin/css/bootstrap-select.css', LF will be replaced by CRLF the next time Git touches it
warning: in the working copy of 'admin/css/bootstrap-social.css', LF will be replaced by CRLF the next time Git touches it
warning: in the working copy of 'admin/css/bootstrap.min.css', LF will be replaced by CRLF the next time Git touches it
warning: in the working copy of 'admin/css/css/vars.css', LF will be replaced by CRLF the next time Git touches it
warning: in the working copy of 'admin/css/dataTables.bootstrap.min.css', LF will be replaced by CRLF the next time Git touches it
warning: in the working copy of 'admin/css/datatables.min.css', LF will be replaced by CRLF the next time Git touches it
```

## 3. Link Github

<https://github.com/ainatikah612/asrama.git>