

FILTERS

By City

All

By Class

All

May 24	Jun 24	Jul 24	
W 19	W 23	W 27	W 31
W 20	W 24	W 28	W 32
W 21	W 25	W 29	
W 22	W 26	W 30	

Abbreviations

RevPAR - Revenue per available room |

DSRN - Daily sellable room nights |

ADR - Average Daily Rate |

DBRN - Daily Booked Room Nights |

DURN - Daily Utilized Room Nights

All values in Billion ₹

Get Job Ready
with Power BI



Revenue

1.71bn

-81.74%

RevPAR

7.35K

27.8%

DSRN

2.53K

0.0%

Occupancy %

57.87%

28.1%

ADR

12.70K

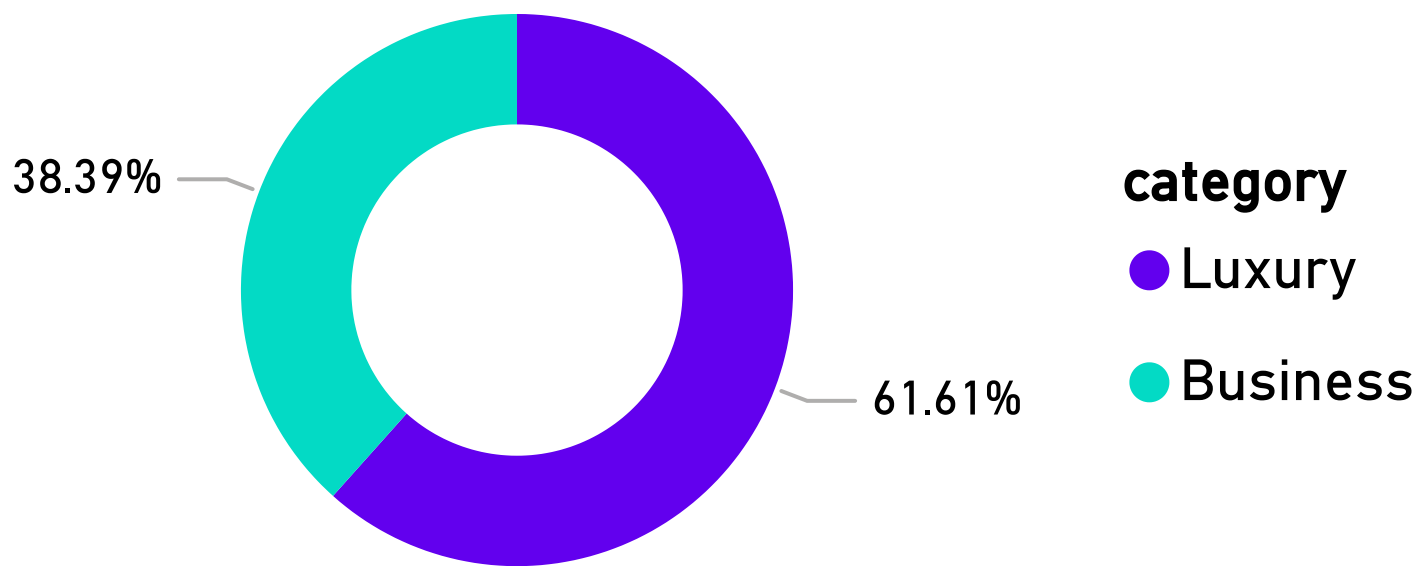
-0.2%

Realisation %

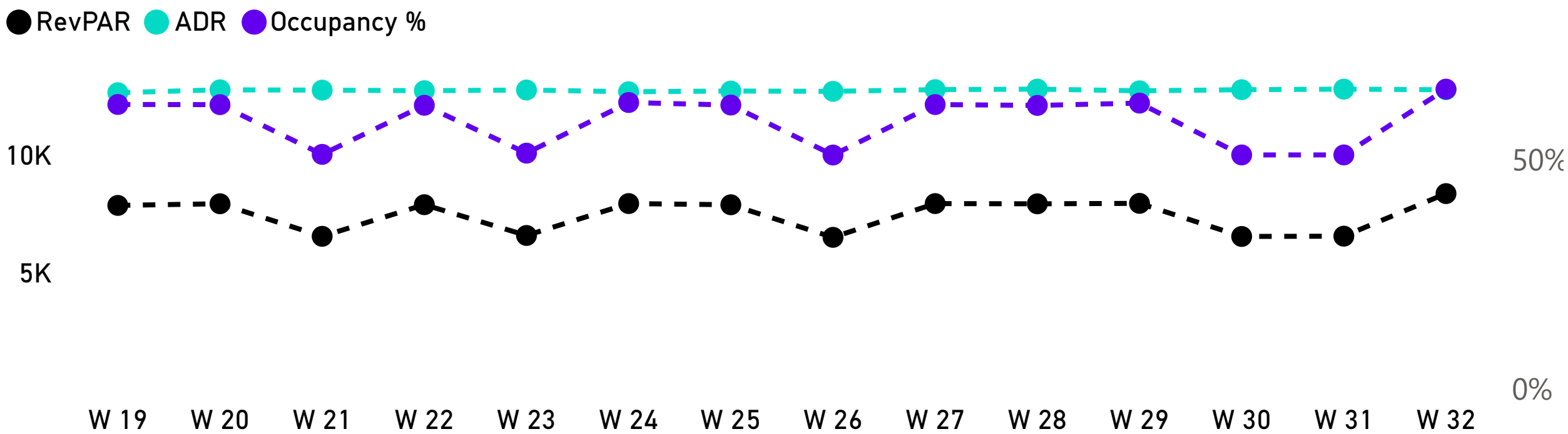
70.15%

0.6%

% Revenue by category

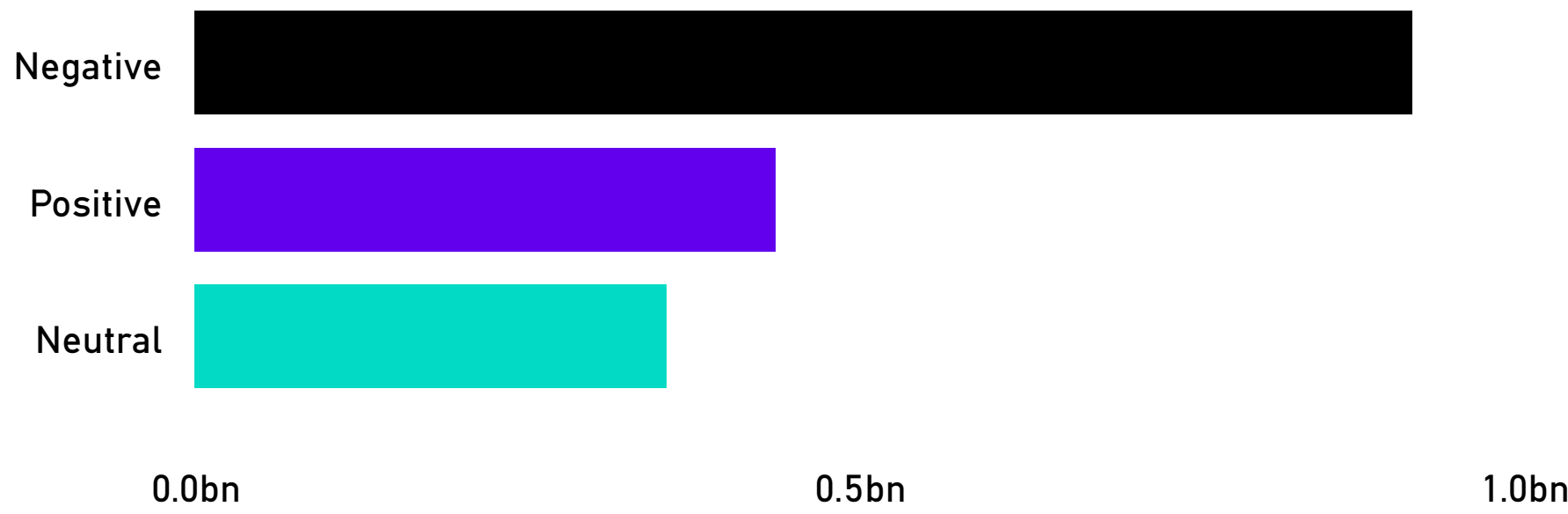


Trend by Key Metrics

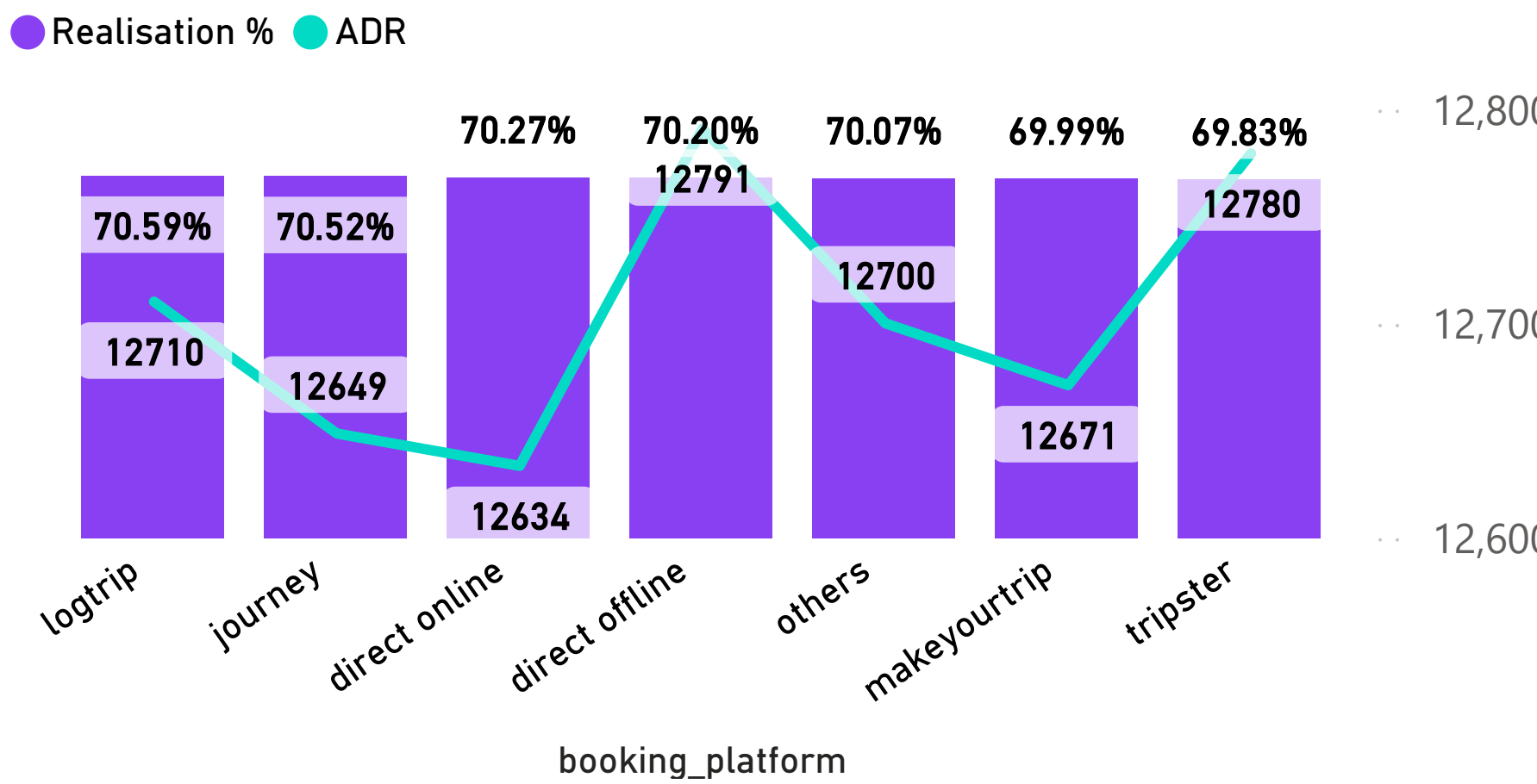


Day Type	RevPAR	Occupancy %	ADR	Realisation %
Weekend	7,971.63	62.64%	12,725.49	70.59%
weekday	7,101.15	55.99%	12,683.18	69.95%
Total	7,347.15	57.87%	12,696.12	70.15%

Customer Sentiment



Realisation % and ADR by Platform



Property by Key Metrics

property_id	property_name	city	Revenue	Total Bookings	RevPAR	Occupancy %	ADR	DSRN	DBRN	DURN	Realisation %	Cancellation %	Average Rating
16558	Atliq Grands	Delhi	36M	3153	7,537.87	65.91%	11,437.10	52.00	34.27	24.00	70.03%	25.06%	4.25
18563	Atliq Palace	Hyderabad	45M	4728	5,024.52	52.98%	9,483.67	97.00	51.39	35.78	69.63%	25.95%	3.07
18558	Atliq Grands	Hyderabad	46M	4475	5,523.95	53.45%	10,334.42	91.00	48.64	33.96	69.81%	24.98%	3.07
18559	Atliq Exotica	Hyderabad	48M	5256	4,062.84	44.63%	9,102.74	128.00	57.13	40.34	70.61%	24.35%	2.33
17562	Atliq Bay	Mumbai	52M	3424	6,798.61	44.84%	15,161.85	83.00	37.22	25.91	69.63%	25.44%	2.36
19558	Atliq Grands	Bangalore	54M	4371	5,535.79	44.40%	12,467.25	107.00	47.51	33.27	70.03%	24.55%	2.36
16560	Atliq City	Delhi	55M	4693	6,285.15	53.70%	11,705.13	95.00	51.01	36.28	71.13%	24.12%	3.01
18561	Atliq Blu	Hyderabad	56M	6458	5,692.85	65.60%	8,677.68	107.00	70.20	49.46	70.46%	24.17%	4.25
16562	Atliq Bay	Delhi	56M	4820	6,259.71	53.46%	11,709.04	98.00	52.39	36.30	69.29%	25.27%	3.07
16561	Atliq Blu	Delhi	58M	4418	8,626.18	65.78%	13,113.04	73.00	48.02	33.55	69.87%	25.51%	4.28
19559	Atliq Exotica	Bangalore	60M	4705	6,867.67	53.83%	12,757.38	95.00	51.14	36.23	70.84%	24.48%	3.05
18560	Atliq City	Hyderabad	61M	6638	6,083.69	66.19%	9,190.60	109.00	72.15	51.22	70.99%	24.03%	4.26
17564	Atliq Seasons	Mumbai	66M	3982	7,409.85	44.62%	16,606.10	97.00	43.28	30.55	70.59%	24.79%	2.29
19563	Atliq Palace	Bangalore	69M	5413	6,778.26	53.49%	12,672.46	110.00	58.84	40.87	69.46%	25.35%	3.02
18562	Atliq Bay	Hyderabad	69M	7333	6,221.34	65.87%	9,444.42	121.00	79.71	55.93	70.18%	24.70%	4.30
19561	Atliq Blu	Bangalore	73M	5736	6,778.46	53.29%	12,720.25	117.00	62.35	43.51	69.79%	24.65%	3.08
17561	Atliq Blu	Mumbai	74M	5183	9,452.47	66.28%	14,261.68	85.00	56.34	39.42	69.98%	24.52%	4.30
17558	Atliq Grands	Mumbai	75M	5036	7,963.63	53.67%	14,839.31	102.00	54.74	38.27	69.92%	25.66%	3.05
19560	Atliq City	Bangalore	82M	5979	8,989.50	65.65%	13,693.99	99.00	64.99	44.92	69.13%	26.38%	4.28
19562	Atliq Bay	Bangalore	82M	5812	9,334.64	65.81%	14,185.06	96.00	63.17	44.51	70.46%	24.33%	4.28
17560	Atliq City	Mumbai	88M	6013	7,776.27	53.14%	14,634.33	123.00	65.36	45.46	69.55%	25.06%	3.04
Total			1709M	134590	7,347.15	57.87%	12,696.12	2,528....	1,462...	1,026....	70.15%	24.83%	3.62