

Hospitality Challenge

by Code Basics



Filter By City

All

Filter By Room Class

All

Filter By Hotel

All

May, 2022

June, 2022

July, 2022

W 19 W 20 W 21 W 22 W 23 W 24 W 25 W 26 W 27 W 28 W 29 W 30 W 31

Revenue

1.69bn

↑ 0.2%

RevPAR

7.337

↑ 0.2%

DSRN

2.528

→ 0.0%

Occupancy %

58%

↑ 0.0%

ADR

12.696

↑ 0.2%

Realisation %

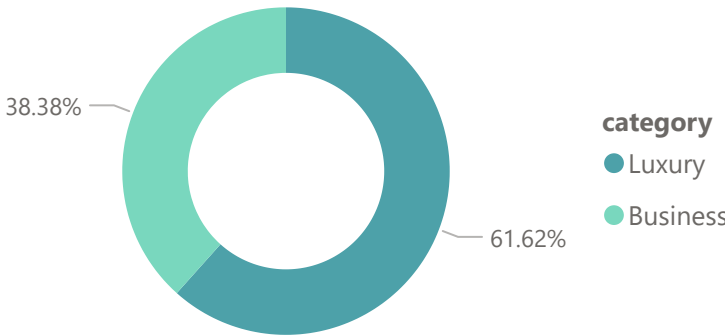
70%

↓ -0.0%

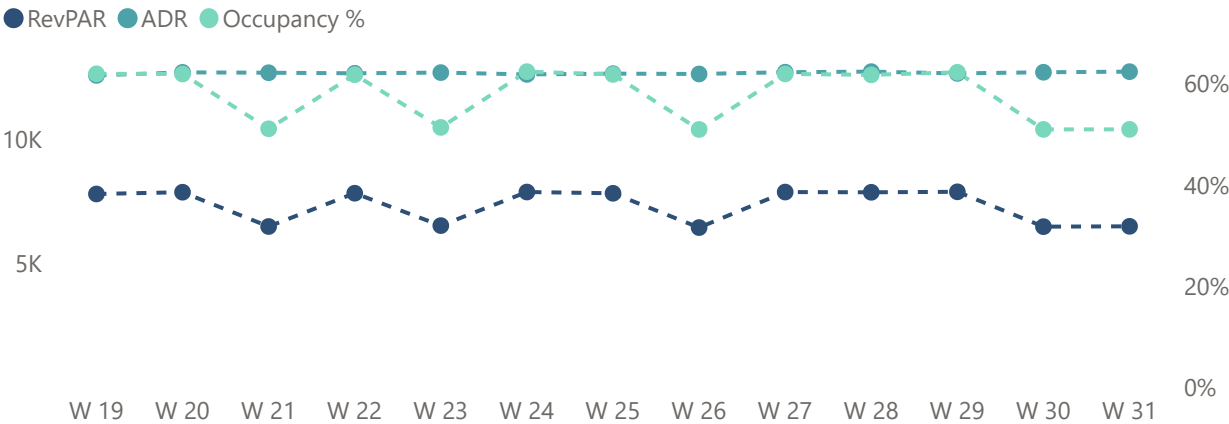
% values in bottom are Week on Week Change

Day Type	RevPAR	Occupancy %	ADR	Realisation %
Weekday	7,082.53	55.85%	12,682.41	69.94%
Weekend	7,971.63	62.64%	12,725.49	70.59%
Total	7,336.56	57.79%	12,695.75	70.14%

% Revenue by category



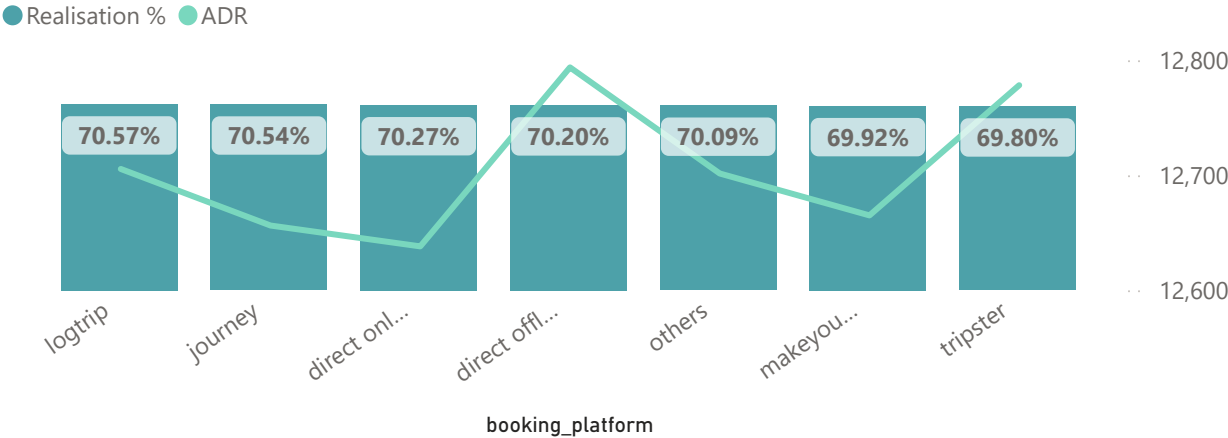
Trend by Key Metrics



Property by Key Metrics

property_id	property_name	City	Revenue	Total Bookings	RevPAR	Occupancy %	ADR	DSRN	DBRN	DURN	Realisation %	Cancellation %	Average Rating
16558	Atliq Grands	Delhi	36M	3114	7,525	65.81%	11,436	52	34	24	70.01%	25.08%	4.25
16559	Atliq Exotica	Mumbai	117M	7251	10,629	65.85%	16,141	121	80	56	70.39%	24.63%	4.32
16560	Atliq City	Delhi	54M	4635	6,281	53.61%	11,714	95	51	36	71.20%	24.03%	3.01
16561	Atliq Blu	Delhi	57M	4362	8,612	65.66%	13,115	73	48	33	69.85%	25.56%	4.28
16562	Atliq Bay	Delhi	56M	4762	6,254	53.40%	11,712	98	52	36	69.34%	25.24%	3.07
16563	Atliq Palace	Delhi	88M	7054	8,269	66.25%	12,480	117	78	54	70.02%	25.19%	4.27
17558	Atliq Grands	Mumbai	74M	4975	7,953	53.60%	14,839	102	55	38	69.91%	25.67%	3.05
17559	Atliq Exotica	Mumbai	93M	6074	10,107	66.09%	15,293	101	67	47	70.81%	24.04%	4.32
17560	Atliq City	Mumbai	87M	5940	7,763	53.07%	14,629	123	65	45	69.51%	25.12%	3.04
17561	Atliq Blu	Mumbai	73M	5120	9,447	66.19%	14,271	85	56	39	70.14%	24.41%	4.30
17562	Atliq Bay	Mumbai	51M	3388	6,803	44.86%	15,167	83	37	26	69.60%	25.44%	2.37
17563	Atliq Palace	Mumbai	100M	6259	10,592	66.13%	16,016	104	69	49	70.67%	24.38%	4.29
17564	Atliq Seasons	Mumbai	65M	3934	7,397	44.57%	16,597	97	43	31	70.59%	24.81%	2.30
18558	Atliq Grands	Hvderabad	46M	4420	5,514	53.38%	10,331	91	49	34	69.73%	25.07%	3.06
Total			1688M	132939	7,337	57.79%	12,696	2,528	1,461	1,025	70.14%	24.84%	3.62

Realisation % and ADR by Platform



RevPAR - Revenue per available room | DSRN - Daily sellable room nights | ADR - Average Daily Rate | DBRN - Daily Booked Room Nights | DURN - Daily Utilized Room Nights