

- ☐ Show data download links
- ☒ Ignore outliers in chart scaling

Tooltip sorting method: **default**

Smoothing

0.6

Horizontal Axis

STEP

RELATIVE

WALL

Runs

Write a regex to filter runs

- ☒ .
- ☒ eval

TOGGLE ALL RUNS

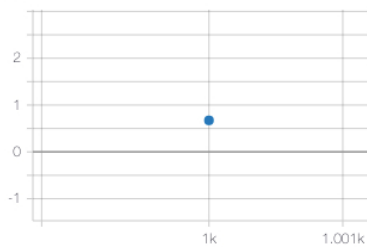
stackoverflow_model

Filter tags (regular expressions supported)

accuracy

1

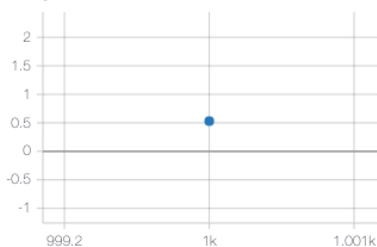
accuracy



accuracy_baseline

1

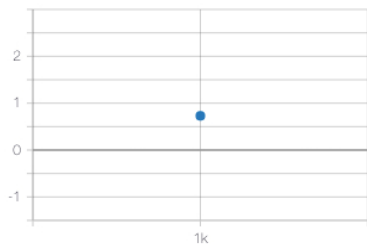
accuracy_baseline



auc

1

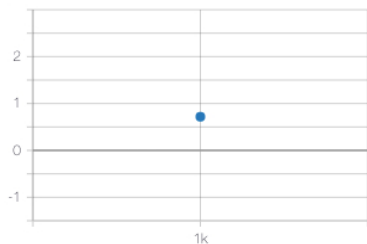
auc



auc_precision_recall

1

auc_precision_recall

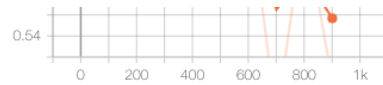


average_loss

1

average_loss

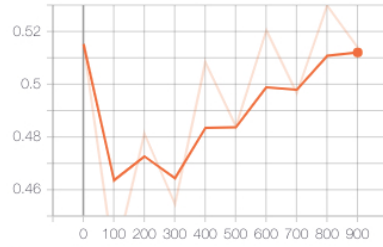




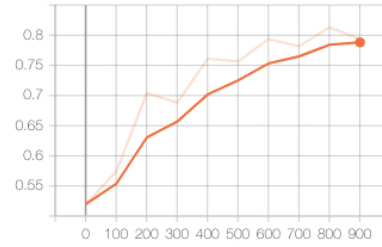
dnn

5

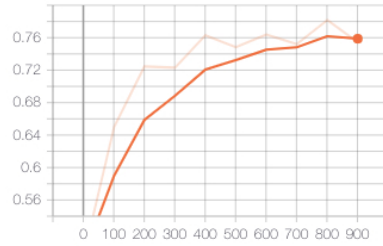
dnn/hiddenlayer_0/fraction_of_zero_values
tag: dnn/hiddenlayer_0/fraction_of_zero_values



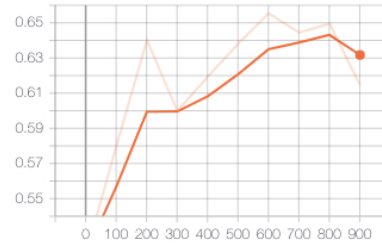
dnn/hiddenlayer_1/fraction_of_zero_values
tag: dnn/hiddenlayer_1/fraction_of_zero_values



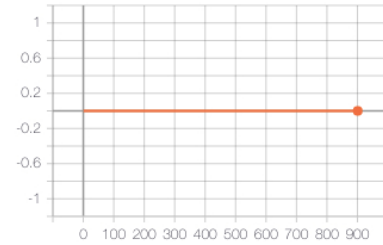
dnn/hiddenlayer_2/fraction_of_zero_values
tag: dnn/hiddenlayer_2/fraction_of_zero_values



dnn/hiddenlayer_3/fraction_of_zero_values
tag: dnn/hiddenlayer_3/fraction_of_zero_values



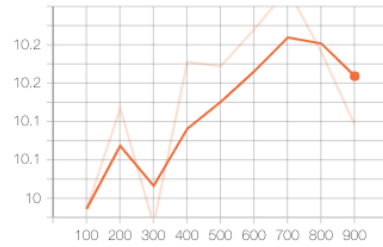
dnn/logits/fraction_of_zero_values
tag: dnn/logits/fraction_of_zero_values



global_step

1

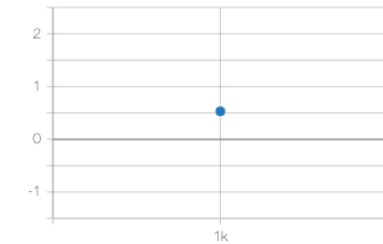
sec
tag: global_step/sec



label

1

mean
tag: label/mean

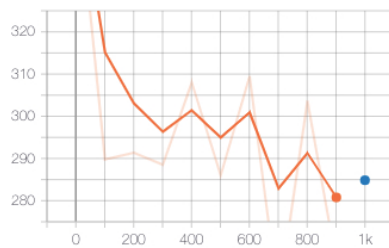




loss

1

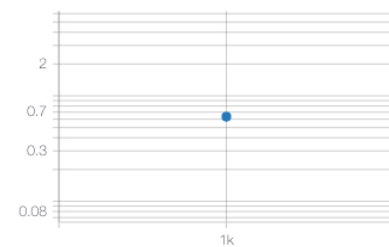
loss



precision

1

precision

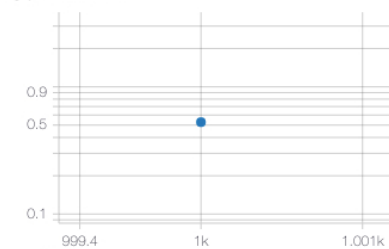


prediction

1

mean

tag: prediction/mean



recall

1

recall

