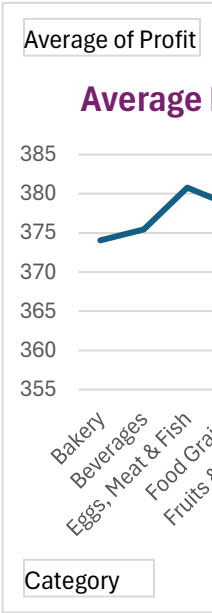

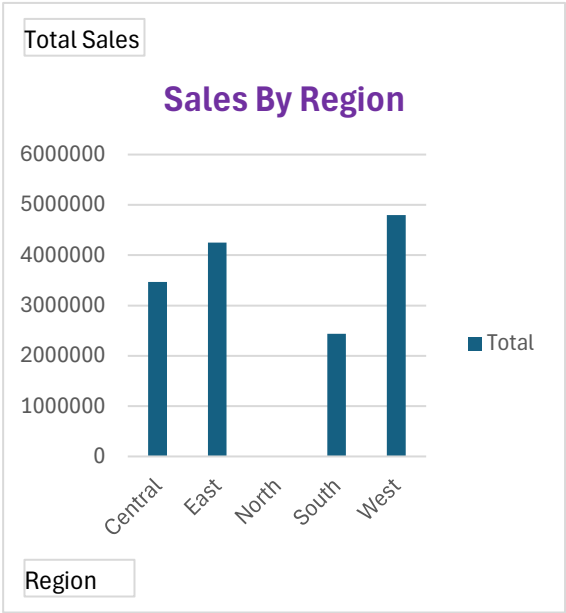
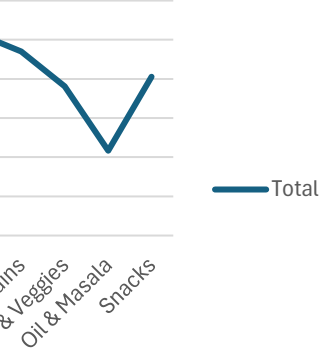


SUPERMART SALES OVERVIEW-INTERACT



IVE DASHBOARD

Profit by Category



Category

- Bakery
- Beverages
- Eggs, Meat & Fish
- Food Grains
- Fruits & Veggies
- Oil & Masala
- Snacks

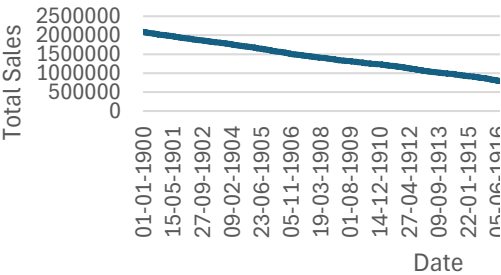
Order Date

- 01-01-2018
- 01-02-2016
- 01-02-2017
- 01-02-2018
- 01-03-2015
- 01-03-2016

Category Oil & Masala Beverages
Grains Fruits & Veggies Food
Food Grains Fruits & Veggies
Veggies Bakery Bakery Snack
Meat & Fish Snacks Fruits & V



Trend Analysis Over time(Li



ges Food
d Grains
Fruits &
ks Eggs,
'eggies...

ne Chart)

