
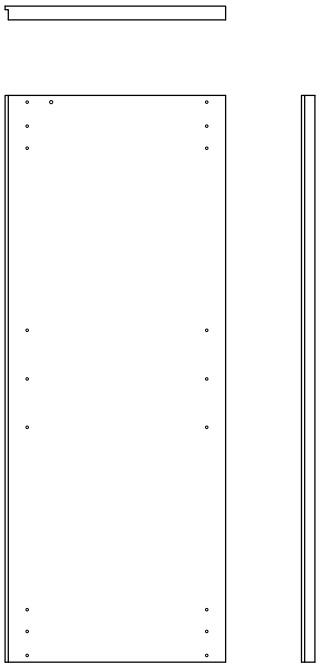


DIRECTORY: .\USERS\AISIA\BOTTARI\DOCUMENTS\POLITECNICO\A.A. 2016-2017\II SEMESTRE\STRUMENTI E METODI DEL PROGETTO\FASE 2->QM-S\_1\_CUCINA\KNOXHULT\_003-267-96 PENSILE CON ANTE.DWG| PLOTTED ON: 7/4/2017 14:23:38 PM | BY USER: AISIA.BOTTARI


75.0



ANTA SÄVEDAL FRONTEALE x2




LATO PENSILE x2

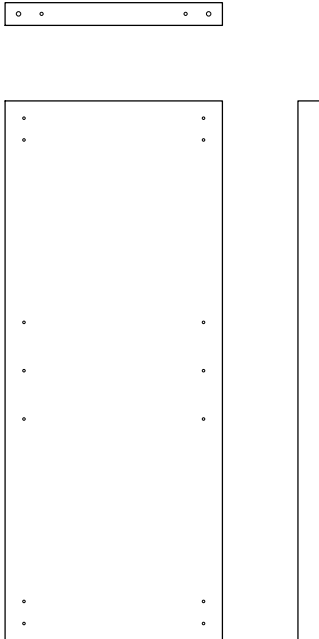


PIANO TOP E BASE x2


28.8



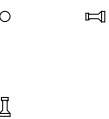
MENSOLE INTERNE x2



PARETE INTERNA DIVISORIA x1



PANNELLO POSTERIORE x1



POMELLO MÖLLARP x2

POLITECNICO DI MILANO  
SCUOLA DEL DESIGN  
C.L. DESIGN DEGLI INTERNI  
PROGETTO:



KNOXHULT\_003-267-96

CORSO:  
STRUMENTI E METODI  
DEL PROGETTO

DOCENTE:  
MARCO FERRARA

STUDENTI:  
AISIA BOTTARI

OGGETTO:  
ABACO  
ELEMENTI

NOTE:

NOME FILE:

KNOXHULT\_003-267-96 Pensile con Ante.dwg

VERS DATA

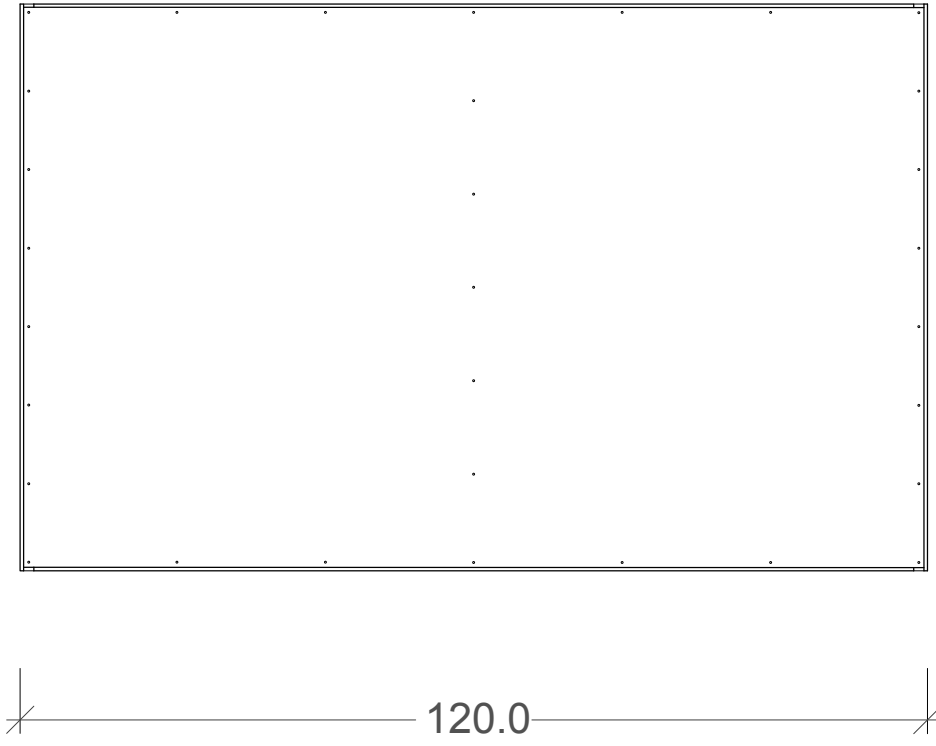

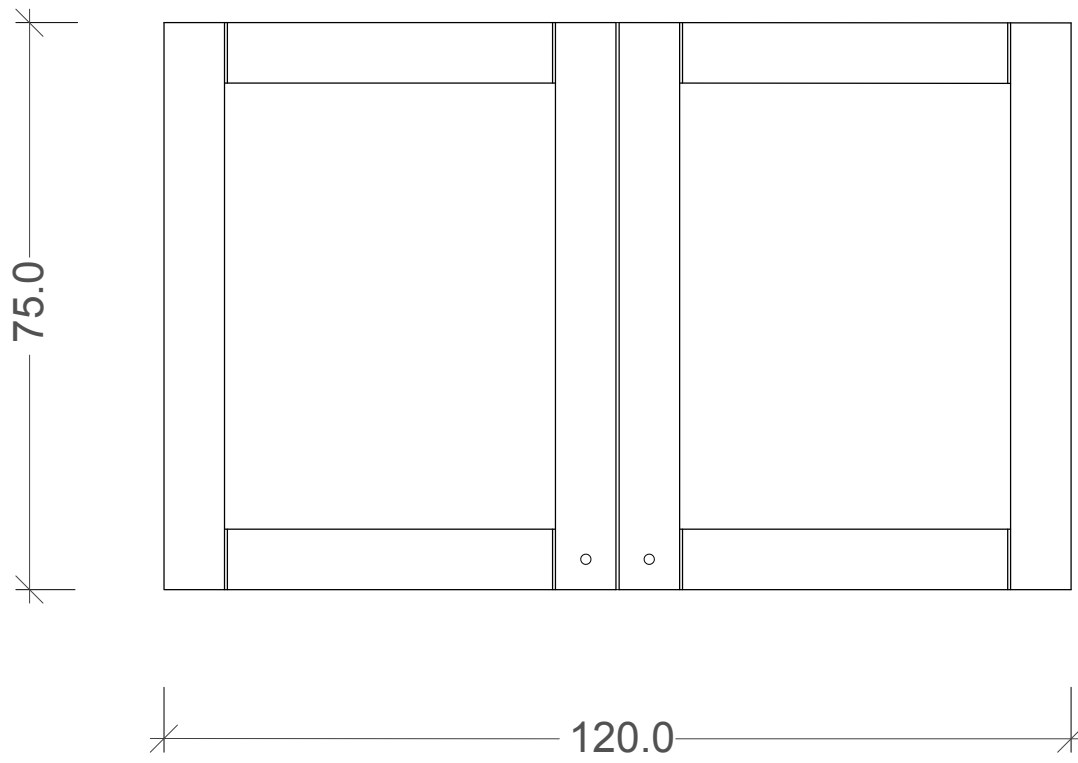
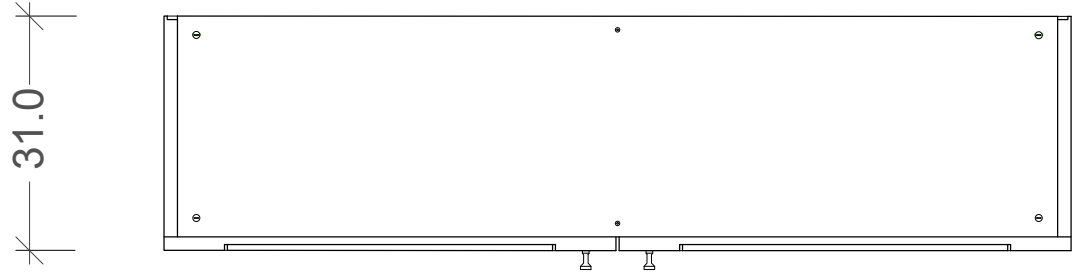
A 04/07/2017

TAVOLA NO.: 001 DI 003

A711

DATA: 04/07/2017 SCALA: 1:10  
REV: A FORMATO: A1

DIRECTORY: \USERS\AISIA\BOTTARI\DOCUMENTS\POLITECNICO\A.A. 2016-2017\II SEMESTRE\STRUMENTI E METODI DEL PROGETTO\FASE 2->QM-S\_1\_CUCINA\KNOXHULT\_003-267-96 PENSILE CON ANTE.DWG PLOTTED ON: 7/4/2017 1:43:57 PM | BY USER: AISIA.BOTTARI



## KNOXHULT\_003-267-96

CORSO:  
STRUMENTI E METODI  
DEL PROGETTO

DOCENTE:  
MARCO FERRARA

STUDENTI:  
AISIA  
BOTTARI

OGGETTO:  
VISTE

NOTE:  
-

NOME FILE:  
KNOXHULT\_003-267-96 Pensile con Ante.dwg

VERS	DATA

A 04/07/2017  
TAVOLA NO.: 001 DI 003

# A712