

Credit Card Transaction Report

Revenue
57M

Income
588M

Total Interest
7.98M

CSS
3.19



week_start_date

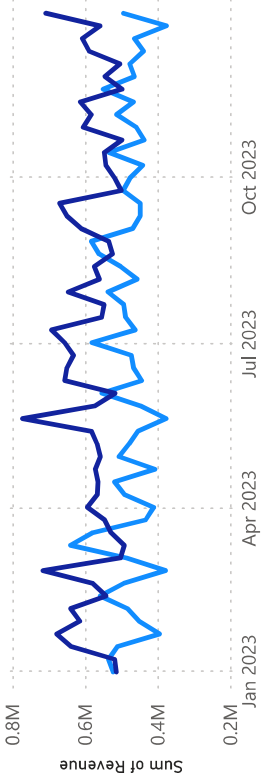
All



gender

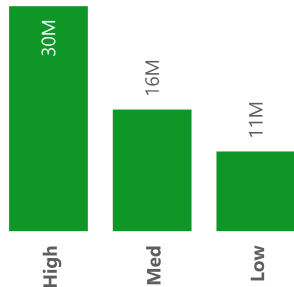
F

M

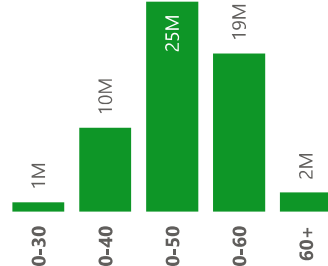


customer_job	Sum of Revenue	Sum of income	Sum of interest_earned
Blue-collar	7040606	73516911	967,751.42
Businessman	17697472	190350431	2,584,604.01
Govt	8335534	90834727	1,182,230.84
Retirees	4617448	49619308	641,692.22
Selfemployed	8542826	77659931	1,141,510.40
White-collar	10283124	105618475	1,464,690.92
Total	56517011	587599783	7,982,479.81

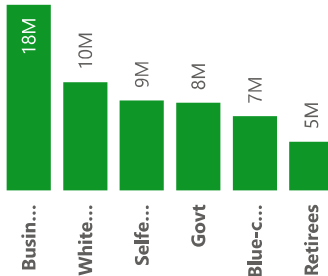
Sum of Revenue by IncomeGroup



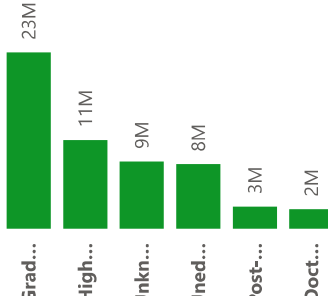
Sum of Revenue by AgeGroup



Sum of Revenue by customer_job



Sum of Revenue by education_level



Sum of Revenue by state_cd

