

HR ANALYTICS DASHBOARD

Human
Resources

Research &
Development

Sales

Attrition count by gender

Male

145

Female

84

COUNT OF EMPLOYEE

1416

ATTRITION COUNT

229

COUNT OF EMPLOYEE

16.2%

AVERAGE AGE OF EMPLOYEE

37

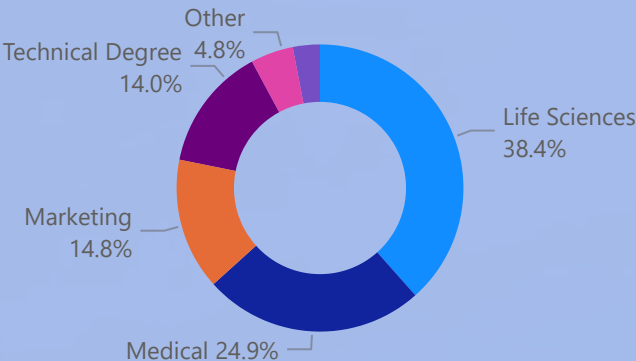
AVERAGE EMPLOYEE SALARY

7K

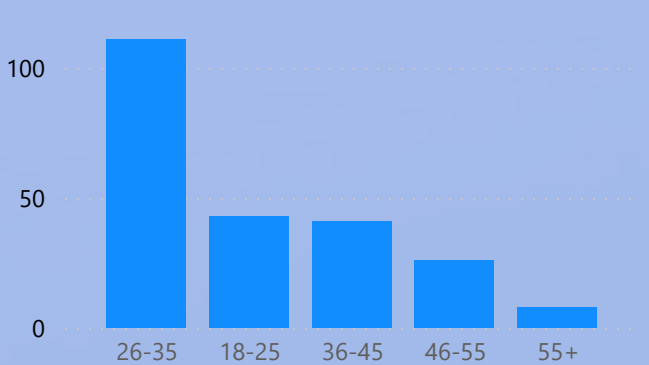
AVERAGE WORKING YEARS AT COMPANY

7

Attrition count by EducationField

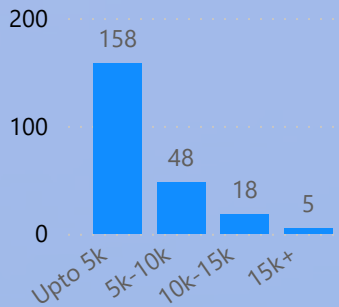


Attrition count by Age group

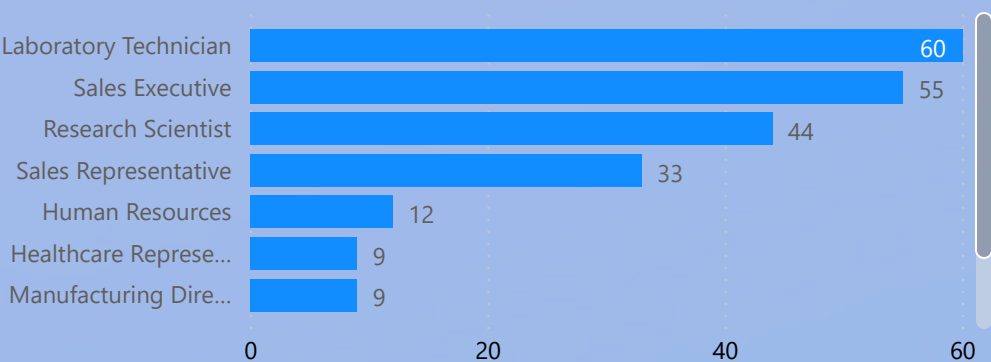


JobRole	1	2	3	4	Total
Sales Representative	7	10	9	7	33
Sales Executive	16	9	18	12	55
Research Scientist	11	10	14	9	44
Research Director	0	1	1	0	2
Manufacturing Director	2	2	3	2	9
Manager	1	2	1	1	5
Laboratory Technician	18	8	21	13	60
Human Resources	5	2	3	2	12
Healthcare Representative	2	2	1	4	9
Total	62	46	71	50	229

Attrition count by salary slab



Attrition count by Job role



Attrition count by Years at company

