

Format Legends

Title

Font: Table...

Alignment: Left

Body

Font: Table...

Shading: None

Border: None

Pages

Filters

Region

Marks

Automatic

ColorSizeText

DetailTooltip

MIN(Order Date)

SUM(Sales)

AVG(Sales)

CNTD(Customers)

CNTD(Order ID)

CNTD(Product ID)

Columns

Rows

Calculation Central

First Order Date:03/01/2014

Total sales:501,240

Average sales Per Order:215.8

No. of Customers:629

No. of Orders:1,175

No. of Product in Sales:1,310

Clear

Format Legends

Title

Font: Table

Alignment: Left

Body

Font: Table

Shading: None

Border: None

Pages

Filters

Region: East

Marks

Automatic

ColorSizeText

DetailTooltip

MIN(Order Date)

SUM(Sales)

AVG(Sales)

CNTD(Customers)

CNTD(Order ID)

CNTD(Product ID)

Columns

Rows

First Order Date: 05/01/2014

Total sales: 678,781

Average sales Per Order: 238.3

No. of Customers: 674

No. of Orders: 1,401

No. of Product in Sales: 1,422

Avg. Sales: 238.3

Distinct count of Customer ID: 674

Distinct count of Order ID: 1,401

Distinct count of Product ID: 1,422

Min. Order Date: 05/01/2014

Sales: 678,781

Clear

Format Legends

Title

Font:

Alignment: Left

Body

Font:

Shading: None

Border: None

Pages

Filters

Measure Names

Region

Marks

Automatic

Color

Size

Text

Detail

Tooltip

Measure Values

Measure Values

SUM(Sales)

AGG(Maximum Sales)

AGG(Minimum Sale..

Columns

Measure Names

Rows

Sub-Category

Subcategory calculation Central

Sub-Category	Sales	Maximum Sales	Miniumum Sales
Accessories	\$33,956	\$1,929	\$2
Appliances	\$23,582	\$2,405	\$0
Art	\$5,765	\$210	\$1
Binders	\$56,923	\$9,893	\$1
Bookcases	\$24,157	\$2,396	\$68
Chairs	\$85,231	\$3,505	\$27
Copiers	\$37,260	\$17,500	\$320
Envelopes	\$4,637	\$605	\$2
Fasteners	\$778	\$58	\$2
Furnishings	\$15,254	\$1,336	\$2
Labels	\$2,451	\$492	\$2
Machines	\$26,797	\$8,160	\$84
Paper	\$17,492	\$629	\$4
Phones	\$72,403	\$2,736	\$6
Storage	\$45,930	\$1,555	\$9
Supplies	\$9,467	\$4,164	\$2
Tables	\$39,155	\$2,679	\$67

Secondary Region

East

Clear

Format Legends

Title

Font:

Alignment: Left

Body

Font:

Shading: None

Border: None

Pages

Filters

Measure Names

Region: East

Marks

Automatic

Color

Size

Text

Detail

Tooltip

Measure Values

Measure Values

SUM(Sales)

AGG(Maximum Sales)

AGG(Minimum Sale..

Columns

Measure Names

Rows

Sub-Category

Subcategory calculation

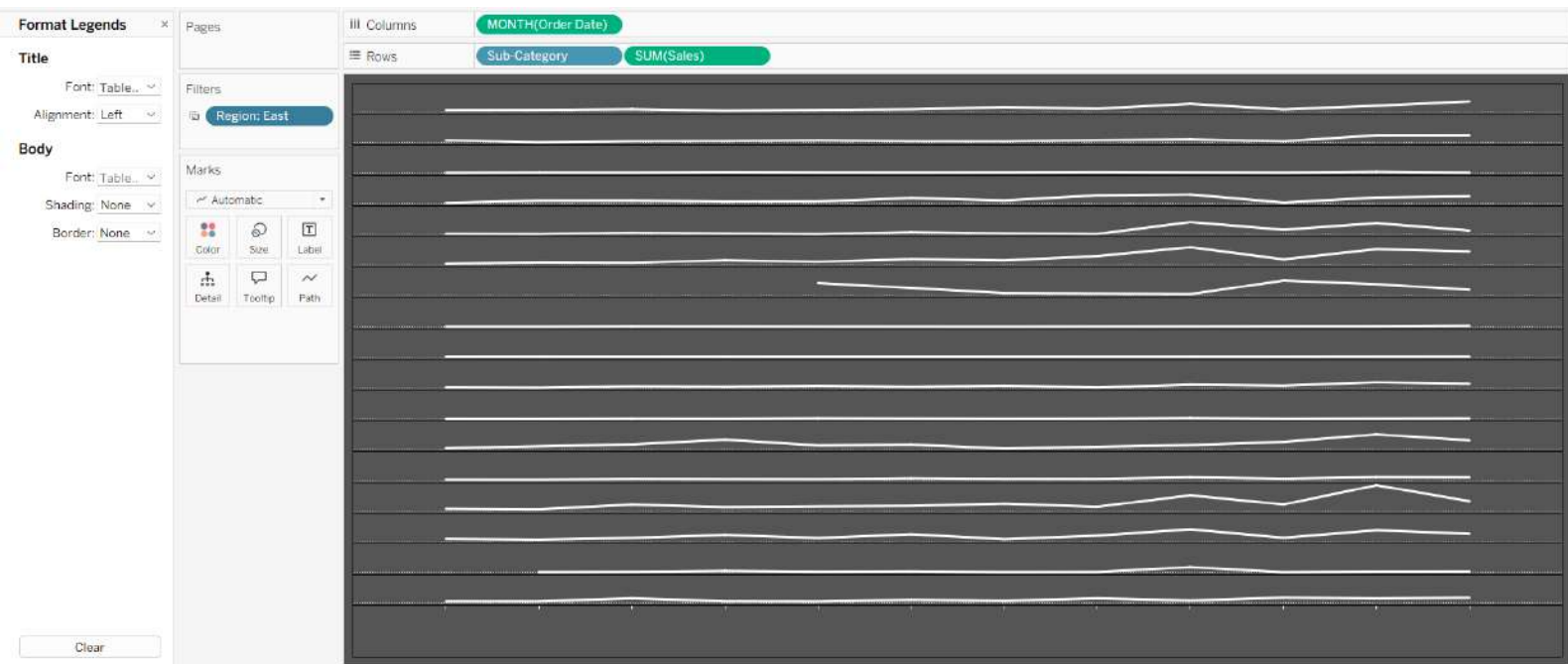
Sub-Category

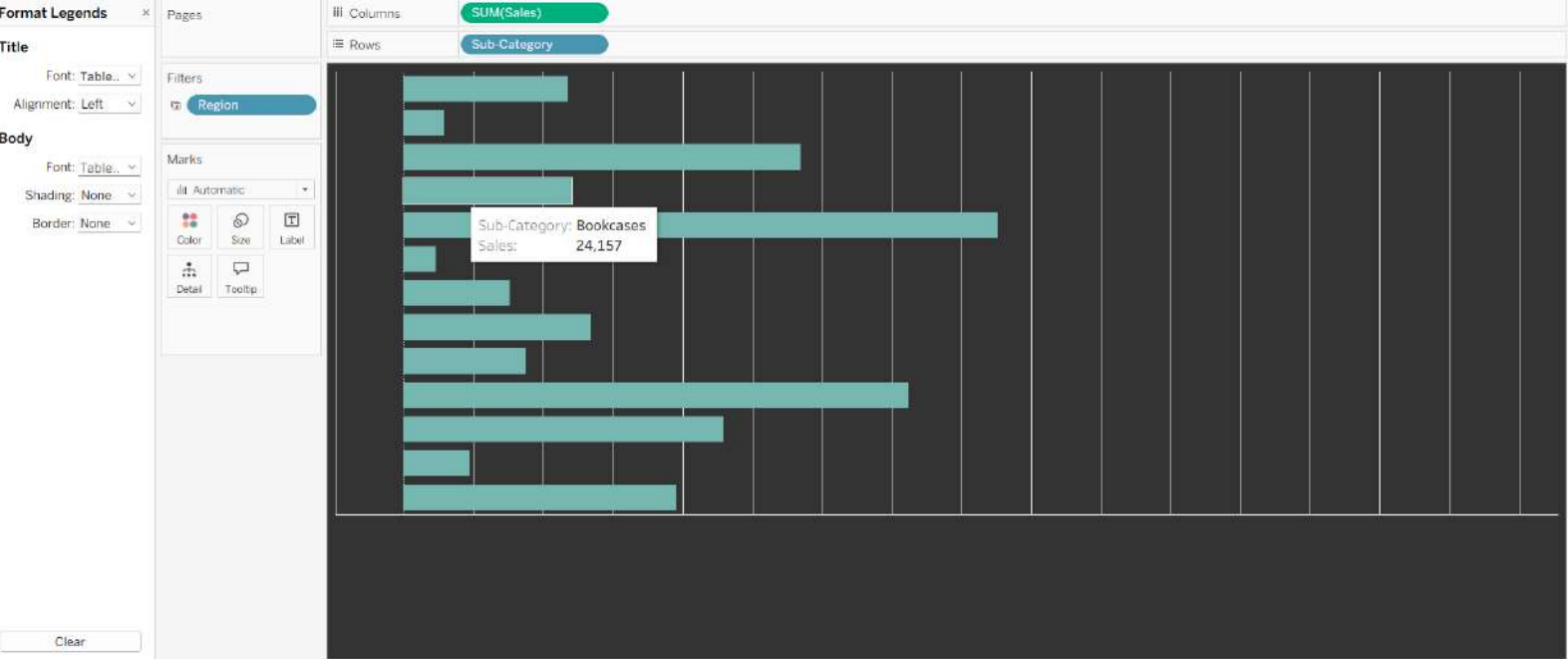
Sub-Category	Sales	Maximum Sales	Miniumum Sales
Accessories	\$45,033	\$2,310	\$3
Appliances	\$34,188	\$2,625	\$2
Art	\$7,486	\$289	\$2
Binders	\$53,498	\$4,355	\$1
Bookcases	\$43,819	\$4,405	\$35
Chairs	\$96,261	\$4,416	\$48
Copiers	\$53,219	\$11,200	\$480
Envelopes	\$4,376	\$362	\$2
Fasteners	\$820	\$41	\$1
Furnishings	\$29,071	\$1,049	\$3
Labels	\$2,603	\$122	\$3
Machines	\$66,106	\$9,100	\$13
Paper	\$20,173	\$448	\$3
Phones	\$100,615	\$4,549	\$3
Storage	\$71,613	\$2,934	\$8
Supplies	\$10,760	\$4,664	\$3
Tables	\$39,140	\$2,065	\$27

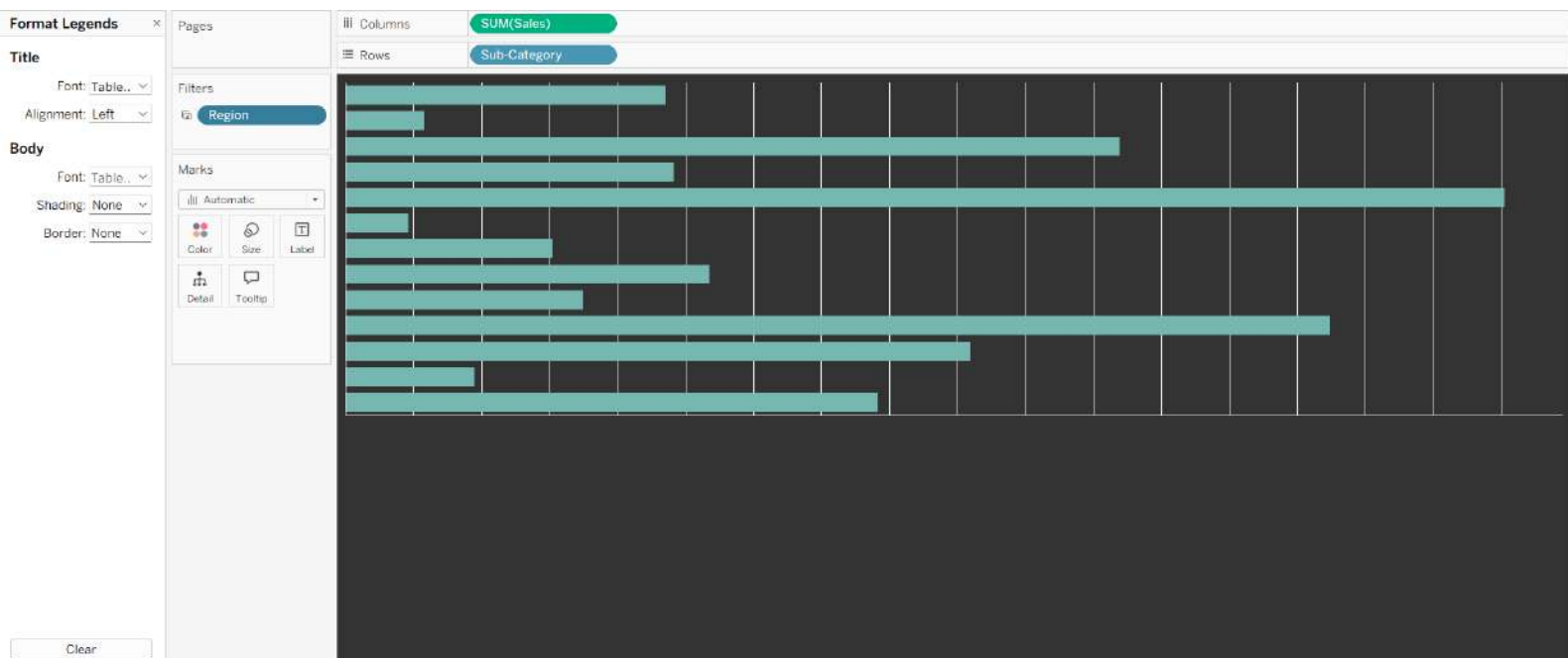
Clear











Format Legends

Title

Font:

Alignment: Left

Body

Font:

Shading:

Border: None

Clear

Sales Comparision By Region

Primary Region

Central

First Order Date:03/01/2014

Total sales:501,240

Average sales Per Order:215.8

No.of Customer::629

No. of Order:1,175

No of Product in Sales:1,310



Secondary Region

East

First Order Date:05/01/2014


Total sales:678,781

Average sales Per Order:238.3

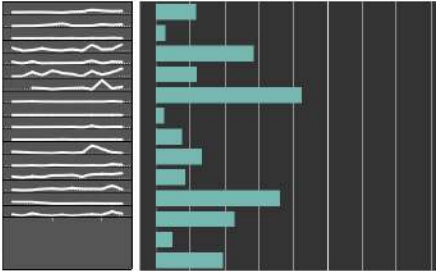
No.of Customer::674

No. of Order:1,401

No of Product in Sales:1,422



Sub-Category	Sales
Accessories	\$33,956
Appliances	\$23,582
Art	\$5,765
Binders	\$56,923
Bookcases	\$24,157
Chairs	\$85,231
Copiers	\$37,260
Envelopes	\$4,637
Fasteners	\$778
Furnishings	\$15,254



Sub-Category	Sales	Maximum	Minimum
Accessories	\$45,033	\$2,310	\$3
Appliances	\$34,188	\$2,575	\$2
Art	\$7,486	\$289	\$2
Binders	\$53,498	\$4,355	\$1
Bookcases	\$43,819	\$4,405	\$35
Chairs	\$96,261	\$4,415	\$48
Copiers	\$53,219	\$11,200	\$480
Envelopes	\$4,376	\$362	\$2
Fasteners	\$820	\$41	\$1
Furnishings	\$29,071	\$1,049	\$3
Labels	\$2,603	\$122	\$3
Machines	\$66,106	\$9,100	\$13
Paper	\$20,173	\$448	\$3
Phones	\$100,615	\$4,549	\$3
Storage	\$71,613	\$2,934	\$8
Supplies	\$10,760	\$4,664	\$3
Tables	\$39,140	\$2,065	\$27

