

Home

Revenue

Ranking

SUMMARY

REVENUE

\$1,10,68,637

ORDERS

30,263

ATP

\$365.75

Date

25-02-2019

19-07-2020

Analyze Report

SALES DASHBOARD



REVENUE

\$1,79,09,232



ORDERS

52,560

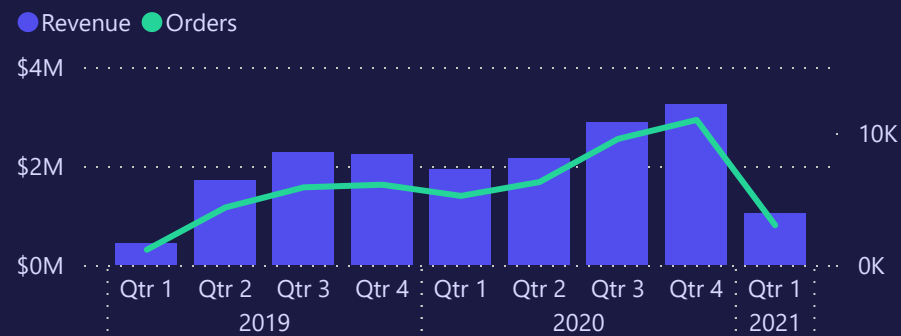


ATP

\$340.74



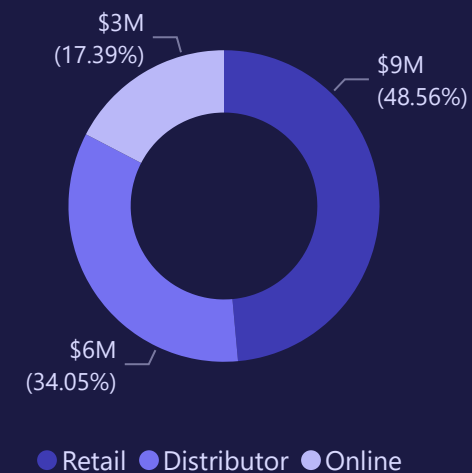
Revenue and Orders by Year and Quarter



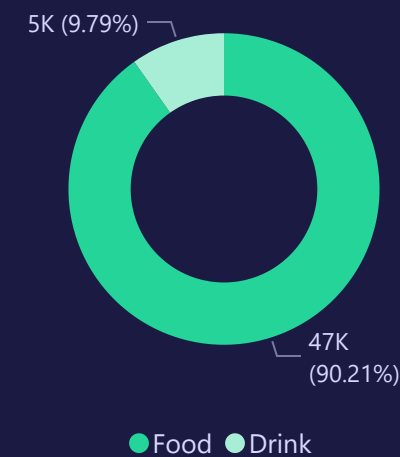
Revenue by ProductGroup



Revenue by Channel



Orders by ProductCategory



Supervisor	Revenue	Orders	ATP
Diego Araujo	\$63,15,114	15,471	\$408.19
Carla Ferreira	\$47,07,403	9,570	\$491.89
Leonardo Cardoso	\$16,07,712	5,901	\$272.45
Emily Rocha	\$15,60,528	4,368	\$357.26
Isabella Sousa	\$8,70,302	1,772	\$491.14
Gustavo Barros	\$6,64,172	2,497	\$265.99
Juliana Gomes	\$26,05,400	8,000	\$262.17
Total	\$1,79,09,232	52,560	\$340.74



RANKING



REVENUE TOP 3

\$1,04,56,021



ORDERS TOP 3

26,382



ATP TOP 3

\$396.33



The best Salesperson in this period is **Carla Ferreira**, with **9,570** orders and **\$47,07,403** in Revenue.



2nd

Julio Lima
\$33,01,482
18.4%



1st

Carla Ferreira
\$47,07,403
26.3%



3rd

Gustavo Gomes
\$24,47,136
13.7%



#	URL	Salesperson	Revenue	%
4		Felipe Goncalves	\$16,76,337	9.4%
5		Leonardo Cardoso	\$16,07,712	9.0%
6		Isabella Sousa	\$8,70,302	4.9%
7		Kaua Araujo	\$8,21,425	4.6%
8		Mateus Costa	\$7,85,241	4.4%
9		Gustavo Barros	\$6,64,172	3.7%
10		Julia Silva	\$6,52,073	3.6%
11		Estevan Souza	\$3,49,897	2.0%
12		Julieta Gomes	\$26,054	0.1%

