

Start Date

All

Week #

All

Show Unit

All

Services

Multiple selections

Total Liquidation

\$56.95M

Variable - Overtime

\$1.39M

Variable - Freelancers

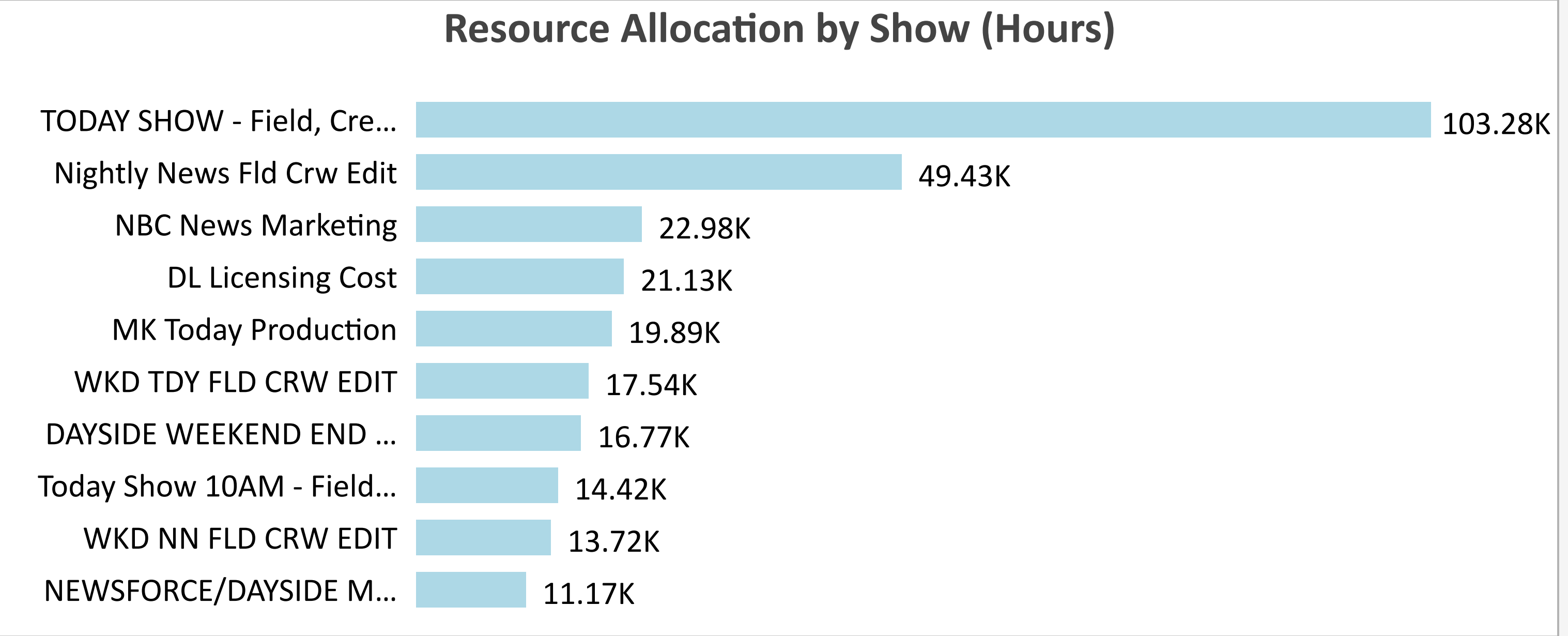
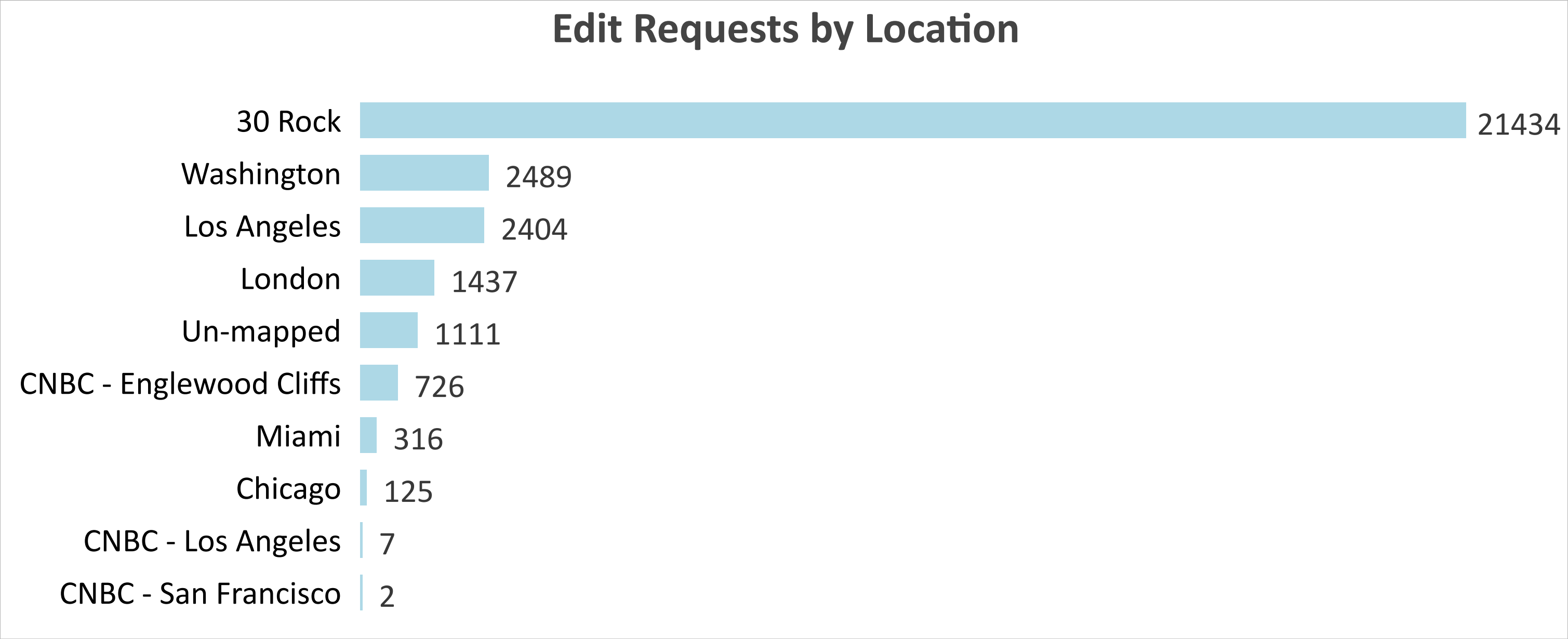
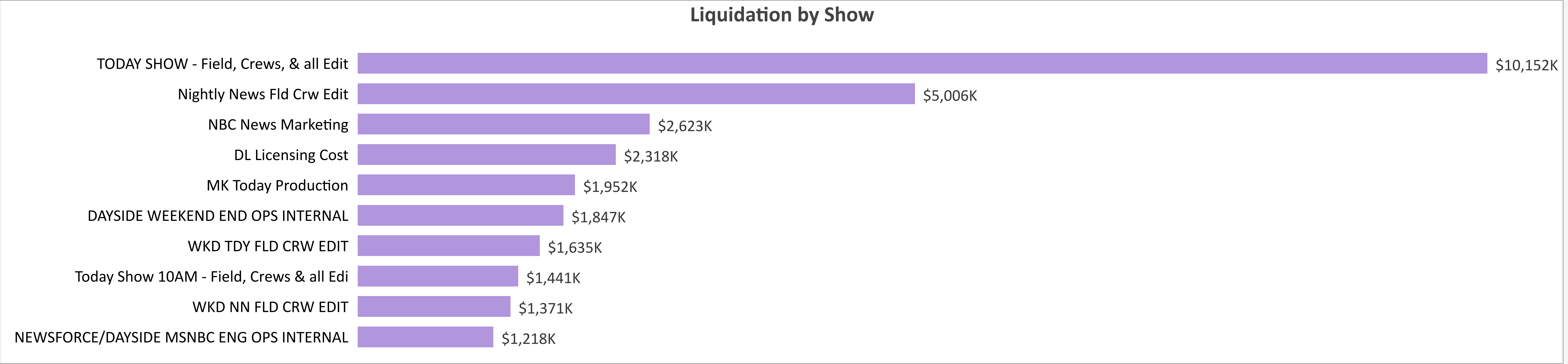
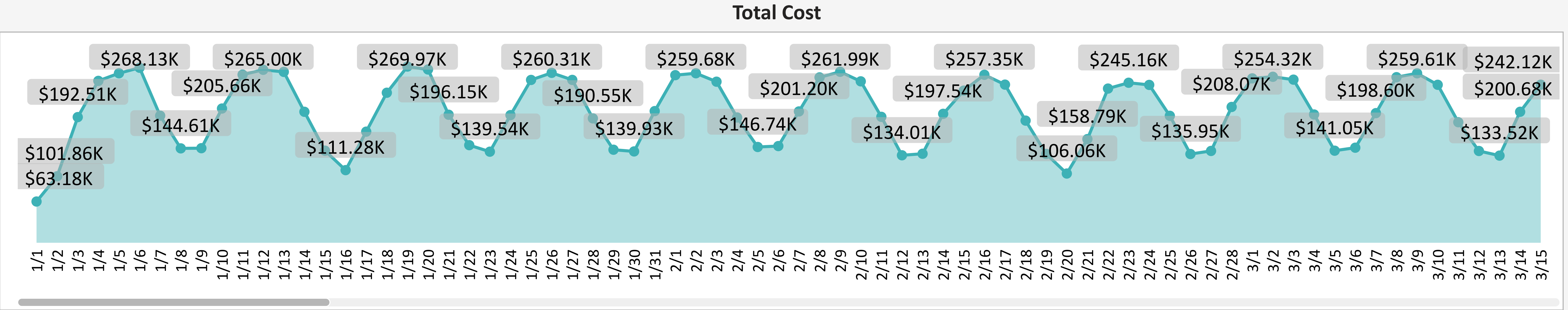
\$24.42M

Avg Cost by Edit

\$591.81

Avg Cost by Request

\$1.08K



Start Date

All

Week #

All

Show Unit

All

Services

Multiple selections

Request ID/Assignment Description	Slug	Producer	Correspondent			Request	Resources
Request ID	Slug	Producer	Correspondent	# of Edits	Avg Cost Per Edit	Total Cost	
Un-mapped	Un-mapped			7357	\$769.49	\$5,661,114.71	
Un-mapped	Page 2 VOs	Calabretta, Jason (NBCUniversal)	Holt, Lester	4872	\$788.98	\$3,843,916.97	
Un-mapped	vos and teases	Patel, Kinjal (NBCUniversal)	Holt, Lester	3214	\$799.11	\$2,568,335.06	
Un-mapped	NN VO's and Teases	Patel, Kinjal (NBCUniversal)	Holt, Lester	2705	\$788.93	\$2,134,060.09	
Un-mapped	NN VO's and Teases	Frick Alofs, Noah (Contractor-NBCUniversal)	Holt, Lester	2436	\$793.69	\$1,933,427.46	
OVERNIGHT	Un-mapped			2397	\$672.42	\$1,611,790.23	
Un-mapped	Squawk on the Street	Dorr, Brian (NBCUniversal)		1469	\$807.83	\$1,186,708.86	
Un-mapped	TechCheck	Dorr, Brian (NBCUniversal)		1408	\$809.18	\$1,139,322.43	
Un-mapped	vos and teases	Nutkis, Melanie (NBCUniversal)	Holt, Lester	1378	\$783.64	\$1,079,856.15	
Un-mapped	Squawk Pod	Kramer, Katie (NBCUniversal)		1269	\$814.19	\$1,033,202.90	
Un-mapped	NN Vos and Teases	Patel, Kinjal (NBCUniversal)	Holt, Lester	1226	\$800.39	\$981,272.80	
OVERNIGHT	Page 2 VOs	Calabretta, Jason (NBCUniversal)	Holt, Lester	1341	\$667.52	\$895,145.95	
Un-mapped	Informe CNBC	Jacqueline, Mata (NBCUniversal)		963	\$809.76	\$779,802.86	
Un-mapped	vos and teases	Limes, Cameron (NBCUniversal)	Holt, Lester	936	\$799.96	\$748,763.91	
cvg-sb	Un-mapped			945	\$764.19	\$722,161.80	
OVERNIGHT	vos and teases	Patel, Kinjal (NBCUniversal)	Holt, Lester	947	\$663.57	\$628,404.53	
Un-mapped	NN VO's and Teases	Wei, Samantha (NBCUniversal)	Holt, Lester	739	\$806.01	\$595,641.64	
Un-mapped	Squawk on the Street 9-11	Dorr, Brian (NBCUniversal)		735	\$798.01	\$586,540.63	
Un-mapped	Page 2 VO's	Calabretta, Jason (NBCUniversal)	Holt, Lester	729	\$795.57	\$579,972.29	





Request ID	Slug	Producer	Correspondent	# of Edits	Avg Cost Per Edit	Total Cost
Un-mapped	Un-mapped			32932	\$610.48	\$20,104,483.68
Un-mapped	Page 2 VOs	Calabretta, Jason (NBCUniversal)	Holt, Lester	19086	\$616.73	\$11,770,857.21
Un-mapped	vos and teases	Patel, Kinjal (NBCUniversal)	Holt, Lester	13303	\$607.91	\$8,087,072.58
Un-mapped	NN VO's and Teases	Frick Alofs, Noah (Contractor-NBCUniversal)	Holt, Lester	8817	\$690.02	\$6,083,909.31
Un-mapped	NN VO's and Teases	Patel, Kinjal (NBCUniversal)	Holt, Lester	9129	\$661.05	\$6,034,752.78
Un-mapped	Squawk on the Street	Dorr, Brian (NBCUniversal)		7177	\$544.73	\$3,909,499.37
Un-mapped	TechCheck	Dorr, Brian (NBCUniversal)		6887	\$544.73	\$3,751,588.19
Un-mapped	Squawk Pod	Kramer, Katie (NBCUniversal)		6068	\$556.82	\$3,378,811.61
Un-mapped	vos and teases	Nutkis, Melanie (NBCUniversal)	Holt, Lester	5085	\$639.88	\$3,253,794.56
Un-mapped	NN Vos and Teases	Patel, Kinjal (NBCUniversal)	Holt, Lester	4650	\$655.38	\$3,047,523.61
Un-mapped	Informe CNBC	Jacqueline, Mata (NBCUniversal)		4748	\$545.22	\$2,588,718.03
Un-mapped	vos and teases	Limes, Cameron (NBCUniversal)	Holt, Lester	4303	\$540.55	\$2,325,968.43
Un-mapped	Squawk on the Street 9-11	Dorr, Brian (NBCUniversal)		3451	\$559.11	\$1,929,484.12
Un-mapped	NN VO's and Teases	Wei, Samantha (NBCUniversal)	Holt, Lester	2759	\$693.54	\$1,913,463.50
Un-mapped	Squawk on the Street 3rd Hour	Dorr, Brian (NBCUniversal)		3434	\$555.61	\$1,907,977.60
Un-mapped	Superfood Friday	Clark, Haley (NBCUniversal)		2364	\$693.12	\$1,638,541.16
OVERNIGHT	Un-mapped			2398	\$672.34	\$1,612,265.04
Un-mapped	Page 2 VO's	Calabretta, Jason (NBCUniversal)	Holt, Lester	2431	\$659.76	\$1,603,880.12
Un-mapped	download	Lee, Christina (NBCUniversal)		2211	\$710.65	\$1,571,241.99



Resource Name	# of Edits	Avg Cost Per Edit	Total Cost
WILLIAM ANGELUCCI	938	\$1,087.98	\$1,020,526.90
DEREK DEBOWSKI	968	\$956.62	\$926,003.96
CARLOS HUAZANO	818	\$1,101.44	\$900,978.04
MARK RINGO	804	\$1,083.40	\$871,055.94
ROBERT LAPP	708	\$1,222.88	\$865,801.44
CHARLES OLMSTEAD	683	\$1,225.55	\$837,048.49
RAY FARMER	719	\$1,163.84	\$836,799.79
JAMES RIGGS	810	\$1,028.96	\$833,459.77
RAMON LUPERCIO-GUTIERREZ	858	\$971.07	\$833,175.07
CESAR GONZALEZ	646	\$1,281.50	\$827,848.16
CHARLES FOSTER	699	\$1,156.44	\$808,354.19
JOSEPH VASQUEZ	745	\$1,084.60	\$808,029.93
TRACY REEVES	688	\$1,171.15	\$805,748.84
ABRAHAM VILLELA	725	\$1,082.37	\$784,719.64
ANTHONY RUTANASHOODECH	852	\$918.92	\$782,917.14
SAMUEL WINSLADE	785	\$988.10	\$775,654.79
MICHAEL GEMELLI	684	\$1,132.68	\$774,753.51
GUY HERNANDEZ	714	\$1,083.96	\$773,944.50
SCOTT KILIAN	789	\$965.90	\$762,093.27
DAVID EMANUELE	641	\$1,185.41	\$759,845.22
STEVEN LIGTELYN	811	\$935.83	\$758,955.97
DAVID NECOCHEA	686	\$1,102.78	\$756,508.28
ANTHONY MCGOWAN	821	\$920.33	\$755,588.36