

\$10.23M

Revenue

\$104.45

Average of adr

367.89K

Total Nights

25.80%

Average of Discount

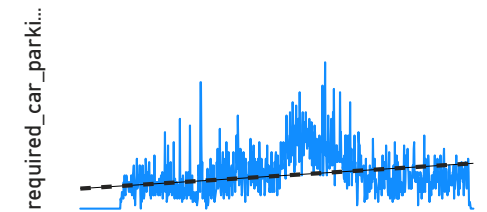
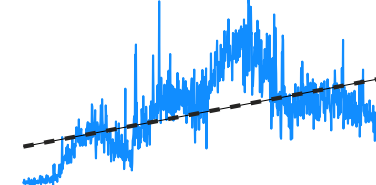
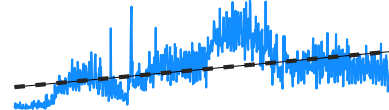
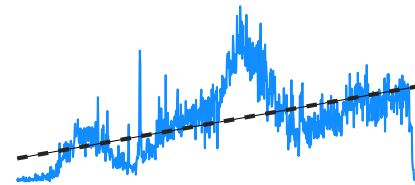
8.69K

Car spaces

reservation_status_date

20-01-2017

14-09-2020



country

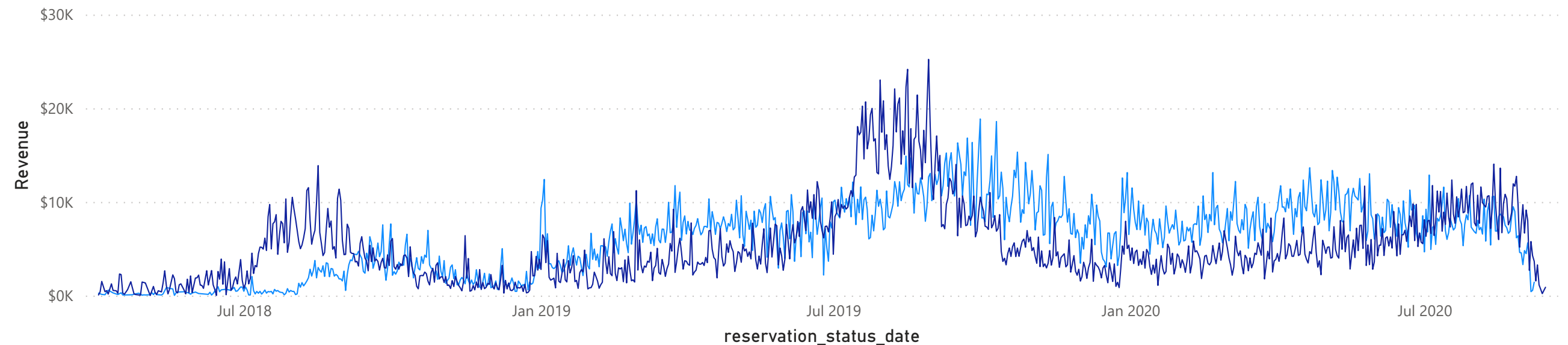
All

hotel

All

Revenue by reservation_status_date and hotel

hotel ● City Hotel ● Resort Hotel



Year	Revenue	required_car_parking_spaces
2019	\$54,90,161.4554999284	5,161.00
City Hotel	\$30,35,949.0134999841	1,384.00
Resort Hotel	\$24,54,212.4419999877	3,777.00
2020	\$35,12,222.1254999046	2,248.00
City Hotel	\$20,23,758.2834999708	532.00
Resort Hotel	\$14,88,463.8420000097	1,716.00
2018	\$12,28,662.3365000114	1,283.00
Resort Hotel	\$8,02,819.8414999963	1,098.00
City Hotel	\$4,25,842.4949999924	185.00
Total	\$1,02,31,045.917499844	8,692.00

Revenue by hotel

