

HEART DISEASE DASHBOARD

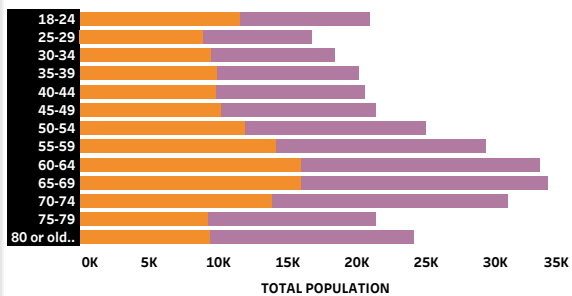
SEX
All

HEART DISEASE
All

HEALTH
All

SEX
Female
Male


AGE DISTRIBUTION



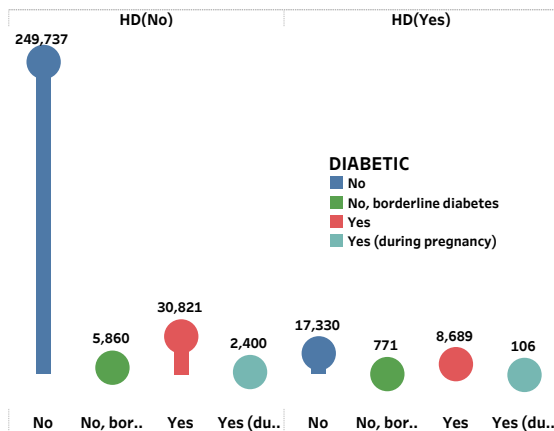
WALKING DIFFICULTY

Diff Walking	Sex	
	Female	Male
No	139,331	133,825
Yes	25,800	16,758

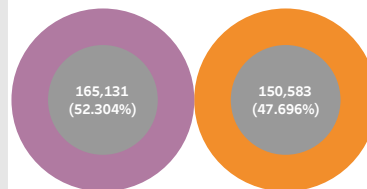
STROKE



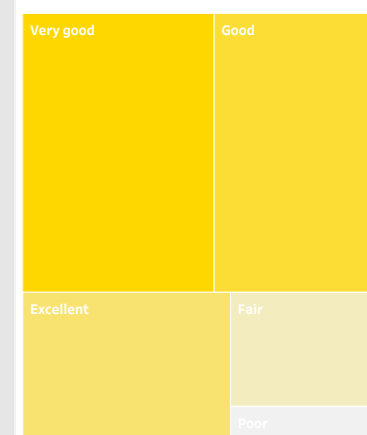
DIABETES



GENDER DISTRIBUTION



GENERAL HEALTH



Story 1

INTRODUCTION I'LL KEEP IT SIMPLE !!!!!!!	INSPIRATION AND DATASET	AGE DISTRIBUTION BASED ON GENDER	GENDER DISTRIBUTION ACROSS DATASET	DIABETES	G.
---	----------------------------	-------------------------------------	---------------------------------------	----------	----

HEART DISEASE ANALYSIS FOR PREDICTION

DATA VISUALIZATION WORKBOOK PRESENTATION BY AJAY RAJ SINGH

IN ASSOCIATION WITH
SAINT PETER’S UNIVERSITY

Story 1

INTRODUCTION I'LL KEEP IT SIMPLE !!!!!!!	INSPIRATION AND DATASET	AGE DISTRIBUTION BASED ON GENDER	GENDER DISTRIBUTION ACROSS DATASET	DIABETES	G. .
---	----------------------------	-------------------------------------	---------------------------------------	----------	---------

ENCOUNTERING THE PROBLEM?

CENTER FOR DISEASE CONTROL AND
PREVENTION

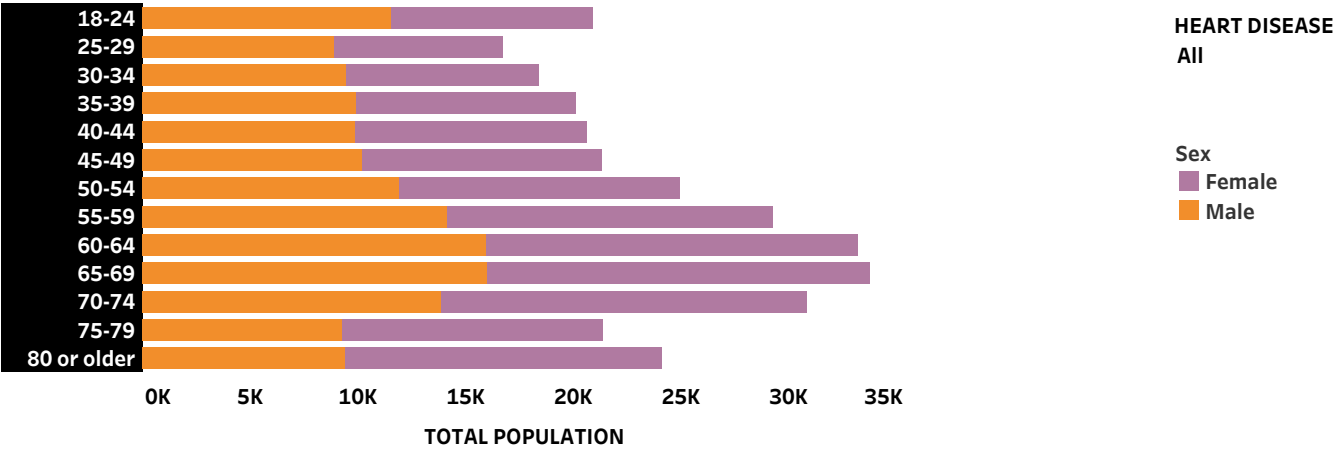
WHAT VARIABLES??

WHY THESE VARIABLES??

HOW WILL IT HELP???

Story 1

INTRODUCTION I'LL KEEP IT SIMPLE !!!!!!!	INSPIRATION AND DATASET	AGE DISTRIBUTION BASED ON GENDER	GENDER DISTRIBUTION ACROSS DATASET	DIABETES	G.
---	----------------------------	-------------------------------------	---------------------------------------	----------	----

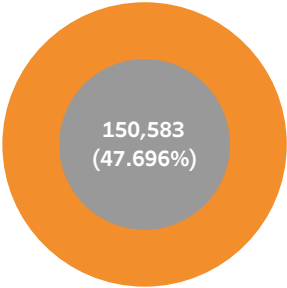
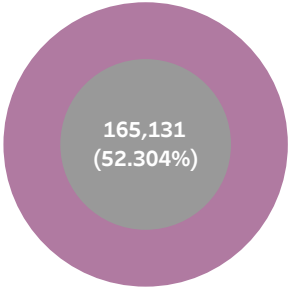


We analyzed the dataset to understand the distribution of male and female populations across various age groups, aiming to assess variability. Our findings indicate that all variables have ample data aligned in a balanced manner, mitigating the risk of bias in predictions.

Story 1

INSPIRATION AND DATASET	AGE DISTRIBUTION BASED ON GENDER	GENDER DISTRIBUTION ACROSS DATASET	DIABETES	GENERAL HEALTH	S ..
----------------------------	-------------------------------------	---------------------------------------	----------	----------------	---------

The distribution analysis highlighted that the acquired dataset exhibits a roughly equivalent distribution between male and female populations.



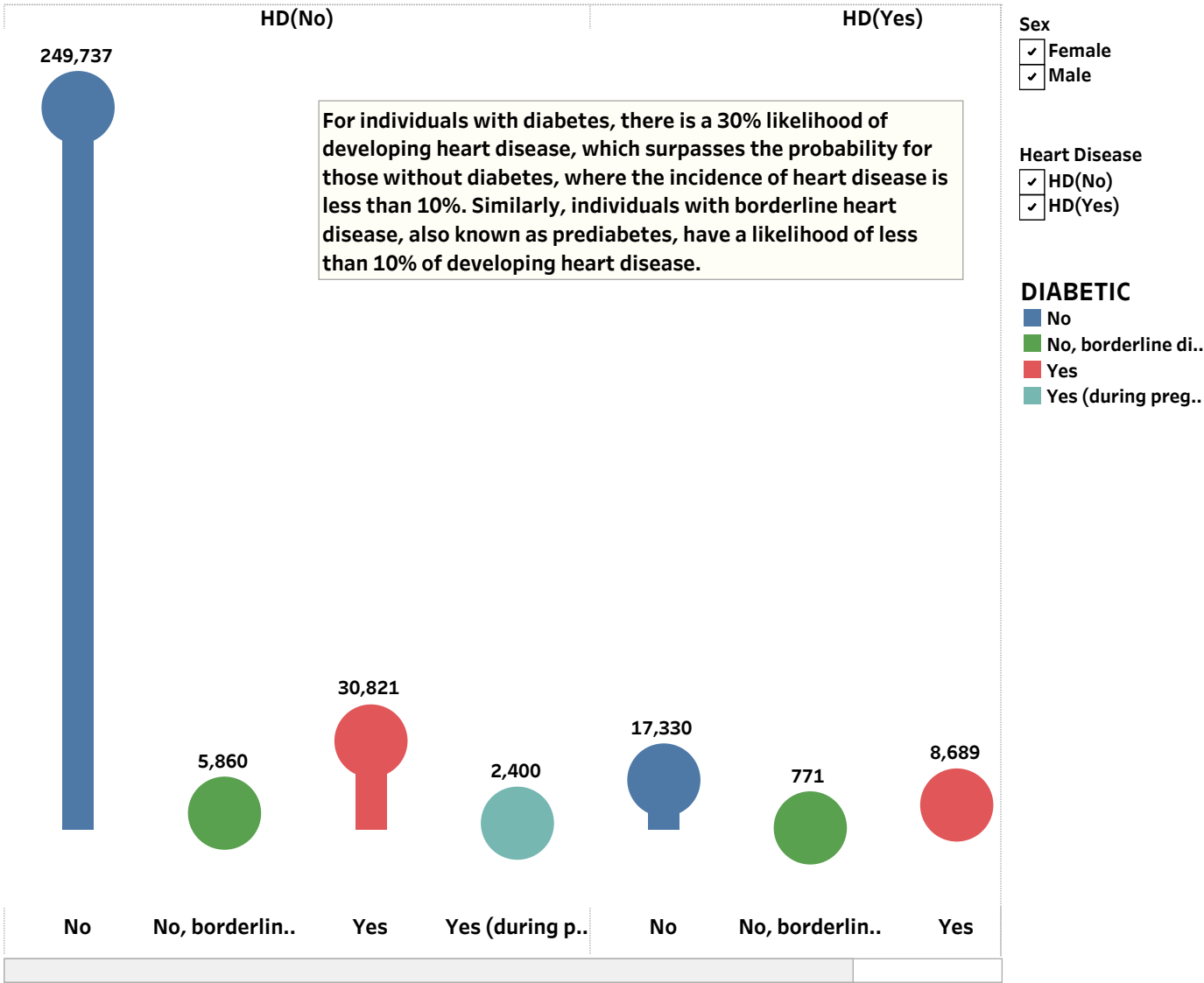
- Gen Health
- ☒ Excellent
 - ☒ Fair
 - ☒ Good
 - ☒ Poor
 - ☒ Very good

- Heart Disease
- ☒ HD(No)
 - ☒ HD(Yes)

- Sex
- ☒ Female
 - ☒ Male


Story 1

AGE DISTRIBUTION BASED ON GENDER	GENDER DISTRIBUTION ACROSS DATASET	DIABETES	GENERAL HEALTH	STROKE	H
					..



Story 1

A.	GENDER DISTRIBUTION ACROSS DATASET	DIABETES	GENERAL HEALTH	STROKE	HOW YOU WALKIN???
----	---------------------------------------	----------	----------------	--------	-------------------



The revelation that individuals with heart disease predominantly reported feeling 'good' or 'fair', outnumbering those who felt 'very good' by threefold, is illuminating. It underscores the potential significance of one's subjective feelings in determining the likelihood of heart disease.

Sex

☒ Female

☒ Male

Heart Disease

☒ HD(No)

☒ HD(Yes)

Story 1

A.	GENDER DISTRIBUTION ACROSS DATASET	DIABETES	GENERAL HEALTH	STROKE	HOW YOU WALKIN???
----	---------------------------------------	----------	----------------	--------	-------------------

160K



150K



140K

130K

120K

110K

100K

90K

80K

70K

60K

50K

40K

30K

20K

10K

0K

No

Yes

About one-third of the population who had a stroke also had heart disease, indicating that if someone has experienced a stroke, their likelihood of having heart disease is three times higher compared to those who haven't had a stroke, with the latter standing at less than 8%.

HEART DISEASE



HD(No)



HD(Yes)

SEX



Female



Male

Story 1

A.	GENDER DISTRIBUTION ACROSS DATASET	DIABETES	GENERAL HEALTH	STROKE	HOW YOU WALKIN???
----	---------------------------------------	----------	----------------	--------	-------------------

	Sex	
Diff Walking	Female	Male
No	139,331	133,825
Yes	25,800	16,758

- Sex
- ☒ Female
 - ☒ Male

- Heart Disease
- ☒ HD(No)
 - ☒ HD(Yes)

Females with heart disease are having more difficulty in walking in comparison to Male population.