



Current Month Transactions

\$18,325✓

Goal: \$17,339 (+5.69%)

Current Month Profit

\$71,682✓

Goal: \$67,872 (+5.61%)

Current Month Returns

\$496!

Goal: 482 (-2.9%)

Product Brand Total Transactions Total Profit Profit Margin Return Rate

BBB Best	\$5,254	\$19,375	62.10%	0.90%
Best Choice	\$6,000	\$25,901	60.60%	0.84%
Better	\$4,073	\$13,193	61.14%	1.04%
Big Time	\$5,797	\$23,710	60.26%	0.97%
Bravo	\$3,689	\$16,322	59.01%	0.85%
Carlson	\$3,724	\$15,266	61.09%	1.08%
Carrington	\$5,622	\$21,468	59.52%	0.89%
CDR	\$4,574	\$18,008	59.03%	1.00%
Cormorant	\$5,382	\$22,502	61.52%	0.90%
Denny	\$5,223	\$23,050	58.07%	0.91%
Ebony	\$7,685	\$29,749	59.82%	0.95%
Fast	\$6,188	\$24,747	61.05%	1.09%
Fort West	\$6,175	\$23,951	59.79%	0.92%
Golden	\$5,218	\$19,403	58.71%	0.91%
Hermanos	\$8,071	\$33,167	58.54%	1.11%
High Quality	\$5,323	\$24,008	60.00%	1.03%
High Top	\$7,153	\$28,503	60.39%	1.01%
Horatio	\$6,121	\$25,589	58.44%	1.25%
Imagine	\$5,225	\$21,742	61.51%	0.98%
Just Right	\$3,906	\$14,249	59.54%	0.87%
Landslide	\$4,951	\$15,987	58.63%	0.97%
Nationeel	\$6,499	\$27,446	60.47%	1.11%
PigTail	\$5,180	\$17,338	60.68%	0.96%
Plato	\$4,912	\$18,503	63.55%	1.04%
Pleasant	\$3,757	\$14,966	60.19%	0.98%
Total	\$1,67,616	\$6,61,159	59.93%	0.99%

Total Revenue by Country/Region



\$0M (6.1%)

\$0M (27.14%)

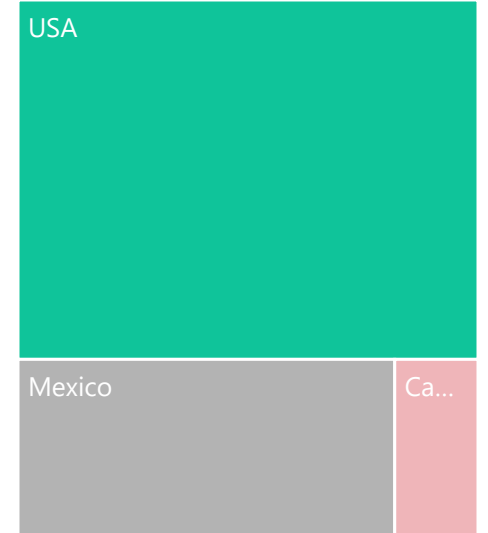
\$1M (66.76%)

Country/Region

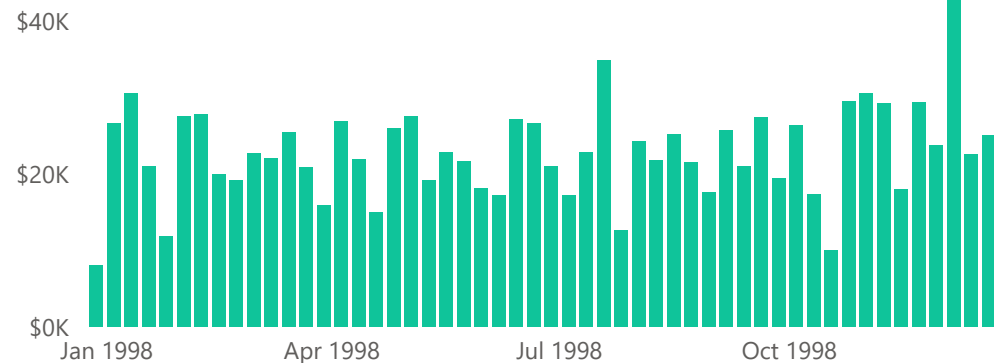
USA

Mexico

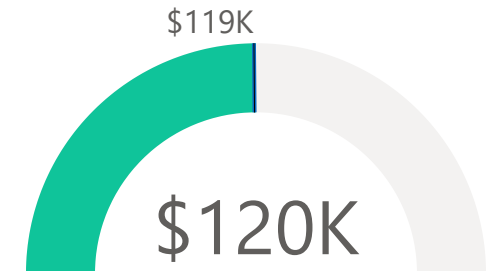
Canada




Weekly Revenue Trending



Revenue vs. Target



 "Portland hits 1.000 sales in December." 