

Credit Card Transaction Report

Count

656K

Revenue

55M

Amount

45M

Total Interest

7.84M

Q4 Q3 Q2 Q1

Week_Start_Date

All

Enter...

Groce...

Bills

Fuel

Food

Travel

F

M

Card_Category Sum of Revenue Sum of Total_Trans_Amt Sum of Interest_Earned

Blue 46139398 36957875 64,95,887.74

Silver 5586332 4586746 8,12,081.28

Gold 2454072 2024078 3,73,784.16

Platinum 1135608 953314 1,61,629.05

Total 55315410 44522013 78,43,382.23

Revenue by Card Category

Blue 46M

Silver 6M

Gold 2M

Platinum 1M

Revenue by Use Chip

Swipe 35M

Chip 17M

Online 3M

Revenue by Exp Type

Bills 14M

Enter... 10M

Fuel 9M

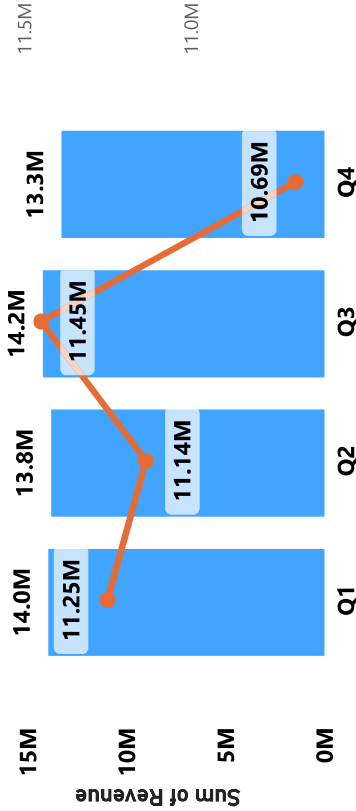
Groce... 9M

Food 8M

Travel 6M

Revenue and Sum of Total_Trans_Amt by Qtr

Sum of Revenue Sum of Total_Trans_Amt



Revenue by Education Level

Graduate 22M

High School 11M

Unknown 8M

Uneducated 8M

Post-Graduate 3M

Doctorate 2M

Revenue by Customer Job

Business... 17M

White-co... 10M

Selfempl... 8M

Govt 8M

Blue-collar 7M

Retirees 5M

Credit Card Transaction Report

Count

656K

Revenue

55M

Amount

45M

Total Interest

7.84M

M

30M

F

25M

Week_Start_Date

All

Silver

Blue

Gold

Platinum

Card_Category	Sum of Revenue	Sum of Total_Trans_Amt	Sum of Interest_Earned
---------------	----------------	------------------------	------------------------

Blue	46139398	36957875	64,95,887.74
------	----------	----------	--------------

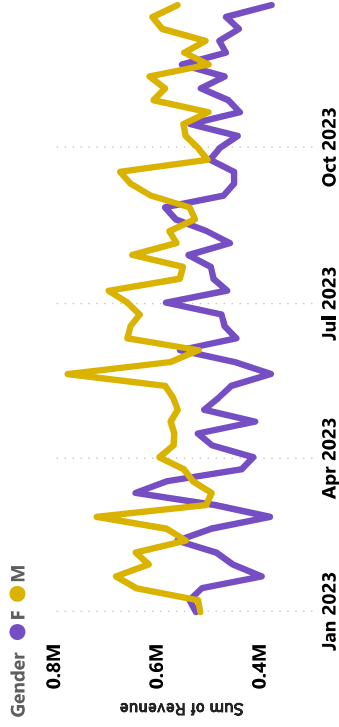
Silver	5586332	4586746	8,12,081.28
--------	---------	---------	-------------

Gold	2454072	2024078	3,73,784.16
------	---------	---------	-------------

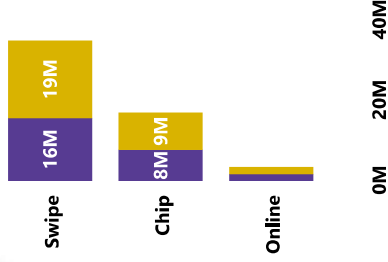
Platinum	1135608	953314	1,61,629.05
----------	---------	--------	-------------

Total	55315410	44522013	78,43,382.23
-------	----------	----------	--------------

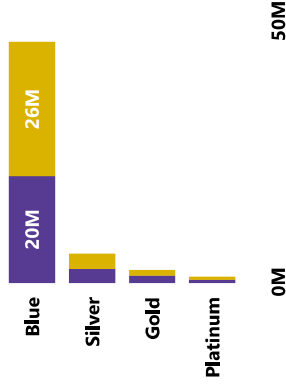
Revenue by Months



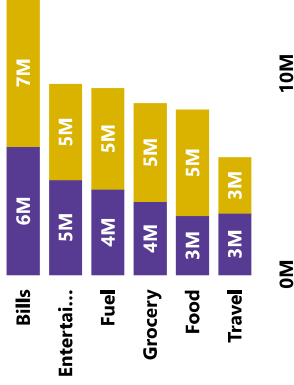
Revenue by Use Chip



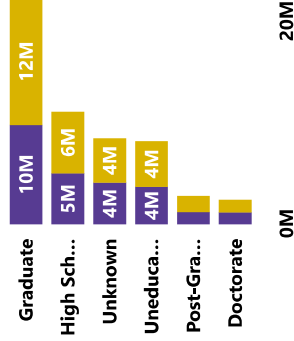
Revenue by Card Category



Revenue by Exp Type



Revenue by Education Level



Revenue by Customer Job

