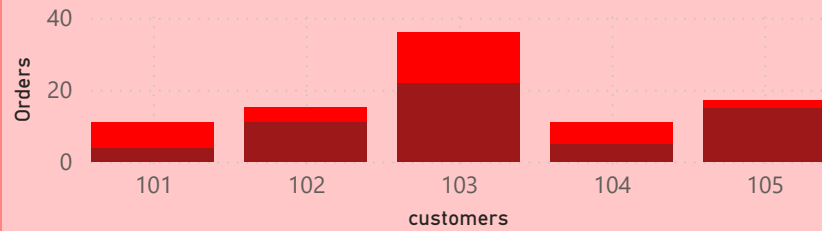


KAATHI ROLL ANALYSIS

veg and non veg rolls by customer

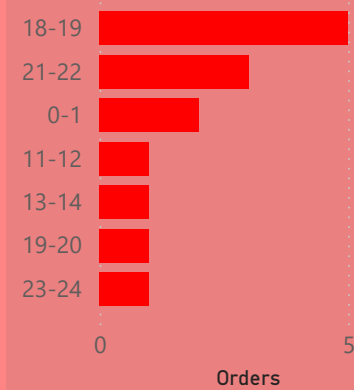
● Sum of n_veg ● Sum of veg rolls



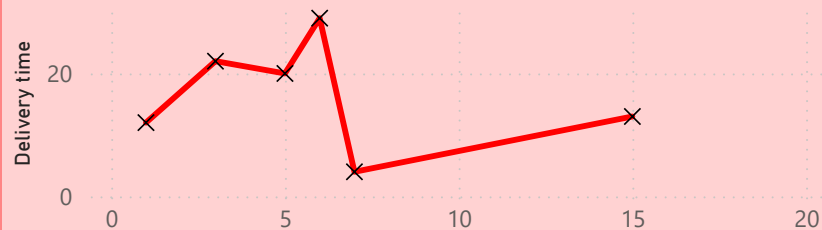
Rolls ordered per day

Year	Month	Day	rolls
2024	August	2	3
2024	August	4	3
2024	August	5	6
2024	August	6	28
2024	August	7	23
2024	August	9	16
2024	August	10	4
2024	August	11	7

Orders by Hourly



Delivery time by n_orders



14

total orders

2

orders with extras

4

total drivers

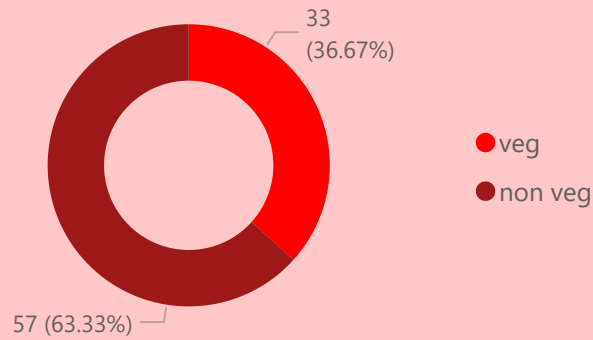
5

Total Customers

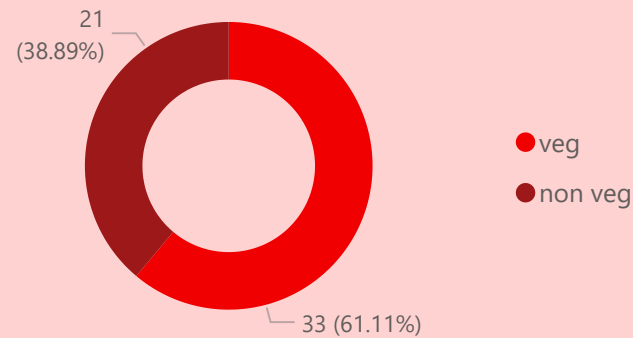
1

Total Cancellations

Total veg and non veg ordered



Total veg and non veg delivered



Driver Registration

Year	Month	Day	driver_id
2024	August	1	1
2024	August	2	2
2024	August	3	3
2024	August	5	4

driver_id delivery success rate

driver_id	delivery success rate
1	100.00
2	100.00
3	50.00

Max rolls delivered in an order



Average distance travelled

