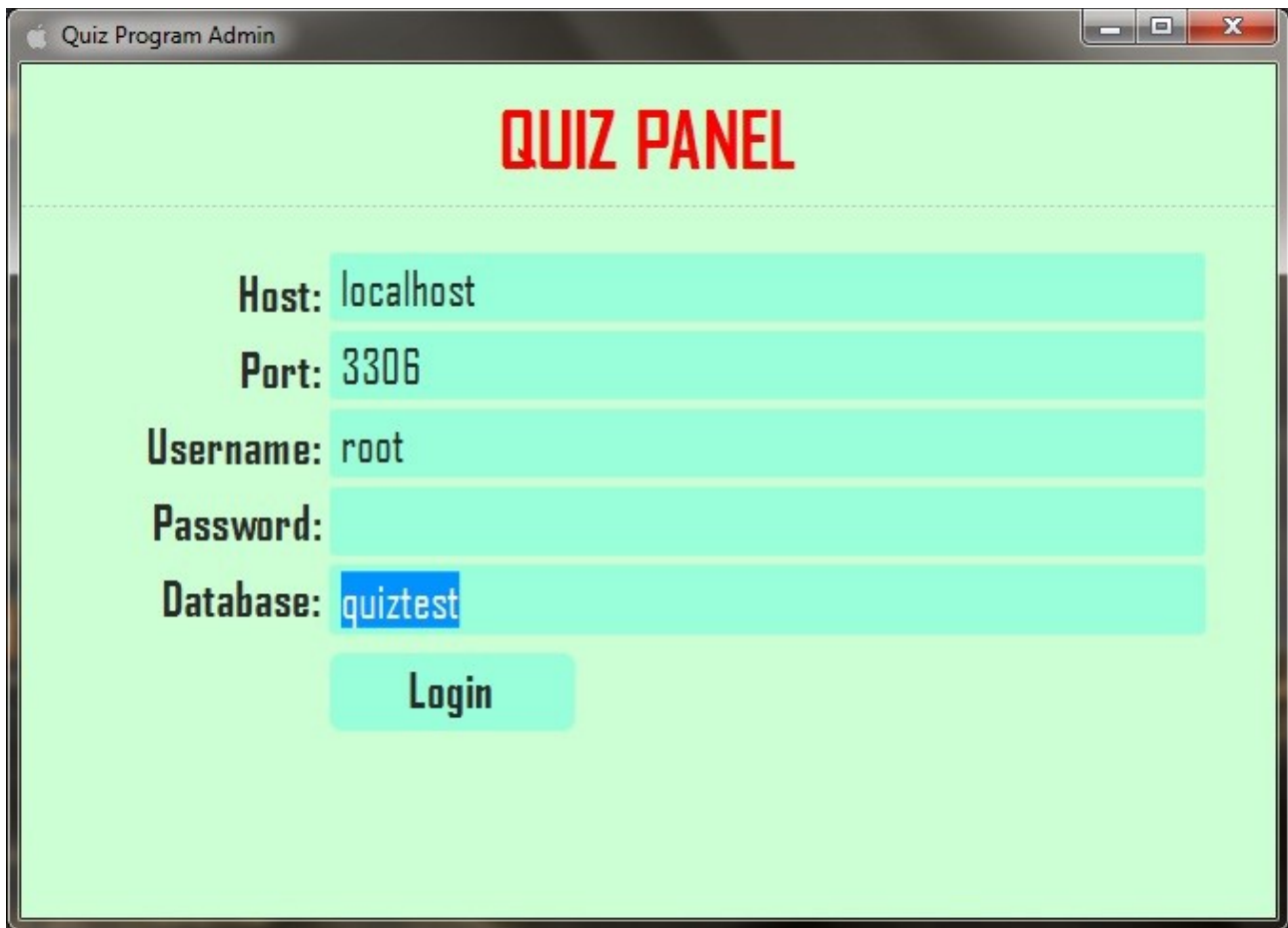


QUIZ PROGRAM



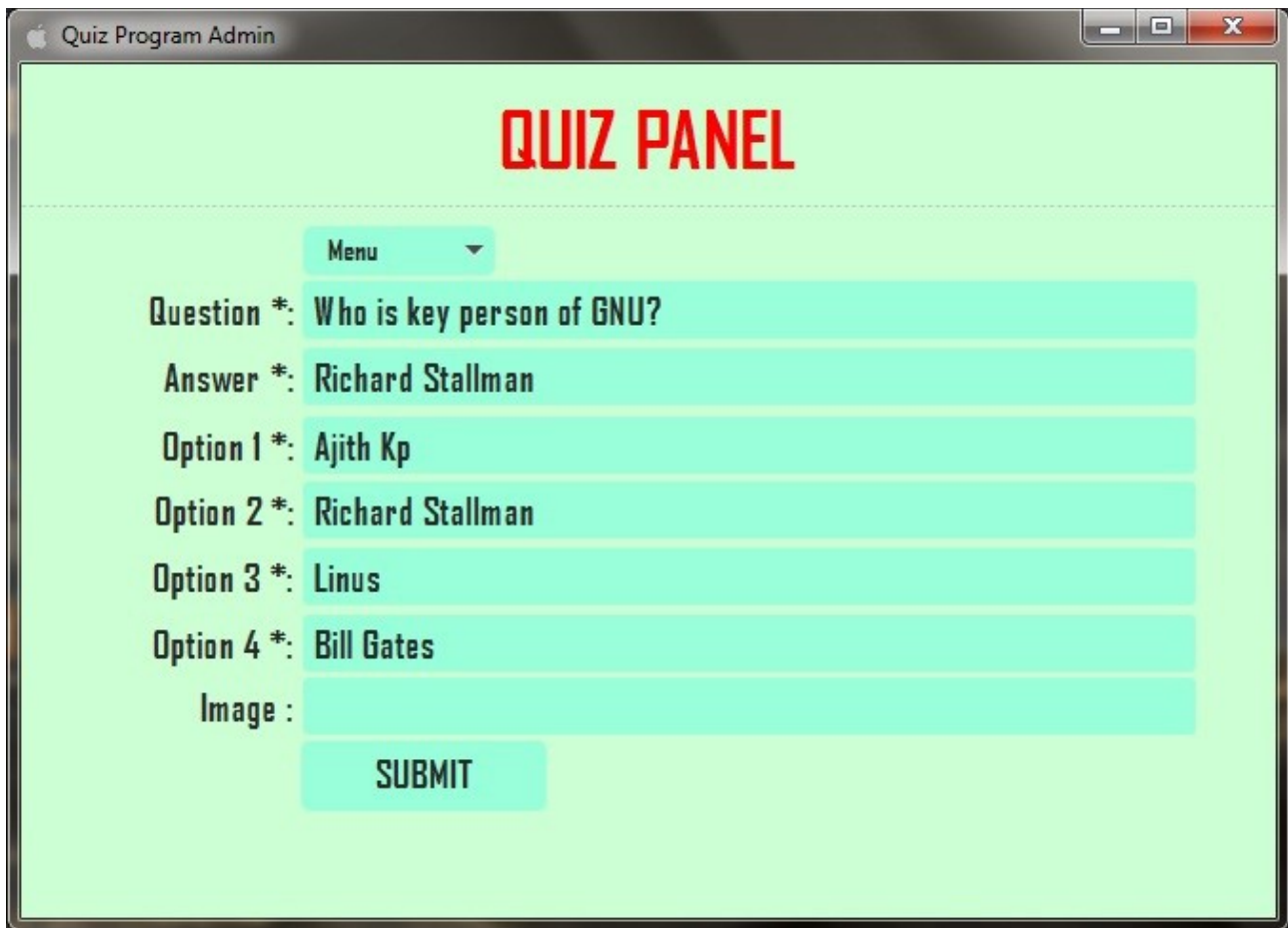
The screenshot shows a window titled "Quiz Program Admin" with a light green background. At the top, the text "QUIZ PANEL" is displayed in large, bold, red capital letters. Below this, there are five input fields for configuration: "Host:" with the value "localhost", "Port:" with the value "3306", "Username:" with the value "root", "Password:" which is empty, and "Database:" with the value "quiztest". The "Database:" field has a blue highlight on the text "quiztest". Below these fields is a light blue button labeled "Login".

Host:	localhost
Port:	3306
Username:	root
Password:	
Database:	quiztest

Login

Illustration 1: Screenshot of "QuizAdmin".

QUIZ PROGRAM



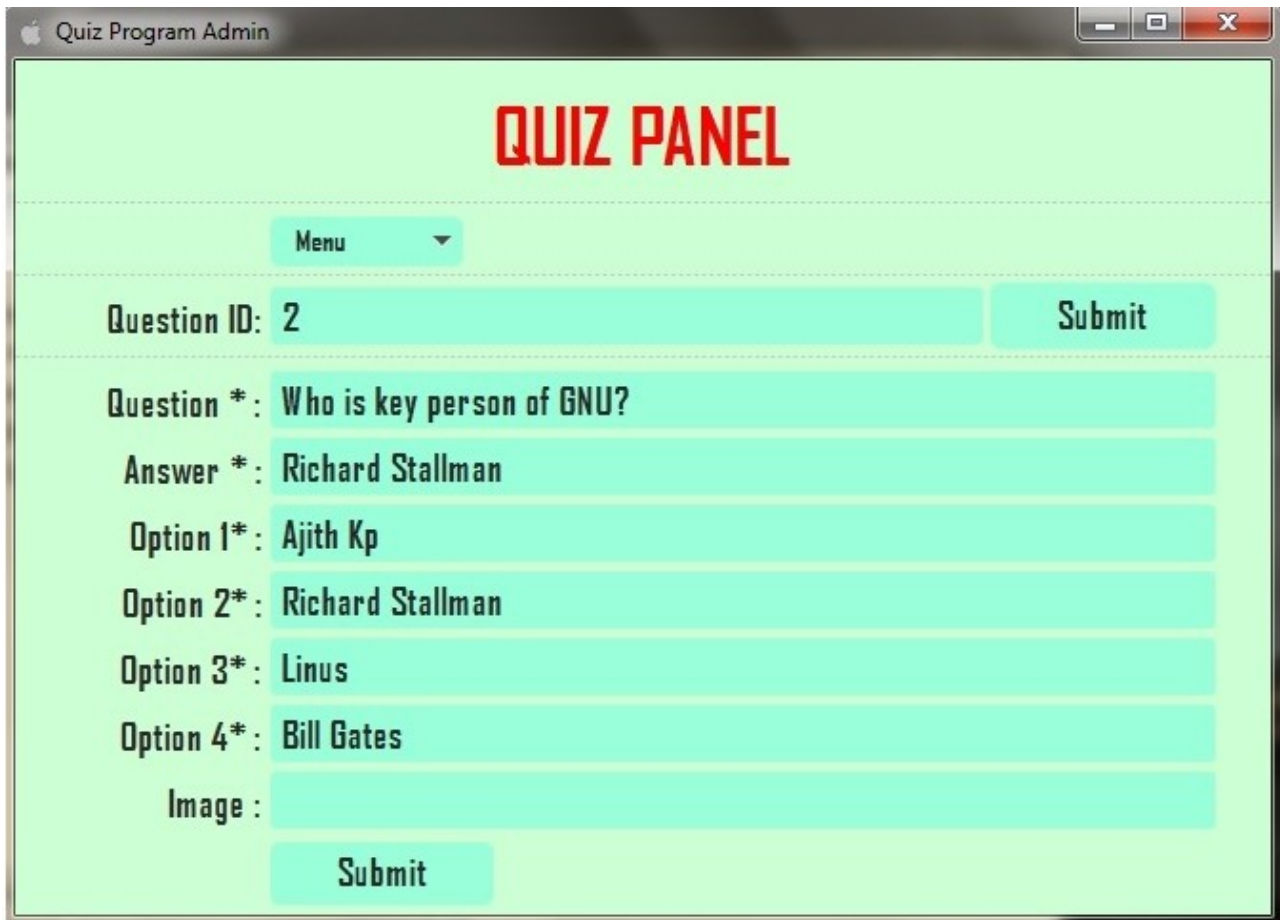
The screenshot shows a window titled "Quiz Program Admin" with a standard macOS-style title bar. The main content area has a light green background and is titled "QUIZ PANEL" in large red letters. Below the title, there is a "Menu" dropdown button. The quiz content is as follows:

Field	Value
Question *	Who is key person of GNU?
Answer *	Richard Stallman
Option 1 *	Ajith Kp
Option 2 *	Richard Stallman
Option 3 *	Linus
Option 4 *	Bill Gates
Image	

At the bottom of the form is a "SUBMIT" button.

Illustration 2: Screenshot of "QuizAdmin".

QUIZ PROGRAM



The screenshot shows a web application window titled "Quiz Program Admin". The main content area has a light green background and is titled "QUIZ PANEL" in large red letters. Below the title is a "Menu" dropdown button. The main form contains the following fields:

- Question ID:** 2
- Submit** button
- Question *:** Who is key person of GNU?
- Answer *:** Richard Stallman
- Option 1*:** Ajith Kp
- Option 2*:** Richard Stallman
- Option 3*:** Linus
- Option 4*:** Bill Gates
- Image:** (empty field)
- Submit** button

Illustration 3: Screenshot of "QuizAdmin".

QUIZ PROGRAM

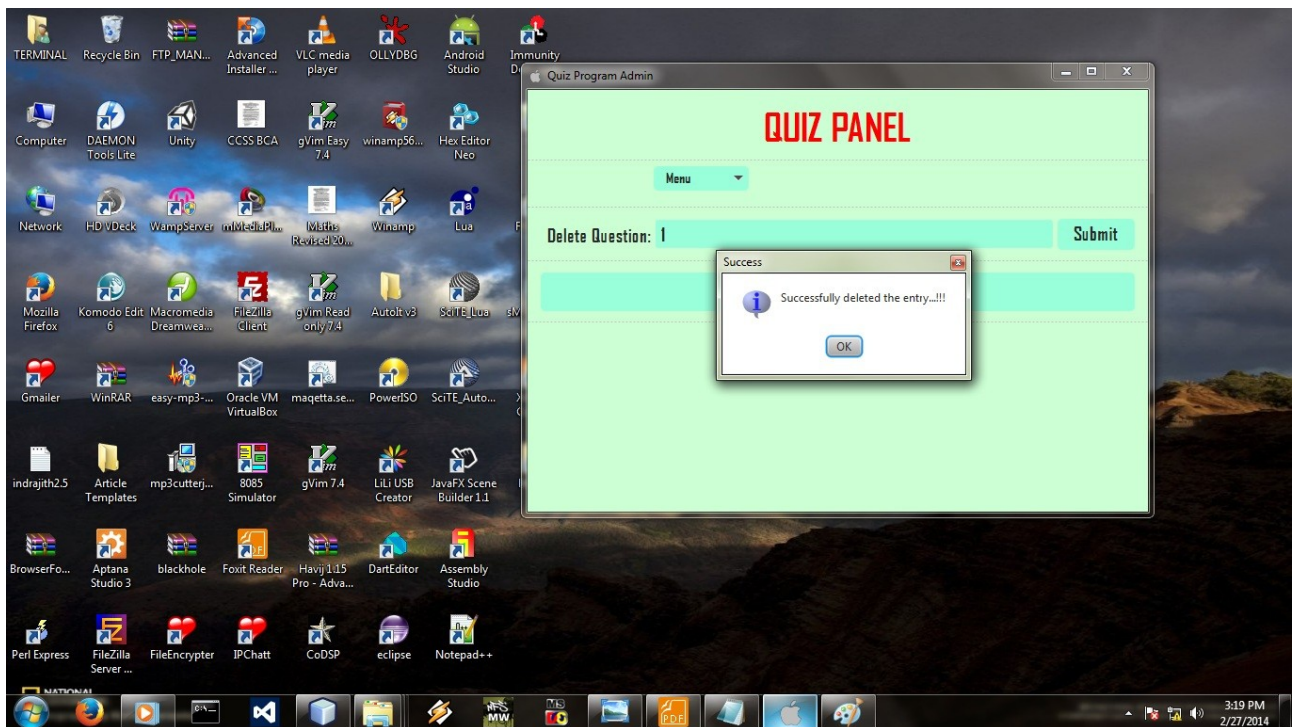
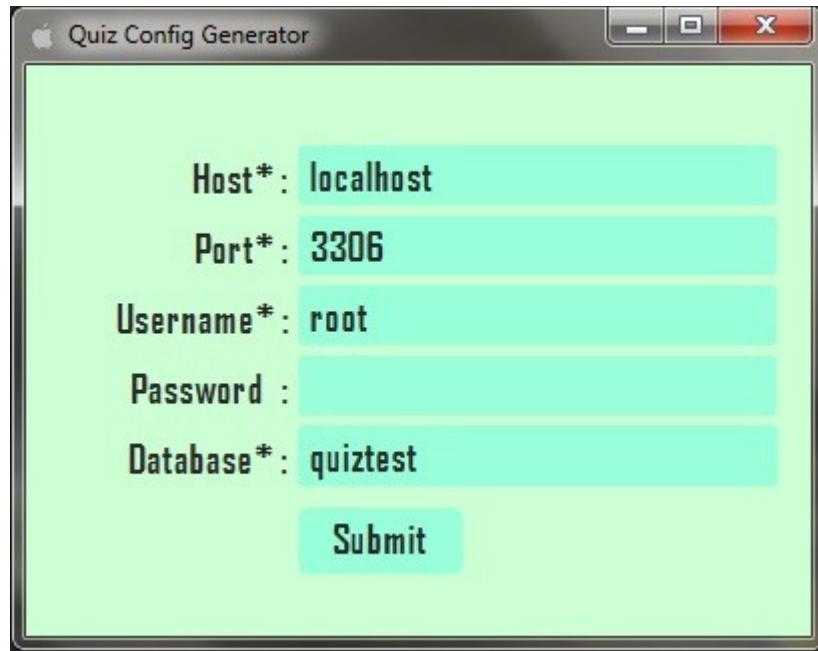


Illustration 4: Screenshot of “QuizAdmin”.

QUIZ PROGRAM

A screenshot of a macOS-style application window titled "Quiz Config Generator". The window has a light green background and a dark gray title bar with standard window controls (minimize, maximize, close). Inside the window, there are five text input fields with labels to their left: "Host*:" with the value "localhost", "Port*:" with the value "3306", "Username*:" with the value "root", "Password:" which is empty, and "Database*:" with the value "quiztest". Below these fields is a light blue "Submit" button.

Host*: localhost

Port*: 3306

Username*: root

Password :

Database*: quiztest

Submit

Illustration 5: Screenshot of “QuizConfigGenerator”.

Text 1: Screenshot of “QuizConfigGenerator”.

QUIZ PROGRAM

KeyBoard Shortcuts

- **Ctrl + I** : To view the closed image again.
- **Ctrl + S** : To view the score live.
- **Ctrl + F** : If you finished the quiz, you can your score.

How to Use

You can submit your anser by pressing the “*Apple Button*” or skip the question by pressing “*Next*” or “*Previous*” button.



Illustration 6: Screenshot of: "QuizProgram"

QUIZ PROGRAM

Time Left: 29:55

Question Number: 1

Who is key person of GNU?

☐ **Ajith Kp**

☐ **Linus**

☐ **Richard Stallman**

☐ **Bill Gates**

Previous



Next

Illustration 7: Screenshot of: "QuizProgram"

QUIZ PROGRAM

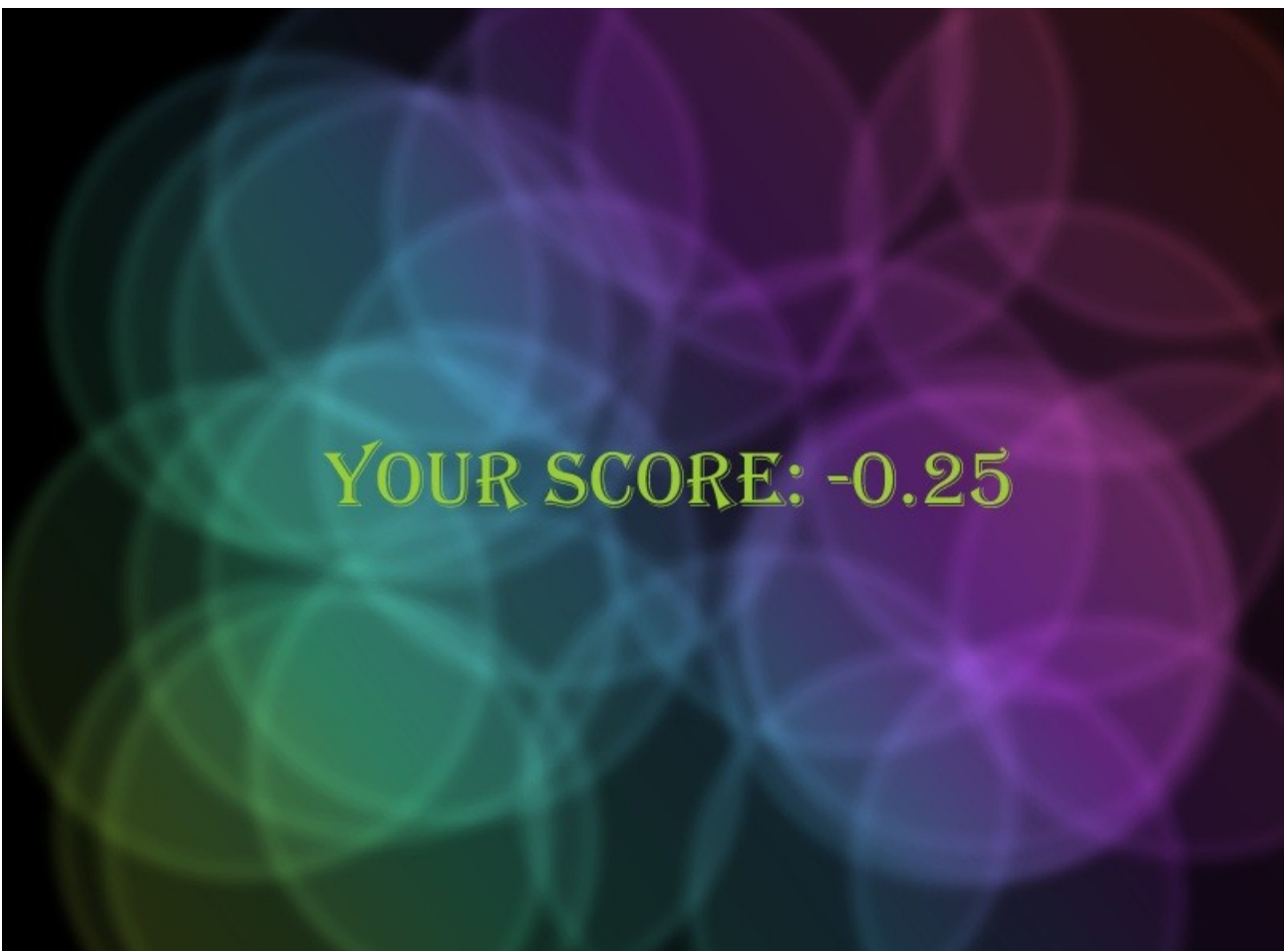


Illustration 8: Screenshot of: "QuizProgram"