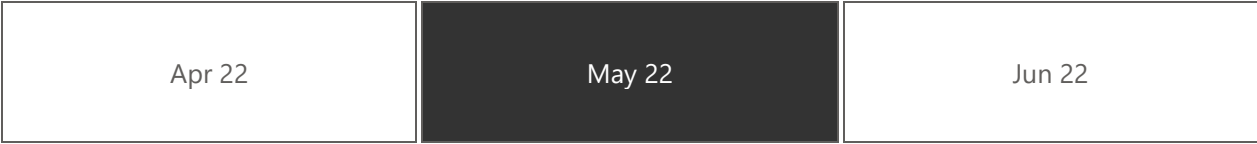




EMPLOYEE ATTENDANCE  
INSIGHTS



1726  
Total Working Days

1549

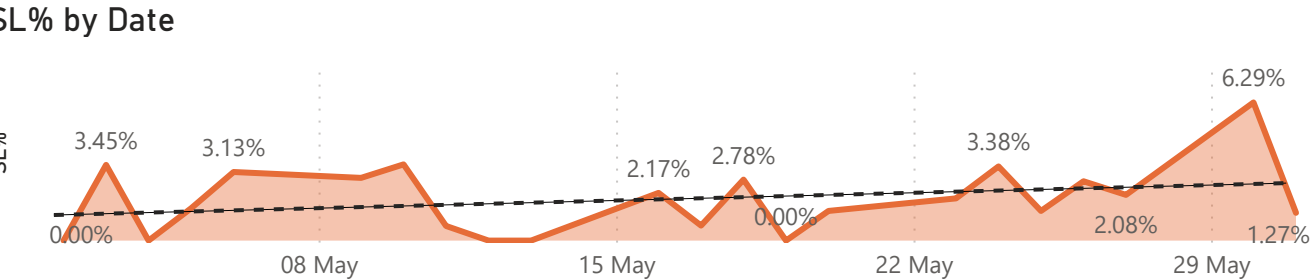
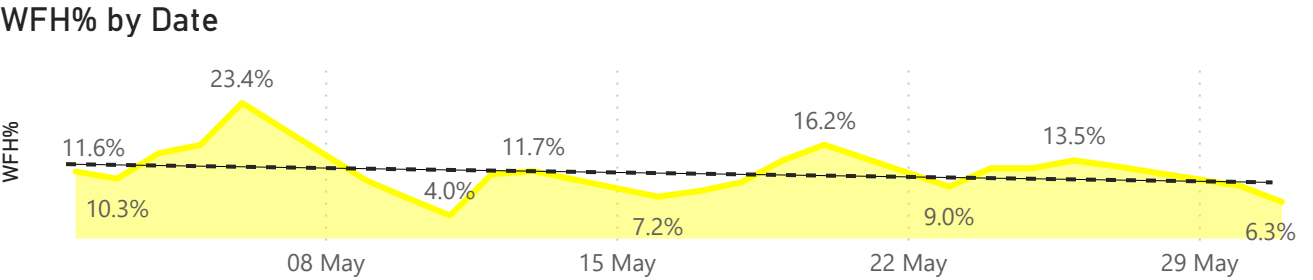
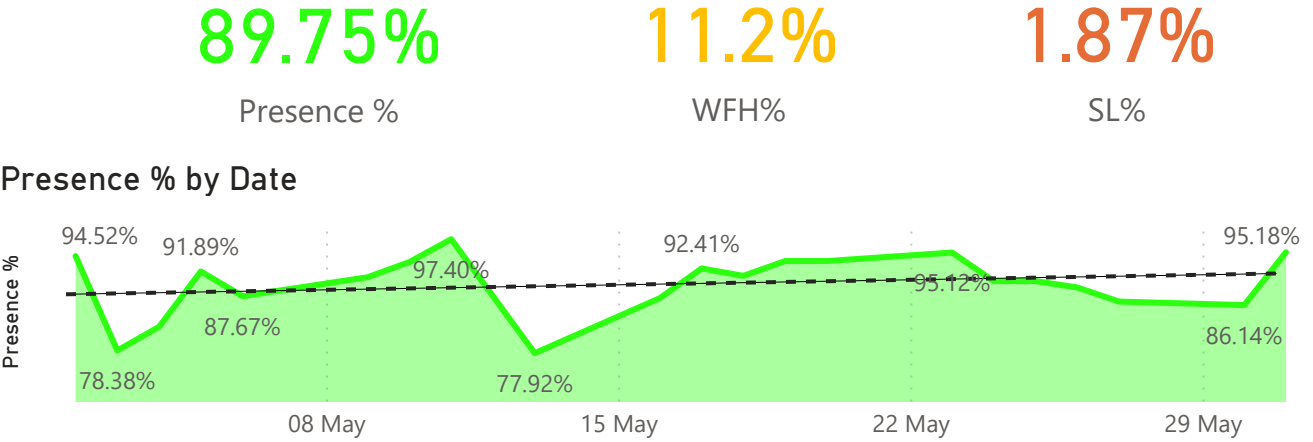
Present Days

Employees' Presence vs WFH vs Sick Leave Details

Name	Presence %	WFH%	SL%
Kaylah Schultz	27.27%	50.0%	0.00%
Ayanna Atkins	59.09%	15.4%	38.46%
Finnegan Gilbert	63.64%	7.1%	0.00%
Esperanza Irwin	68.18%	0.0%	3.33%
Joel Cruz	68.18%	13.3%	0.00%
Kenley Marsh	77.27%	41.2%	14.71%
Konner Henson	77.27%	41.2%	0.00%
Madelynn Gray	77.27%	11.8%	14.71%
Rylee Mullins	77.27%	0.0%	0.00%
Trystan Ortega	77.27%	0.0%	5.88%
Nick Orozco	79.55%	8.6%	0.00%
Dan Malachuk	81.82%	0.0%	5.56%
Total	89.75%	11.2%	1.87%

Employees' Daily Attendance Status details

Name	02 May 2022	03 May 2022	04 May 2022
Xiomara Ruiz	P	P	P
Will Mahoney	P	P	P
Weston Horton	P	P	PL
Tucker Austin	P	P	P
Trystan Ortega	P	P	P
Tori Shannon	P	P	P
Titus Andersen	P	P	P
Thanos Thakur	P	P	P
Sofia Solis	P	P	P
Total	HPL	FFL	HPL



Present% on Daily basis

Day	Presence %
Mon	90.74%
Thu	90.58%
Wed	90.38%
Tue	90.13%
Fri	86.54%
Total	89.75%

WFH% on Daily basis

Day	WFH%
Fri	15.9%
Thu	13.6%
Wed	9.9%
Mon	9.4%
Tue	8.7%
Total	11.2%

SL% on Daily basis

Day	SL%
Mon	2.66%
Tue	2.39%
Fri	1.67%
Wed	1.24%
Thu	1.06%
Total	1.87%

Days Present vs Work from Home vs Sick Leave