

Credit Card Transaction Report

Total Revenue

\$55M

Trans Amount

\$45M

Total Count

656K

Total Interest

\$8M

Card_category	Sum of Revenue	Sum of Transaction Amount	Sum of Interest Earned
Blue	\$4,61,39,398	\$3,69,57,875	\$64,95,888
Gold	\$24,54,072	\$20,24,078	\$3,73,784
Platinum	\$11,35,608	\$9,53,314	\$1,61,629
Silver	\$55,86,332	\$45,86,746	\$8,12,081
Total	\$5,53,15,410	\$4,45,22,013	\$78,43,382

Silver

Blue

Gold

Platinum

Week Start Date

All

Revenue by gender

M

F

Client_num by qtr

Q4

Q3

Q2

Q1

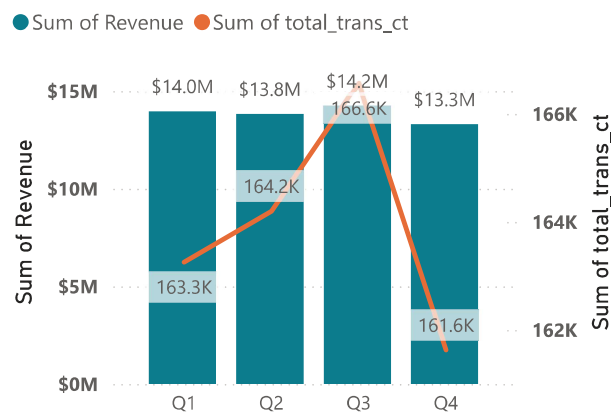
Income Group

Low

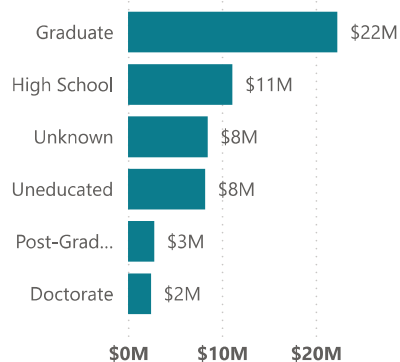
Medium

High

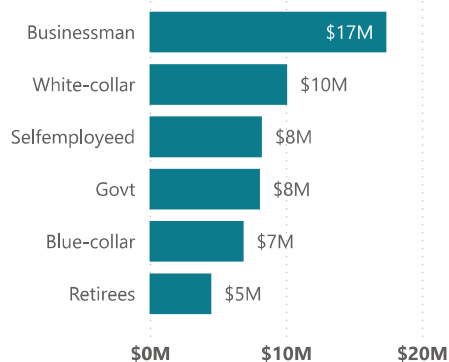
QTR Revenue And Total_trans_count



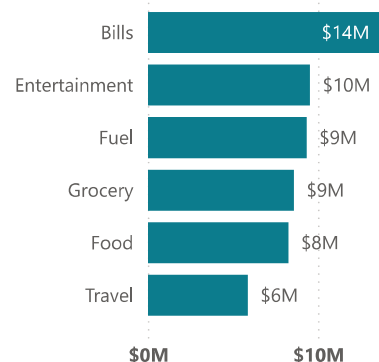
Revenue By Education



Revenue By Job



Revenue By Expenditure Type



Revenue By Expenditure Type

