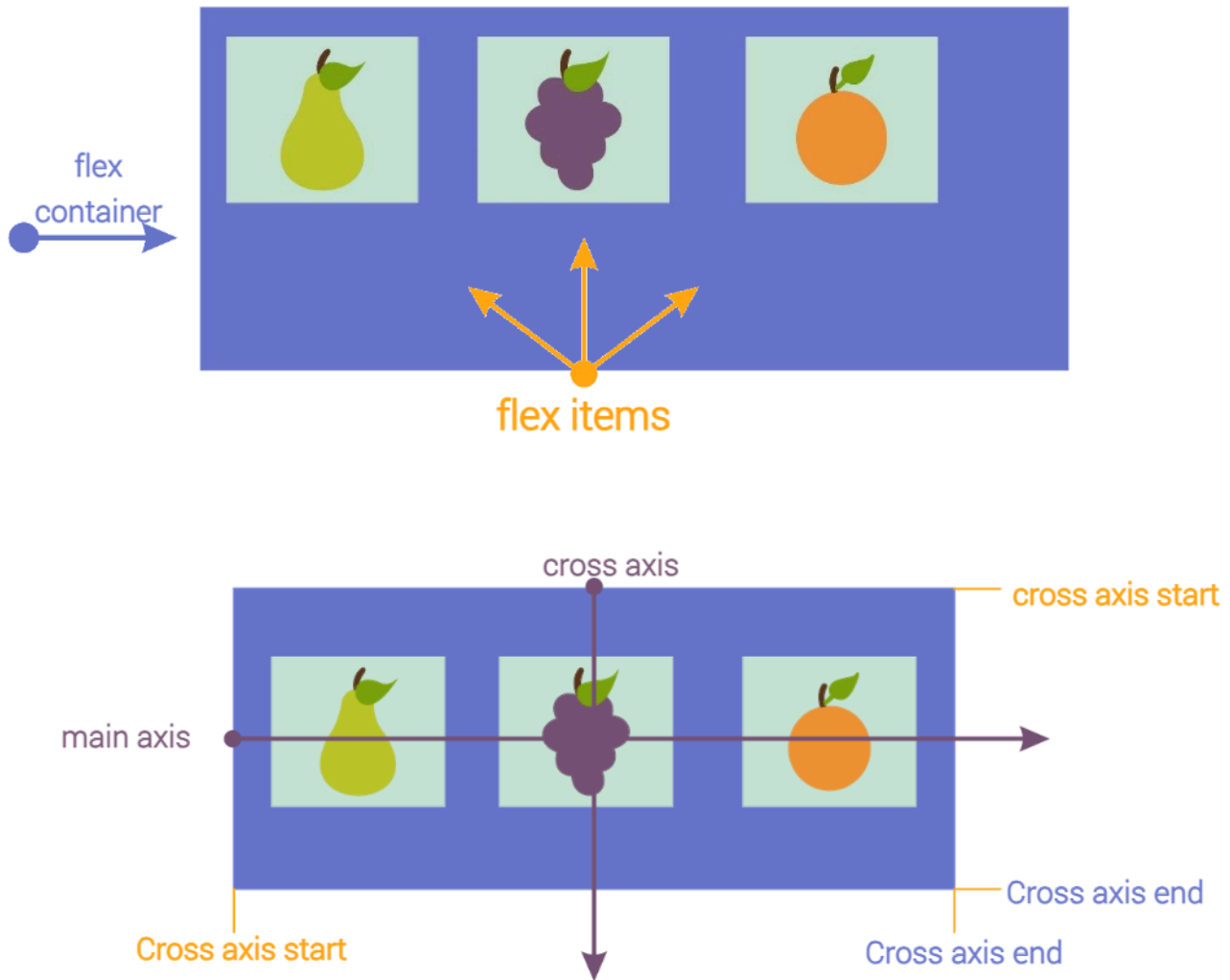


Flexbox Cheatsheet Cheatsheet



To activate powers

`display: flex;` on flex container

Do you want rows or columns?

rows

columns

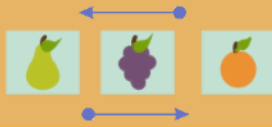
`flex-direction: row;` on container

`flex-direction: column;` on container

ashuvs2004@gmail.com

OR

`flex-direction: row-reverse;` on container



OR

`flex-direction: column-reverse;` on container



Do you want these items located at the beginning of the main axis?

YES, beginning

OK, default value has you covered.

`justify-content: flex-start;` on container



NO, other

OK, use one of these

`justify-content: flex-end;` on container



OR

`justify-content: center;` on container



OR

`justify-content: space-between;` on



OR

```
justify-content: space-around; on container
```



ashu@vns2004@gmail.com

Do you want the items on one line or to move to another when adjusting viewport?

One line

Move to another

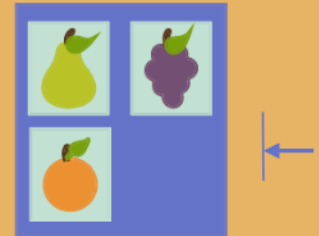
OK, default value has you covered.

`flex-wrap: nowrap;` on container



OK, use one of these:

`flex-wrap: wrap;` on container



OR

`flex-wrap: wrap-reverse;` on container




How do you want these items laid out on the cross axis?

stretched

not stretched

OK, default value has you covered.

`align-items: stretch;` on `container`




OK, use one of these:

`align-items: flex-start;` on `container`



OR

`align-items: flex-end;` on `container`



OR

`align-items: center;` on `container`



OR

`align-items: baseline;` on `container`



If you have multiple lines of content, how do you want this aligned?

stretched

OK, default value has you covered.


`align-content: stretch; on`



not stretched

OK, use one of these:

`align-content: flex-start; on container`



OR

`align-content: flex-end; on container`



OR

`align-content: center; on container`



`align-content: space-between;` on container



OR

`align-content: space-around;` on container



Do you want to change the order of the items?

NO

Awesome, don't do anything.
That was easy.

YES

OK, use these:

order: <whole number>; on item

Do you need some items to grow if necessary?

NO

Awesome, don't do anything. That was easy.

YES

OK, use these:

Flex-grow: <whole number>; on item

Do any of these items need to be aligned differently than the others?


NO

OK, you're done. That was super easy.

YES

OK, use these:


align-self: flex-start; on item



ashuvs2004@gmail.com


OR

`align-self: flex-end; on item`



OR

`align-self: center; on item`



OR

`align-self: baseline; on item`

OR

`align-self: stretch; on item`

ashuyns2004@gmail.com