

# Credit Card Transaction Report

Revenue

55M

Total Interest

8M

Count

656K

Amount

45M

Q4

Q3

Q2

Q1

Week\_Start\_Date

All

F

M

Silver

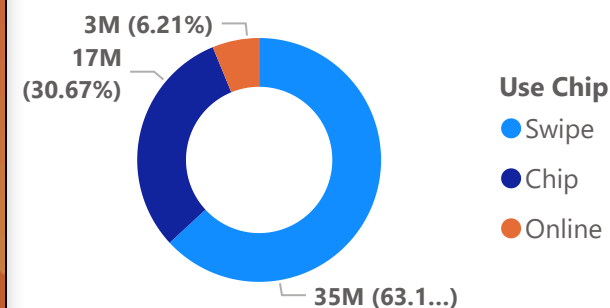
Blue

Gold

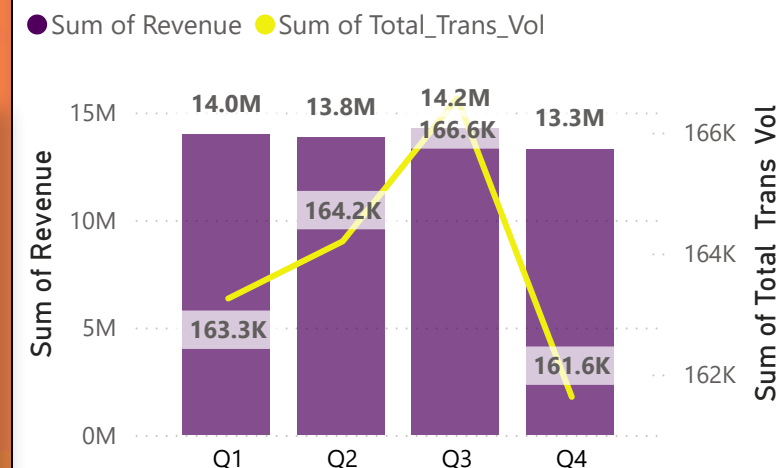
Platinum

Card_Category	Sum of Revenue	Sum of Total_Trans_Amt	Sum of Interest_Earned
Blue	46139398	36957875	6495888
Silver	5586332	4586746	812081
Gold	2454072	2024078	373784
Platinum	1135608	953314	161629
<b>Total</b>	<b>55315410</b>	<b>44522013</b>	<b>7843382</b>

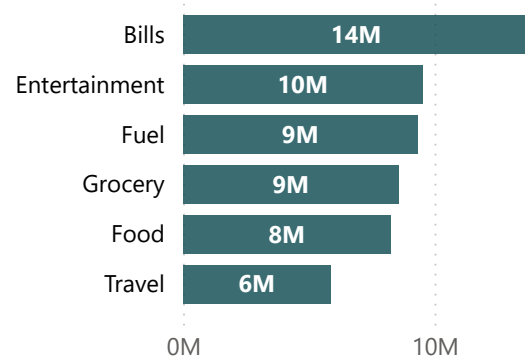
Revenue by Card Use Type



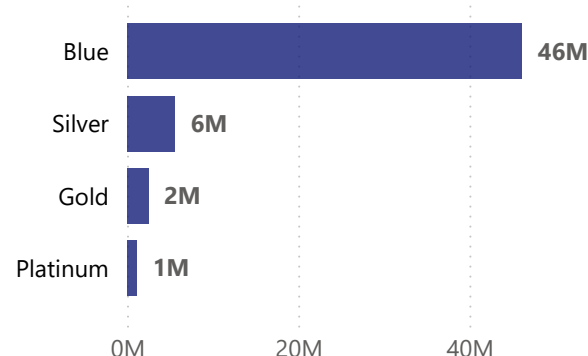
QTR Revenue and Total Tranx. count



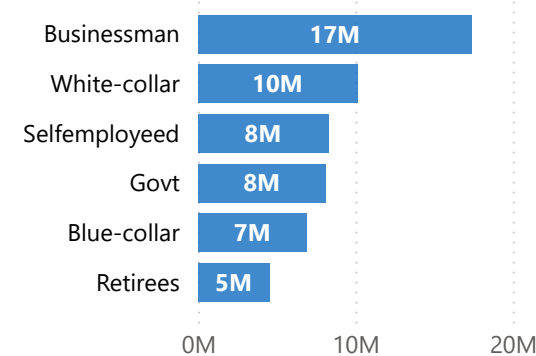
Revenue by Expenditure Type



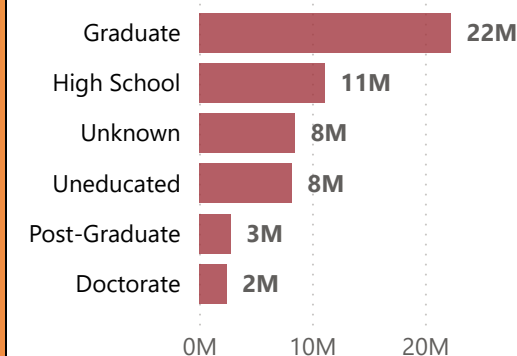
Revenue by Card type



Revenue by Jobs



Revenue by Education



# Credit Card Customer Report

Revenue

55M

Total Interest

8M

C S Score

3.19

Income

576M

Q4

Q3

Q2

Q1

Week\_Start\_Date

All

Silver

Gold

Blue

Platinum

F

M

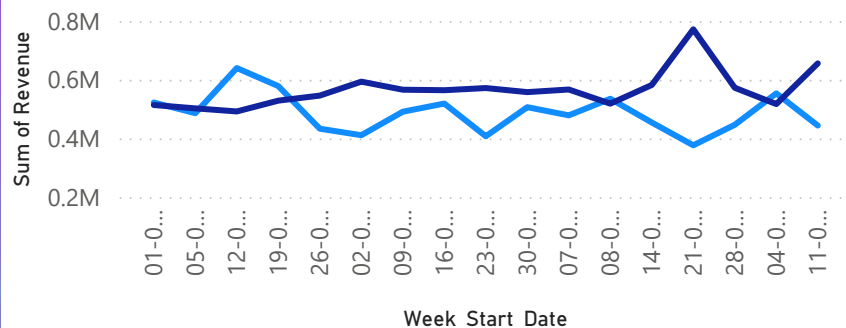
Mid

Low

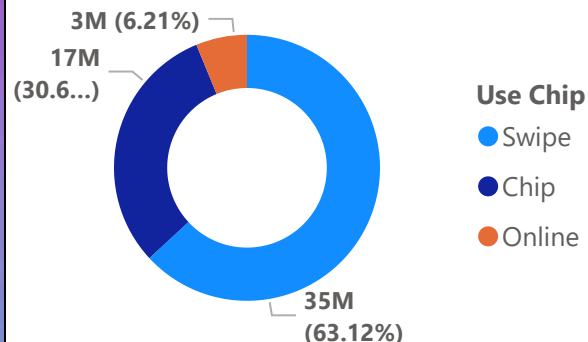
High

Sum of Revenue by Week\_Start\_Date and Gender

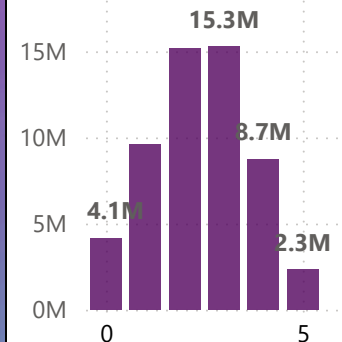
Gender ● F ● M



Revenue by Card Use Type

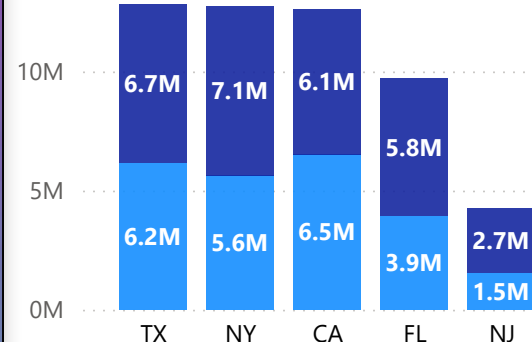


Dependent Count



Revenue by States

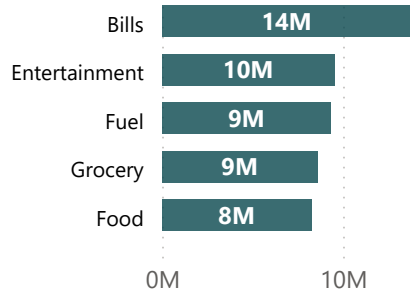
Gender ● F ● M



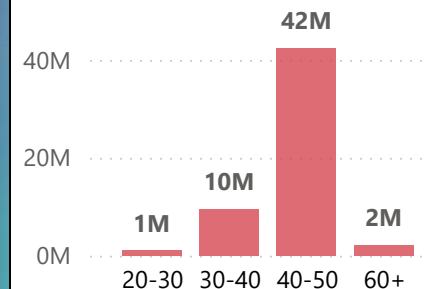
Card\_Category Sum of Revenue Sum of Total\_Trans\_Amt Sum of Interest\_Earned

Blue	46139398	36957875	6495888
Silver	5586332	4586746	812081
Gold	2454072	2024078	373784
Platinum	1135608	953314	161629
Total	55315410	44522013	7843382

Revenue by Expenditure Type



Revenue by Age Group



Revenue by Jobs

