

Credit Card Transaction Report

Revenue

57M

Trans Amt

46M

Total Interest

7.98M

Trans Ct

667K

card_category	Sum of Revenue	Sum of total trans amt	Sum of interest_earn
Blue	47188612	37840749	66,14,172
Gold	2533682	2091362	3,84,755
Platinum	1135608	953314	1,61,629
Silver	5659109	4647596	8,21,922
Total	56517011	45533021	79,82,479



week_start_date

All

F

M

Low

Med

High

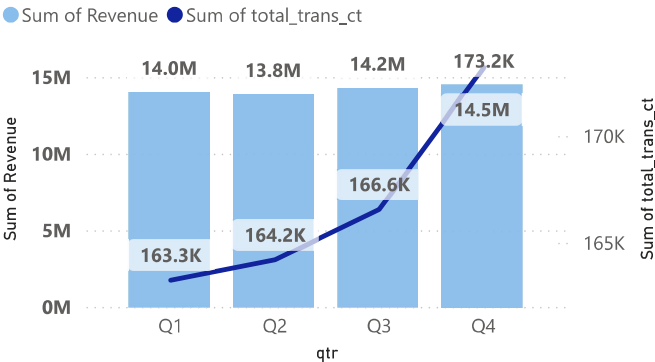
Gold

Silver

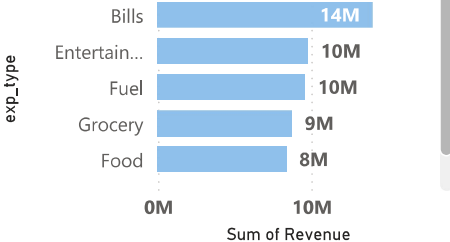
Blue

Platinum

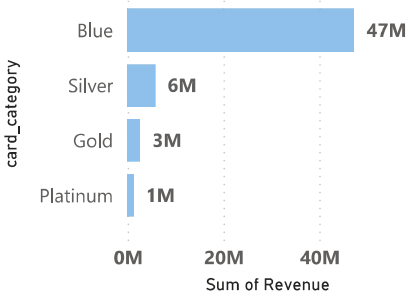
QTR Revenue and total trans count



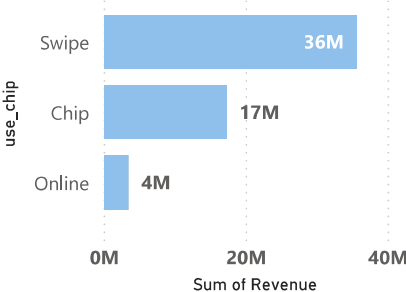
Revenue by Expenditure type



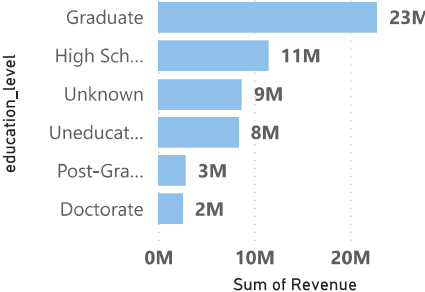
Revenue Generated By Cards



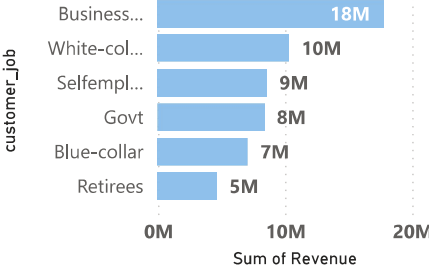
Revenue Generated By Cards



Education Type



Customer Job



Credit Card Customer Report

Revenue

57M

Income

588M

Total Interest

7.98M

CSS

3.19

Q4

Q3

Q2

Q1

Gold

Silver

Blue

Platinum

week_start_date

All

Swipe

Online

Chip

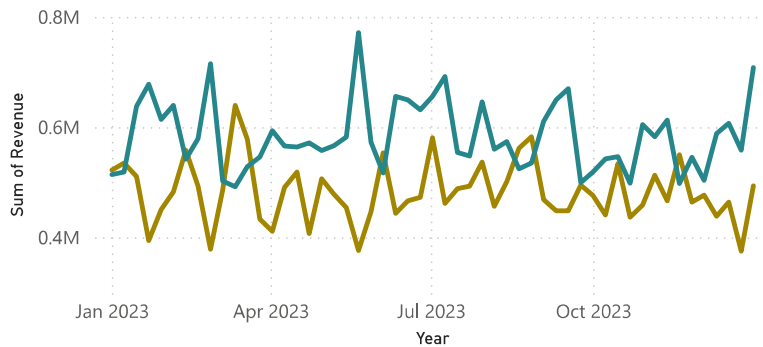
M

31M

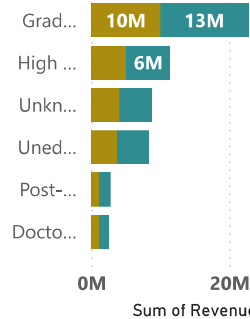
F

26M

Revenue by Week

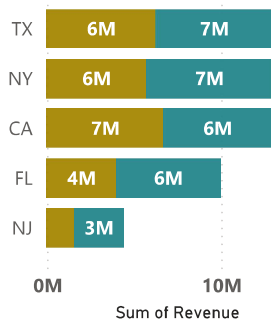


Revenue by Education

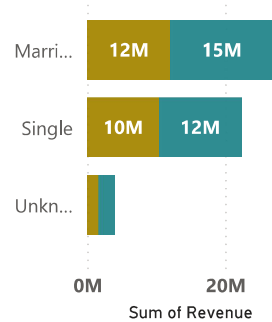


customer_job	Sum of Revenue	Sum of income	Sum of interest_earned
Blue-collar	7040606	73516911	9,67,751.4
Businessman	17697472	190350431	25,84,604.0
Govt	8335534	90834727	11,82,230.8
Retirees	4617448	49619308	6,41,692.2
Selfemployed	8542826	77659931	11,41,510.4
White-collar	10283124	105618475	14,64,690.9
Total	56517011	587599783	79,82,479.8

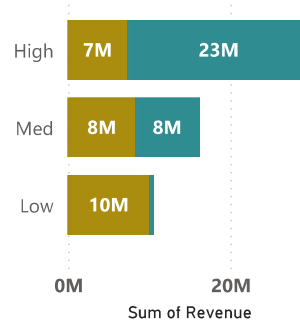
Top 5 State



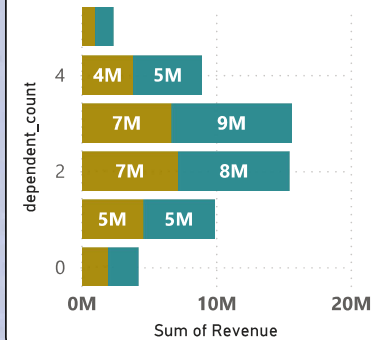
Revenue by Marital Status



Revenue by IncomeGroup



Revenue by Dependent Count



Revenue by AgeGroup

