

Credit Card Transaction Report

Week_Start_Date

All

Gender

All

Qtr 4

Qtr 3

Qtr 2

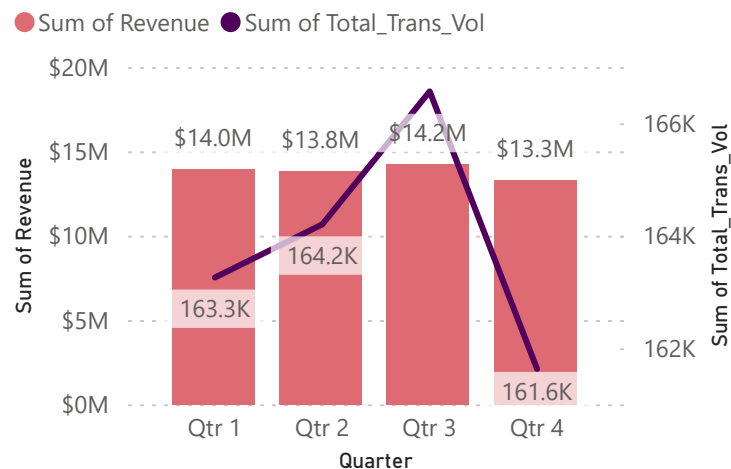
Qtr 1

Medium

Low Income

High

QTR Revenue and Total Transaction



Revenue

\$55M

Total Interest

7.84M

Amount

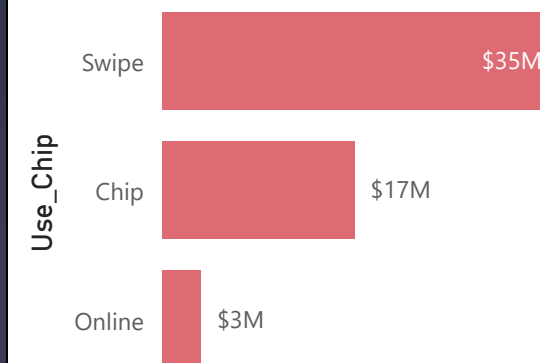
45M

Count

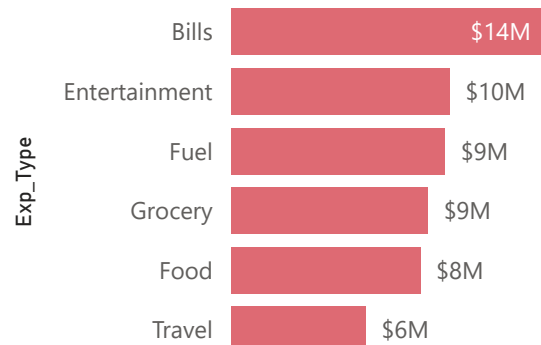
656K

Card Category	Sum of Revenue	Sum of Total Trans Amt	Interest Earned
Blue	\$4,61,39,398	36957875	64,95,887.74
Silver	\$55,86,332	4586746	8,12,081.28
Gold	\$24,54,072	2024078	3,73,784.16
Platinum	\$11,35,608	953314	1,61,629.05
Total	\$5,53,15,410	44522013	78,43,382.23

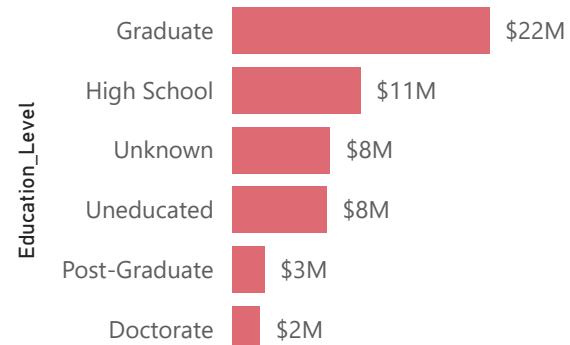
Revenue by Card Type



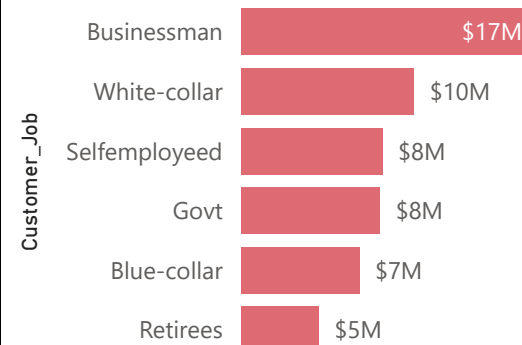
Revenue by Expenditure Type



Revenue by Education Level



Revenue by Job



Revenue by Card

