



# HR Attrition Dashboard - Akash Jagdale

Department

Human Resources

Research &  
Development

Sales

1470

Employee Count

237.00

Attrition\_Count

16.12%

Attrition\_rate

37

Average Age

7

Average Years

6.50K

Average of Mon...

Sum of Attrition\_Count by Gender

Gen... ● Male ● Female

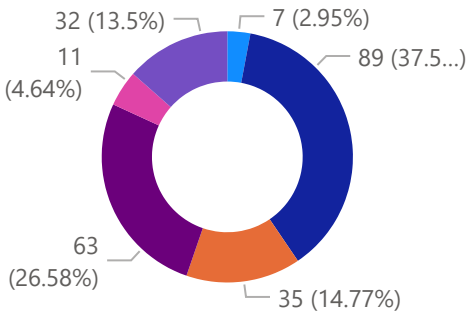
Male

Female

150.00

87.00

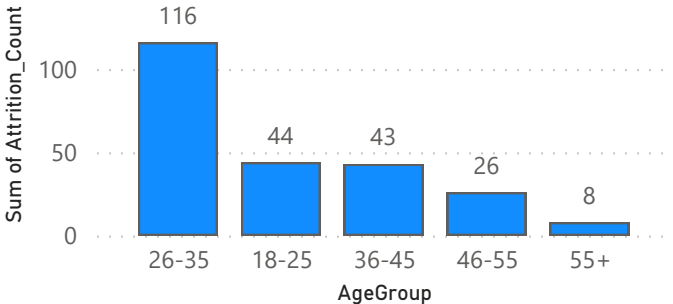
## Sum of Attrition\_Count by EducationField



EducationField

- Human Resources
- Life Sciences
- Marketing
- Medical
- Other

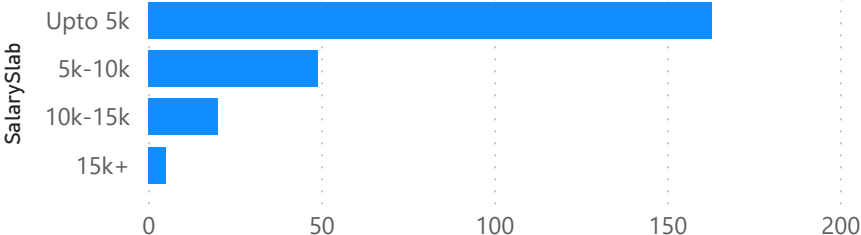
## Sum of Attrition\_Count by AgeGroup



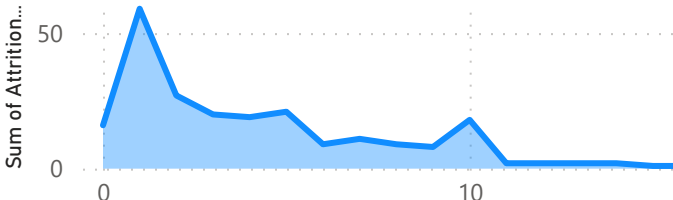
## Attrition By Job Role & Satisfaction

JobRole	1	2	3	4	Total
Healthcare Representative	2.00	2.00	1.00	4.00	
Human Resources	5.00	2.00	3.00	2.00	1
Laboratory Technician	20.00	8.00	21.00	13.00	6
Manager	1.00	2.00	1.00	1.00	
Manufacturing Director	2.00	2.00	4.00	2.00	1
Research Director		1.00	1.00		
Research Scientist	13.00	10.00	15.00	9.00	4
Total	66.00	46.00	73.00	52.00	23

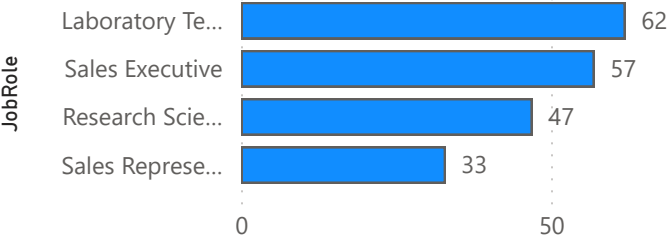
## Sum of Attrition\_Count by SalarySlab



## Attrition Count by Years At Company

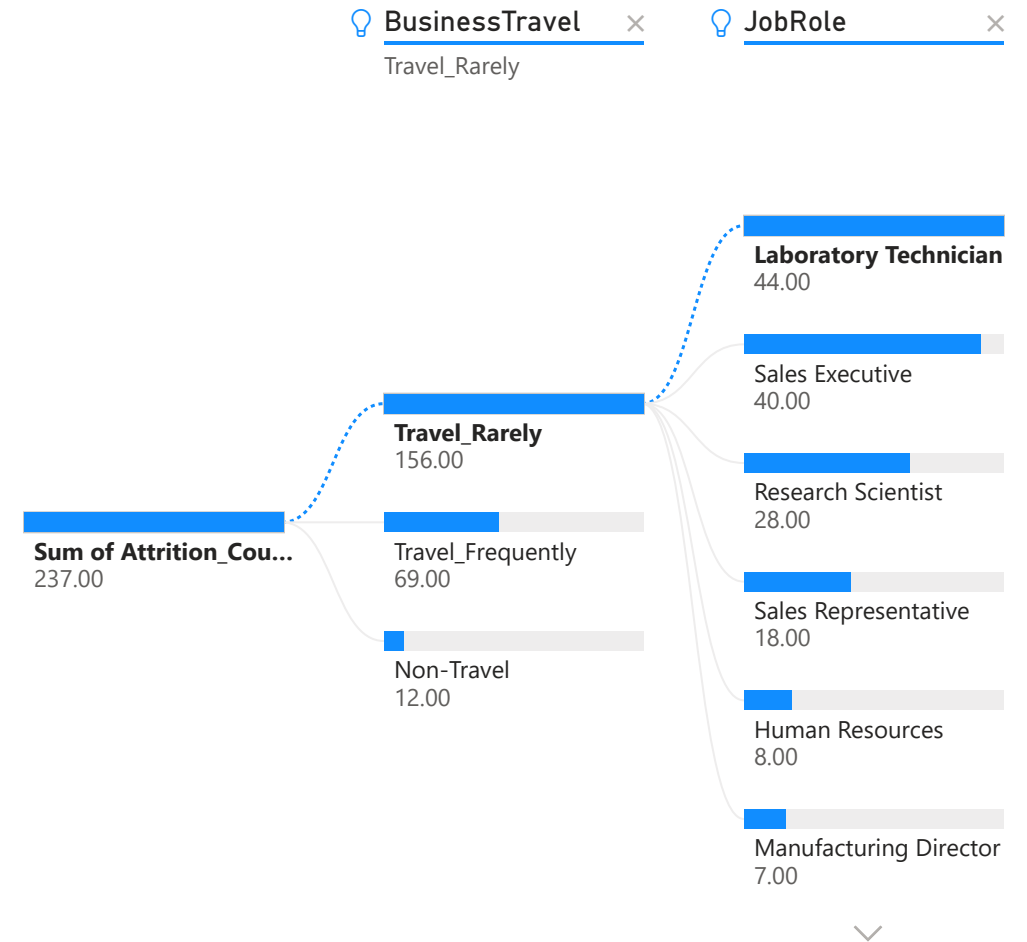
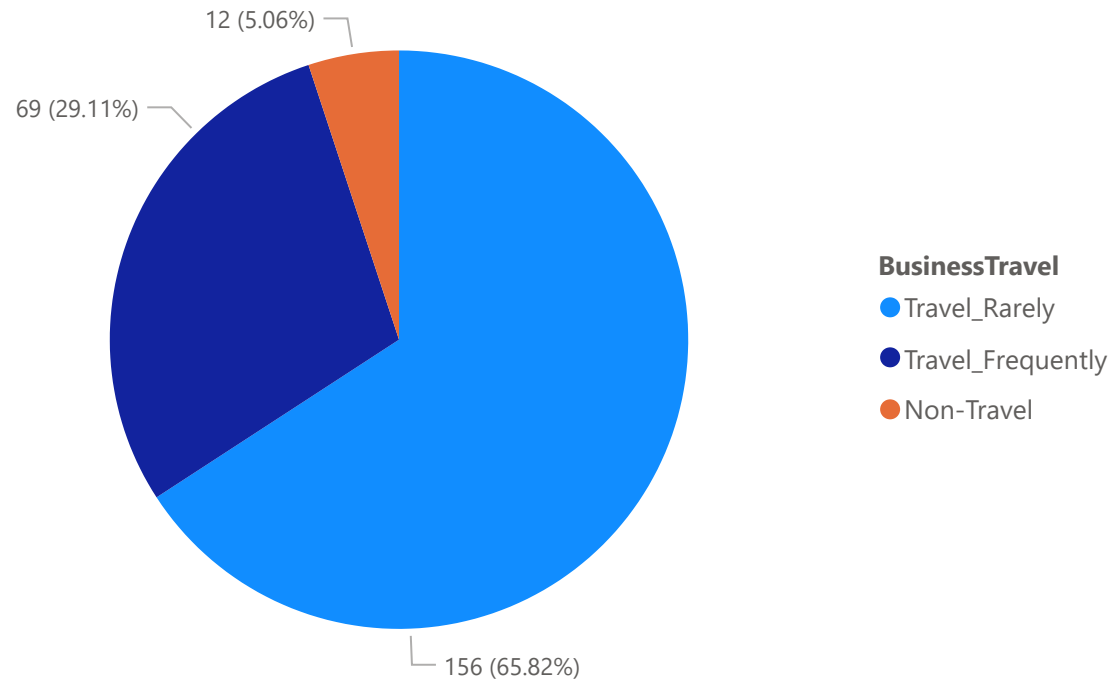


## Sum of Attrition\_Count by JobRole



# HR Attrition by Travel

## Sum of Attrition\_Count by BusinessTravel





attrition count by matrial status pie chart



Showing results for Marital status and **total** attrition count as pie chart

