

# SUPERMARKET SALES ANALYSIS

1.57M

Sales

22K

Quantity

175.26K

Profit

3.93

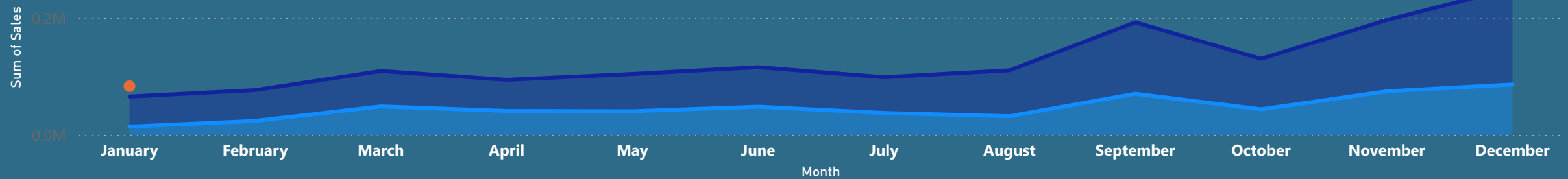
Avg Days of Delivery

1742

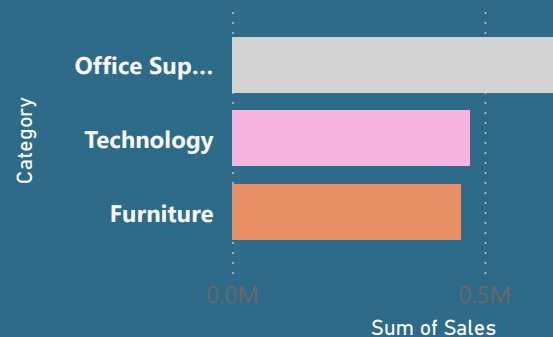
Count of Product Name

Sales by Month

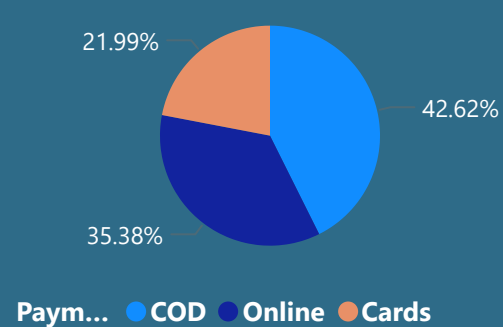
Year ● 2019 ● 2020 ● 2021



Sales by Category



Sales by Payment Mode



Sales by Ship Mode

