

## USER's GUIDE

- **Login and Register Page**

Html file: index.html

---

### Ebay Clone

Name:

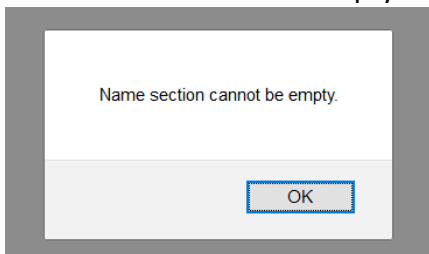


*Figure 1: Login and Register Page*

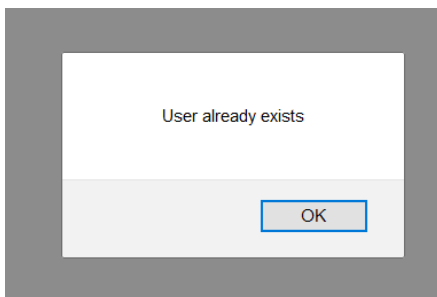
This page is used to perform operations that are added and deleted and login to the account.

Add button gives an alert in the following conditions:

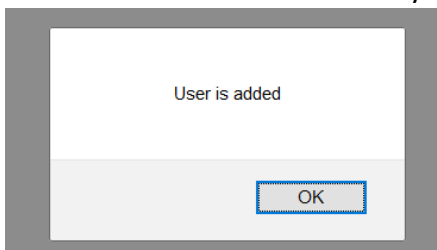
\* If the name section is empty



\* If the desired username is already used by another user

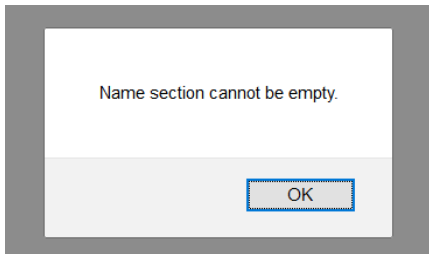


\* If the user is added successfully

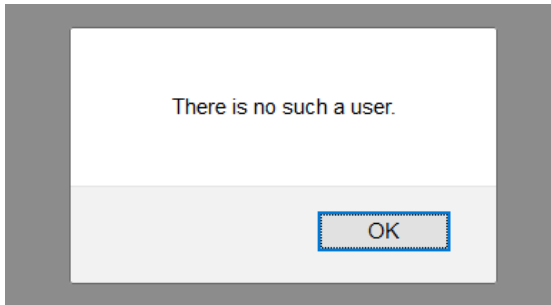


Delete button gives an alert in the following conditions:

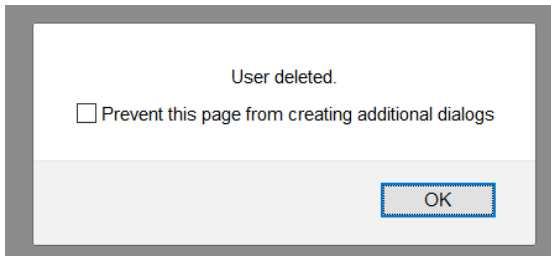
\* If the name section is empty



\* If the user is not found

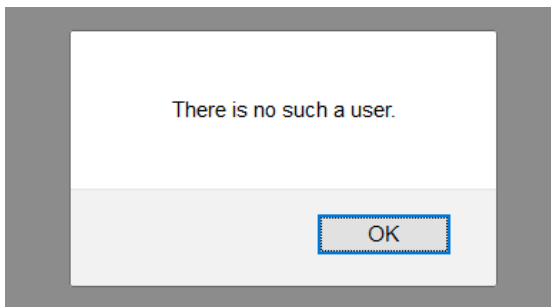


\* If the user is deleted succesfully



Login button gives an alert in the following condition:

\* If the user is not found



- **Home Page**

Html file: users.html

### User Information

User Name : test

Wallet : 4500.00

Rating : 0.0

Amount:

Deposit Withdraw

Products Logout

Sell Product

Product Name:

Product Photo Link:

Product Quantity:

Product Price:

Sell Product

### Products on Sale

MSI GV62 7RC-083XTR
MSI GL62M 7RC-042XTR

### Order History

1) computer3
--------------

Figure 2:Home Page

Deposit and withdraw buttons are used for money operations.

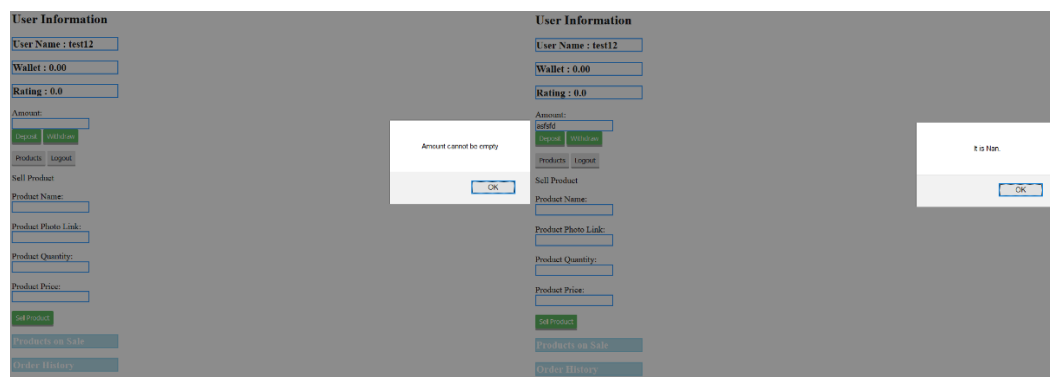
Products button is used to pass to all product page.

Sell product button is used to put a new product to Products on Sale list.

Rows of Products on sale are clickable. If a row is clicked, the product page of the corresponding row is loading.

Rows of Order History are clickable. If a row is clicked, order page of the corresponding row is loading.

This page gives following alerts:



- **Product of User Page**  
Html file: product.html

#### Product Information

User name: test



Product Name : MSI GV62 7RC-083XTR

Product Photo Link : <https://images-na.ssl-images-amazon.com/images/I/81s3H0AXJ2L. SL1500 .jpg>

Product Price : 4500

Product Quantity : 12

[Back](#) [Drop Product](#)

Figure 3: Product Page

- **Order of User Page**  
Html file: order.html

#### Order Information

User name: test



Product Name : MSI GT75VR 7RF-079TR

Product Photo Link : <https://images-na.ssl-images-amazon.com/images/I/41oTbeyDlaL.jpg>

Product Price : 20.518

Product Quantity : 1

Sellers Name : test2

Sellers Rating : 5.0

Rate:  [Rate](#)

[Back](#)

Figure 4: Order Page

If the product is not rated, there is a rate section.

After rating the order, the rate section will be gone.

#### Order Information

User name: test



Product Name : MSI GT75VR 7RF-079TR

Product Photo Link : <https://images-na.ssl-images-amazon.com/images/I/41oTbeyDlaL.jpg>

Product Price : 20.518

Product Quantity : 1

Sellers Name : test2

Sellers Rating : 4.5

[Back](#)

- **All Products**

Html file: all\_products.html



Figure 5: All Products Page

Rows of Products on sale are clickable. If a row is clicked, buy page will be opened for the corresponding product.

The back button is used to go back to the home page.

- **Buy Page**

Html file: buyProduct.html




Figure 6:Buy Page

This page shows information about the corresponding product.

Buy button is used to buy the product.

This page gives an alert in the following conditions:

- \* If the desired quantity\*price is greater than wallet of the user,
- \* If the quantity section is empty.