

MSN Sales Distribution Report

Month Name

Apr

Aug

Dec

Feb

Jan

Jul

Jun

Mar

May

Nov

Oct

Sep

Region

☐ Central

☐ East

☐ Export

☐ North

☐ Northe..

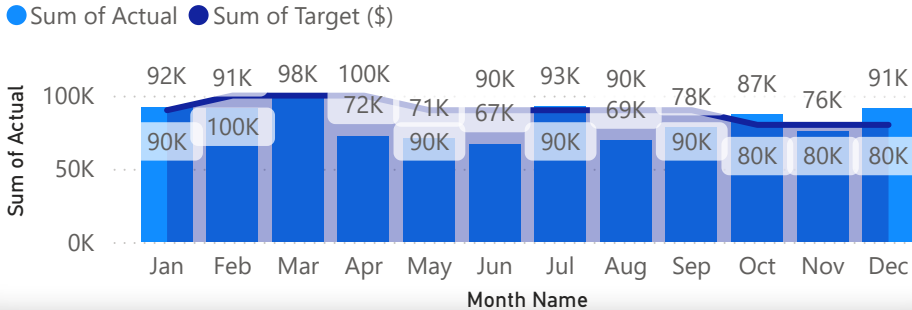
☐ South

☐ Western

Total Sales

984.57K

Monthly (Actual vs Target)



Top 3 Customer

Customer33

60,929.15

Sum of Actual

Customer22

45,112.95

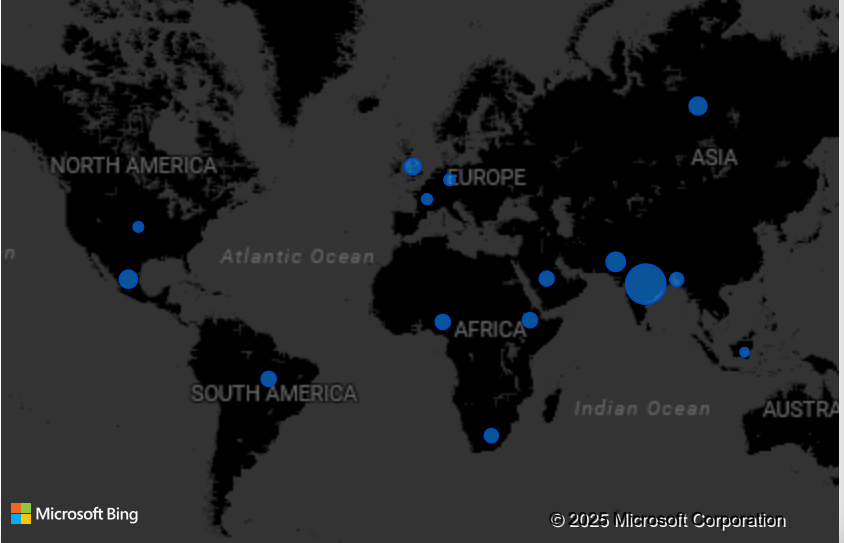
Sum of Actual

Customer23

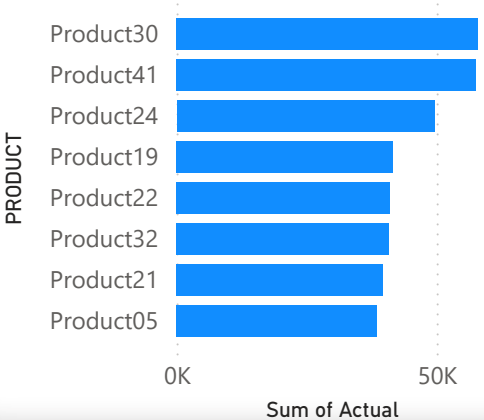
43,062.83

Sum of Actual

Sales point On Map



Product Wise



Region Wise

