



City

All

Month

- ☐ Select all
- ☐ January
- ☐ February
- ☐ March
- ☐ April
- ☐ May
- ☐ June
- ☐ - -

Day

- ☐ Select all
- ☐ Sunday
- ☐ Monday
- ☐ Tuesday
- ☐ Wednesday
- ☐ Thursday
- ☐ Friday

Sales Data Analysis



Total Revenue

34.49M


PM 34.49M | ▲ 0.00%



Profit Margin

58.83%

PM 0.00 | ▲ 0.00%



Total Quantity Sold

209.08K

PM 0.00 | ▲ 0.00%

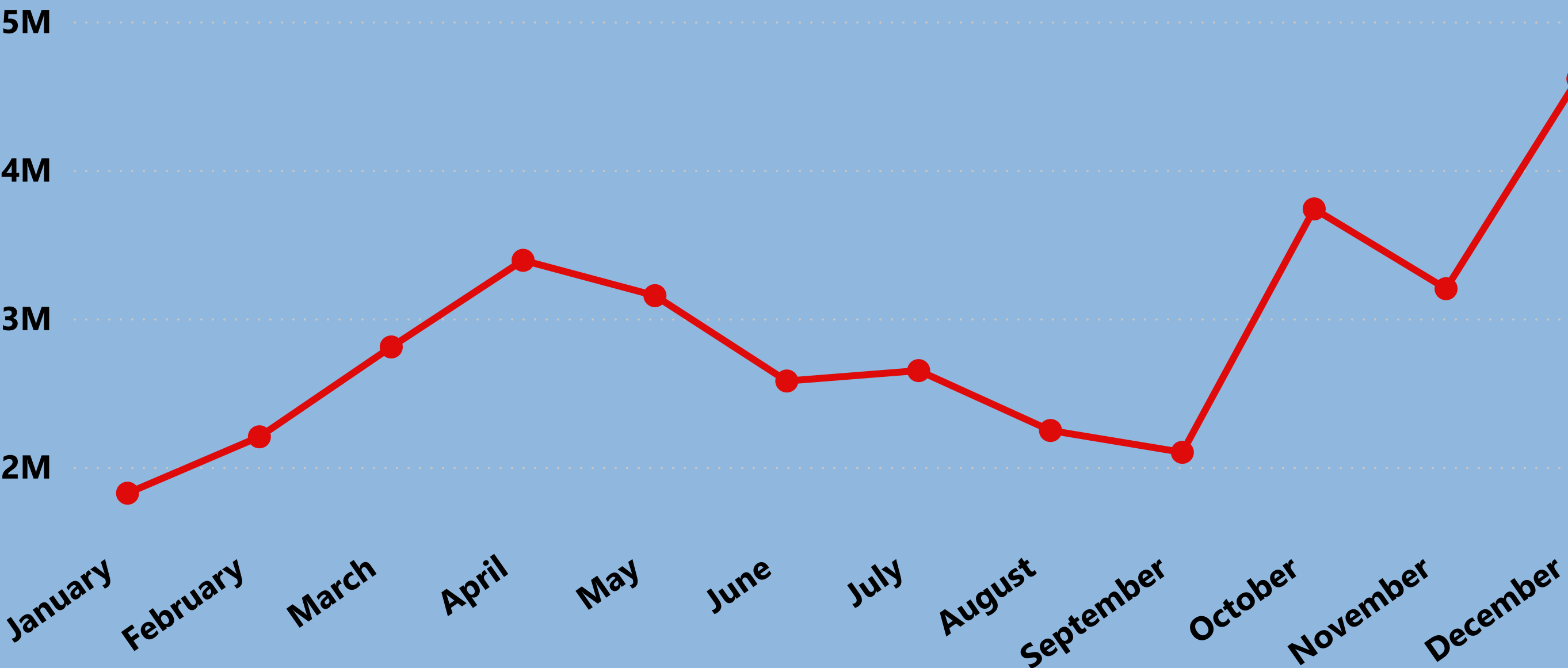


Total Products

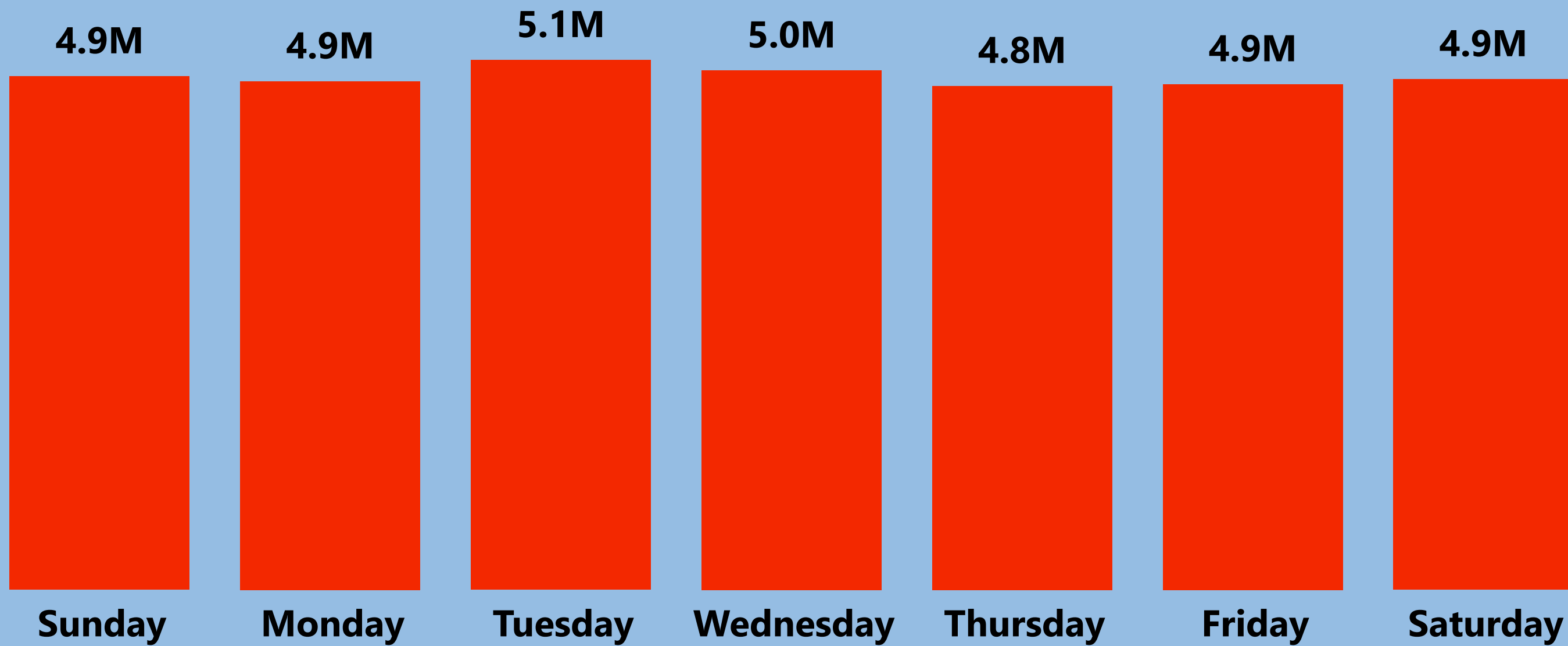
19



How Sales Are Trending Monthly?



How Sales Are Trending Weekly?



Top 5 Products By Sales

Macbook Pro Laptop	iPhone	Google Phone
	4.79M	3.32M
8.04M	ThinkPad Laptop	27in 4K Gamin...
	4.13M	2.44M

Top 5 Best Selling Products

