

## Index Development

Indicator Criteria

Indicator Set

Vulnerability Dimension

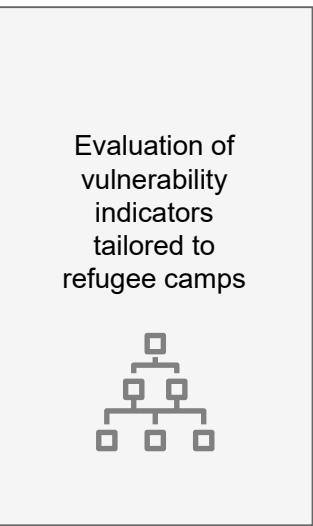
Indicator Weighting

Spatial Overlay

Existing Literature

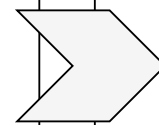
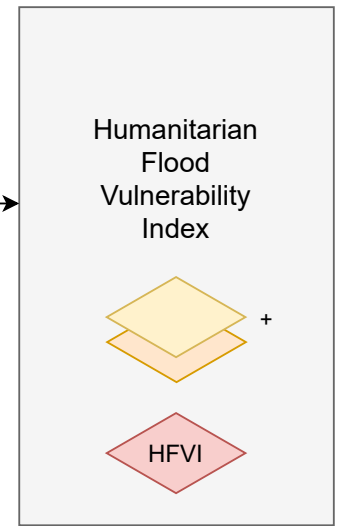
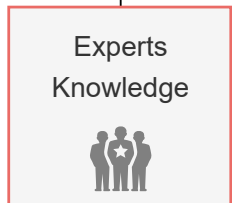

Expert Knowledge

ETH Project



Physical Indicators

Social Indicators



## Uncertainty Incorporation

Sensitivity Analysis



## Conceptual Model



## Case Study

