



Performance Analytics (2020 - 2023)

Provinsi ▾

Kota ▾

Tahun ▾

Bulan ▾

Date ▾

Total Sales

347,0 M

Total Profit

98,5 M

Total Transaksi

672,5 rb

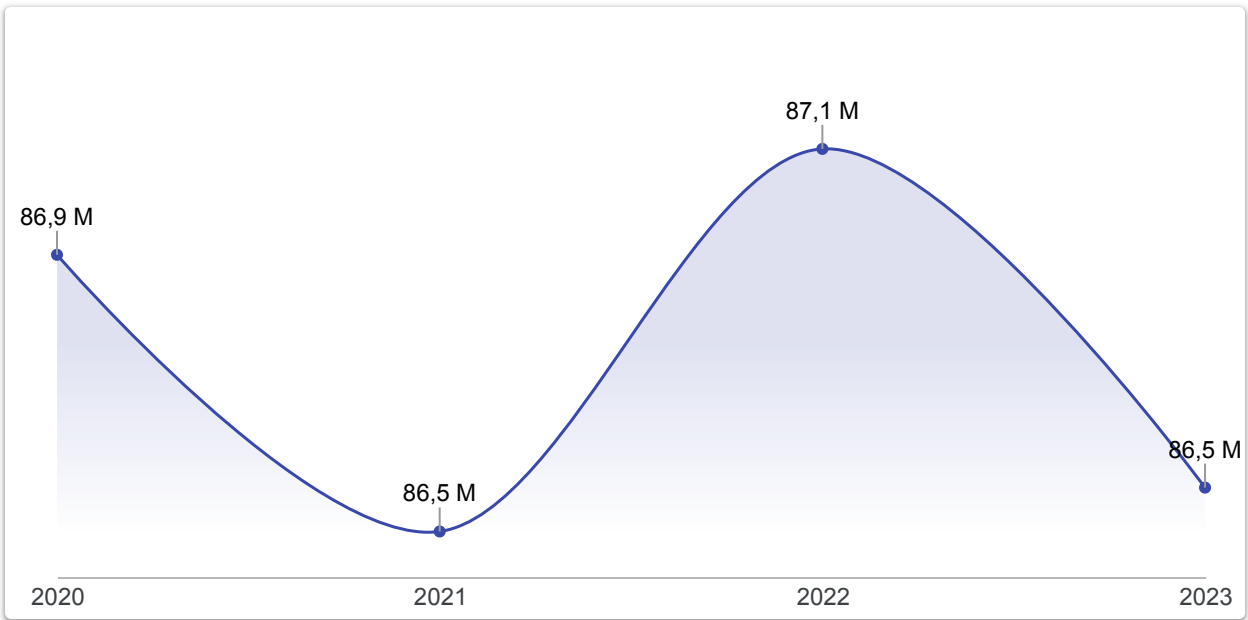
AVG Branch Rating

4,4

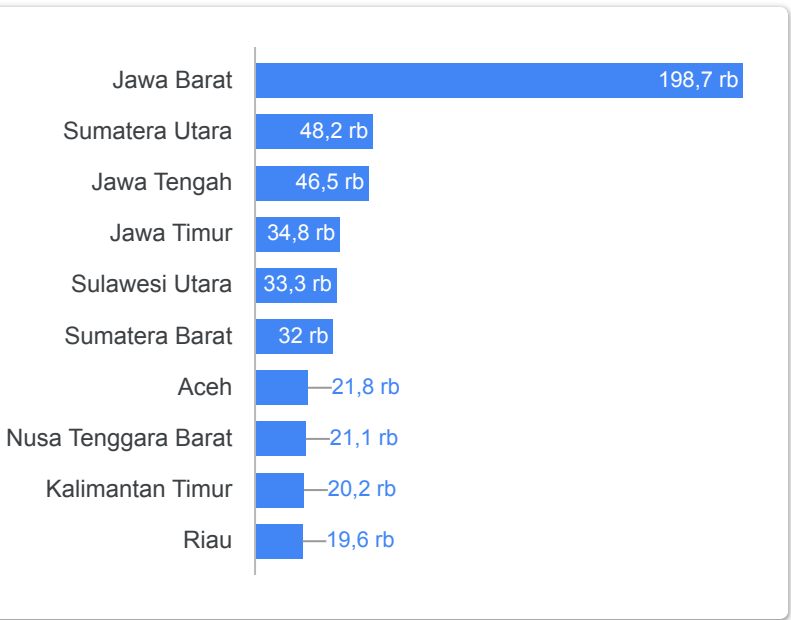
AVG Transaction Rating

4,0

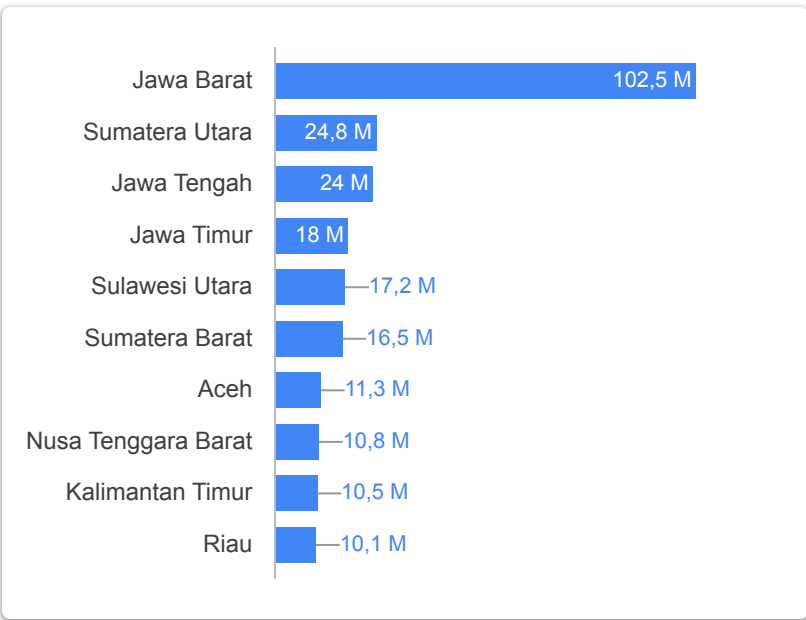
Tren Pendapatan Tahunan - Nett Sales



Top 10 Transaksi



Top 10 Nett Sales



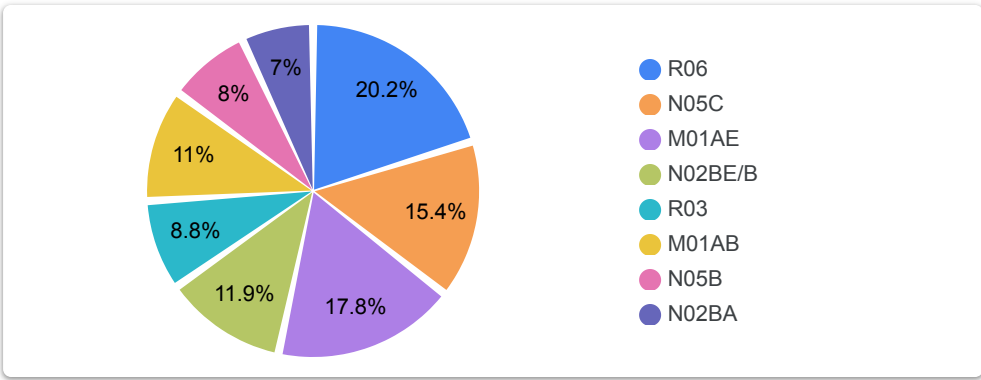
Total Profit per Provinsi



Rating by Provinsi

	Provinsi	R. Cabang	R. Trx
1.	Sulawesi Sela...	4,46	4
2.	Sulawesi Utara	4,48	4
3.	Kalimantan S...	4,42	3,99
4.	Bali	4,45	4
5.	Jawa Tengah	4,38	4

Penjualan by Kategori



Snapshot Data

	Tanggal ▴	Provinsi	Kota	Kategori Produk	Nama Produk	rating_cabang	rating_transaksi	Total Transa...	Nett Sales	Nett Profit
1.	1 Jan 2020	Kalimantan Utara	Tarakan	M01AB	Antihistamines for systemic use	4.3	3.5	1	739,1 rb	221,7 rb
2.	1 Jan 2020	Kepulauan Riau	Batam	M01AB	Other analgesics and antipyretics, Salicylic acid and derivatives	4.8	4.7	1	856,9 rb	257,1 rb
3.	1 Jan 2020	Jawa Barat	Karawang	R06	Anti-inflammatory and antirheumatic products, non-steroids, Propionic acid derivatives	4.2	3.4	1	563,6 rb	169,1 rb
4.	1 Jan 2020	Kalimantan Tengah	Palangkaraya	N05C	Anti-inflammatory and antirheumatic products, non-steroids, Propionic acid derivatives	4.4	3.6	1	986 rb	295,8 rb