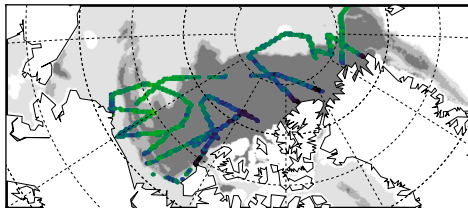


70°N

80°N

80°N

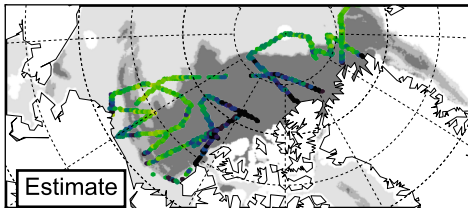


0.0 0.4 0.8 1.2 1.6 2.0
Surface feature height (m)

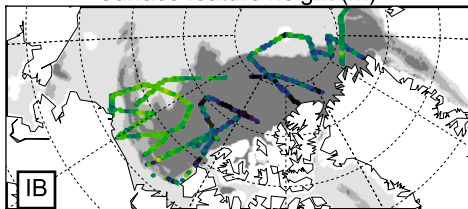
70°N

80°N

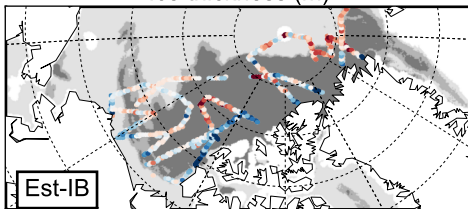
80°N



0 1 2 3 4 5
Ice thickness (m)



120°W 60°W
0 1 2 3 4 5
Ice thickness (m)



120°W 60°W
-2 -1 0 1 2
Difference (m)