

# Credit Card Transaction Report

Week\_Start\_Date

All

Q4

Q3

Q2

Q1

Silver

Blue

Gold

Platinum

Revenue

55M

Amount

45M

Total Interest

8M

Count

656K

F

M

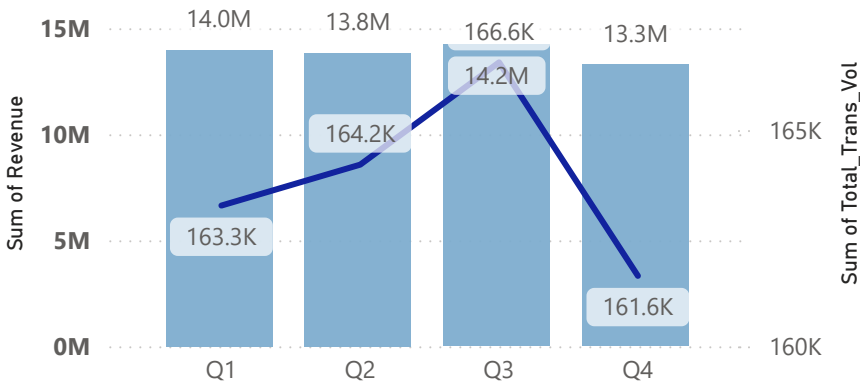
Medium

Low

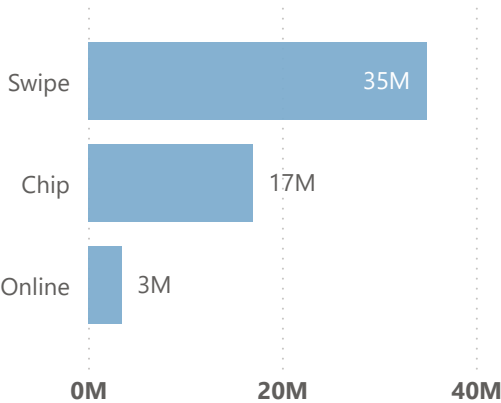
High

Card_Category	Sum of Revenue	Sum of Total_Trans_Amt	Sum of Interest_Earned
Platinum	1135608	953314	161629
Gold	2454072	2024078	373784
Silver	5586332	4586746	812081
Blue	46139398	36957875	6495888
Total	55315410	44522013	7843382

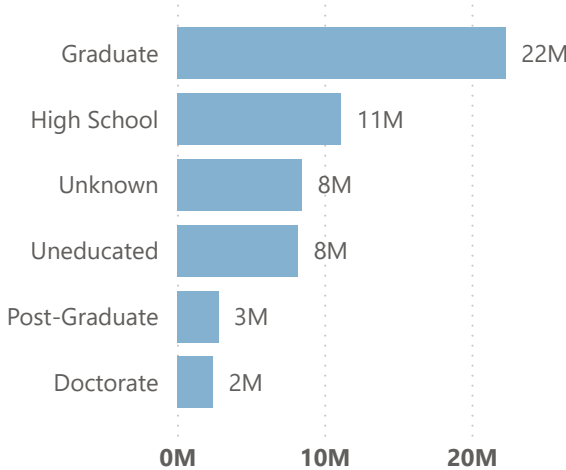
Sum of Revenue Sum of Total\_Trans\_Vol



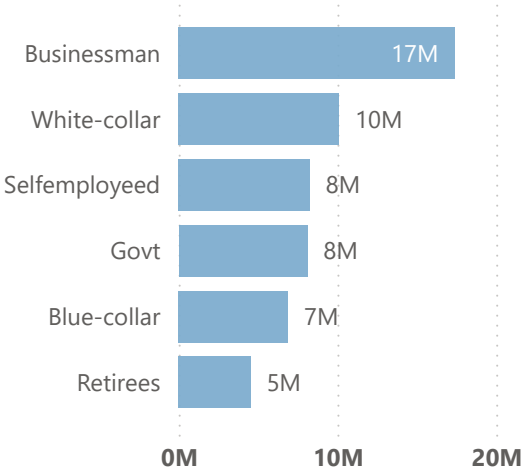
Revenue by Expenditure Type



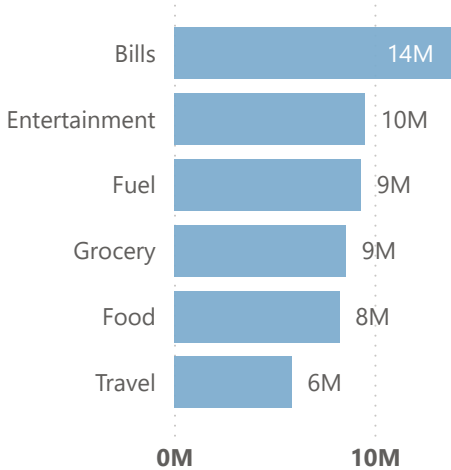
Revenue by Education Level



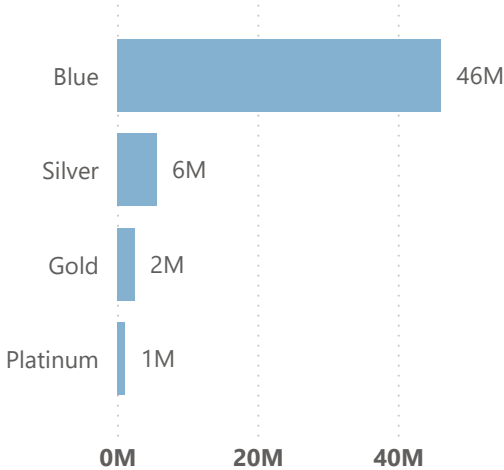
Revenue by Jobs



Revenue by Expenditure Type



Revenue by Expenditure Type



# Credit Card Customer Report

Week\_Start\_Date

All

Q4

Q3

Q2

Q1

Silver

Blue

Gold

Platinum

Swipe

Online

Chip

Revenue

55M

Income

576M

Total Interest

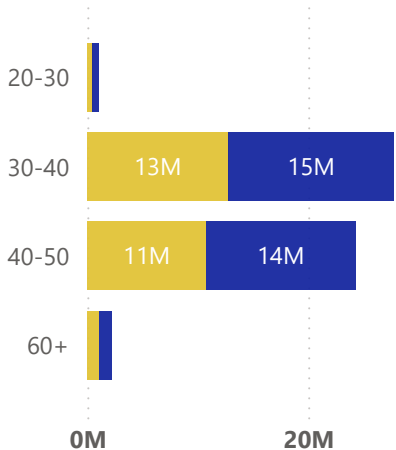
8M

CSS

3.19

Revenue by Age Group

Gender ● F ● M



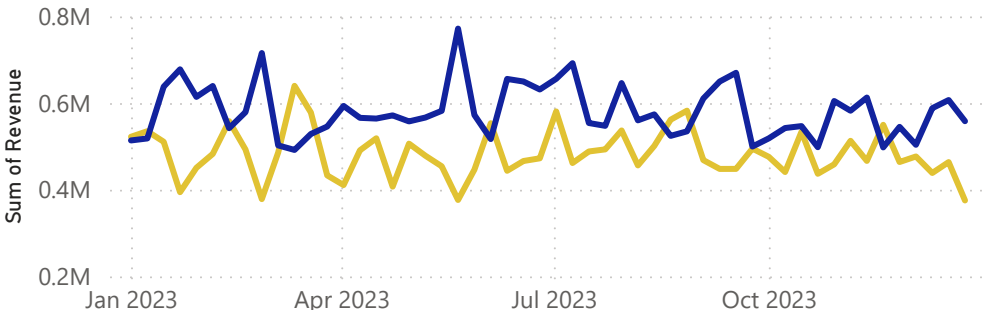
M

30M

F

25M

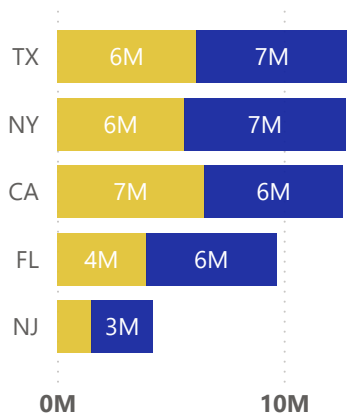
Revenue by Week



Customer_Job	Sum of Revenue	Sum of Interest_Earned	Sum of Income
Blue-collar	6904279	952801	72262158
Businessman	17387832	2539390	186959919
Govt	8111701	1160016	88773989
Retirees	4535184	630359	48675030
Selfemployed	8261758	1119742	75313288
Total	55315410	7843382	575914439

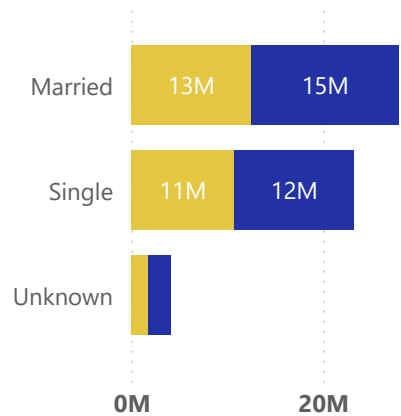
Top 5 States

Gen... ● F ● M



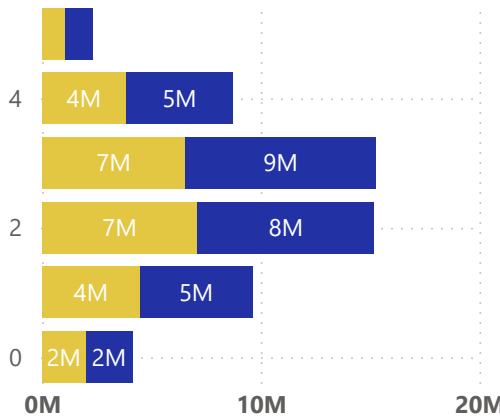
Revenue by Marital Status

Gender ● F ● M

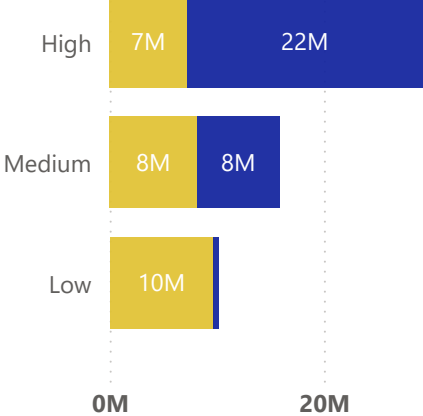


Revenue by Dependent

Gender ● F ● M



Revenue by Income Group



Revenue by Education Level

Gender ● F ● M

