

Revenue

55M

Transaction Amount

45M

Total Transaction

656K

Total Intrst

8M

Credit Card Transaction Report

week\_start\_date

All

Q1

Q2

Q3

Q4

F

M

Silver

Blue

Gold

Platinum

Medium

Low

High

Sum of Total Revenue

Sum of total\_trans\_amt

Sum of interest\_earned

Blue	46139398	36957875	6495888
Gold	2454072	2024078	373784
Platinum	1135608	953314	161629
Silver	5586332	4586746	812081
Total	55315410	44522013	7843382

QTR Total Revenue Trns.

Sum of Total Revenue

Sum of total\_trans\_ct

Total Revenue by Card Type

Total Revenue by Expense

Total Revenue by Education

Total Revenue by Job Type

Total Revenue by Job Type

# Credit Card Customer Report

Revenue

# M55

Transaction Amount

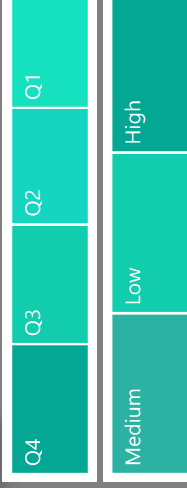

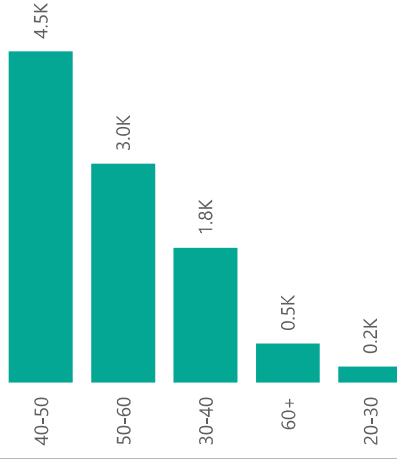
# 45M

Total Income

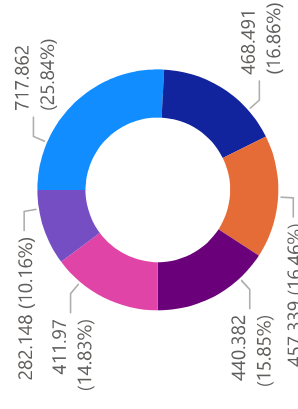
576M

SS

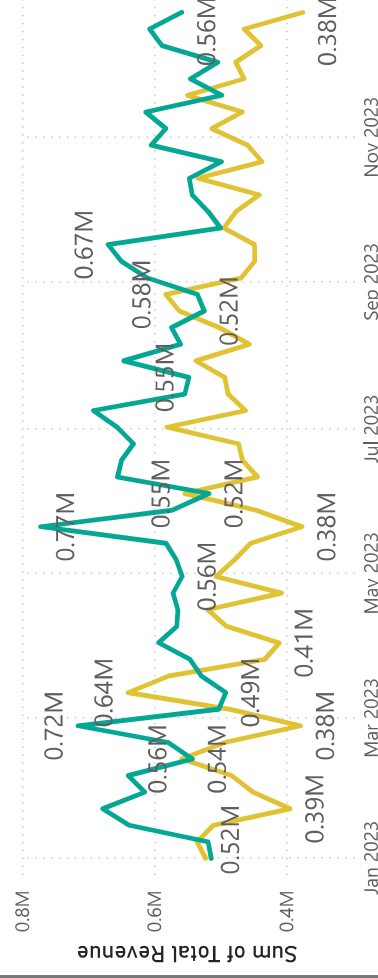
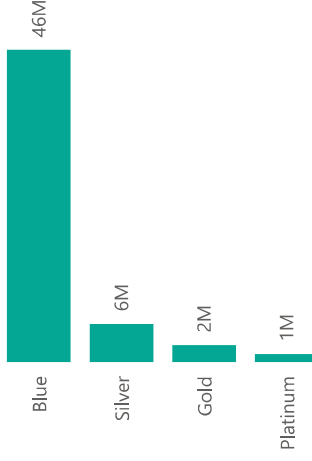
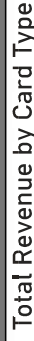
3.19



card_category	Sum of Total Revenue	Sum of total_trans_amt	Sum of interest_earned
Blue	46139398	36957875	6495888
Gold	2454072	2024078	373784
Platinum	1135608	953314	161629
Silver	5586332	4586746	812081
Total	55315410	44522013	78433582



**custom...** ● Selfemployed ● Businessman



Sum of Total Revenue by state cd

