

# BANK LOAN REPORT | SUMMARY

Total Loan Application

1028

MTD0.1K

MoM44.1%

Total Funded Amount

\$18.9M

MTD\$2.6M

MoM33.1%

Total Amount Received

\$21.0M

MTD\$2.8M

MoM29.7%

Average Interest Rate

19.7%

MTD20.3%

MoM-1.3%

Average DTI

14.2%

MTD14.0%

MoM-0.9%



Good Loan Applications

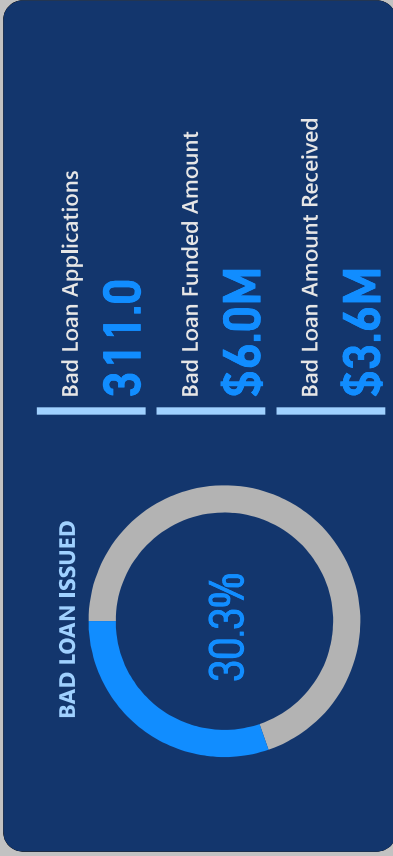
717.0

Good Loan Funded Amount

\$12.9M

Good Loan Amount Received

\$17.4M



This report highlights a positive trend in loan performance, with a strong percentage of good loans, effective repayment rates, and a stable DTI ratio. The insights derived from this analysis can guide decision-makers in optimizing loan strategies and addressing challenges related to bad loans.

State

All

Grade

F

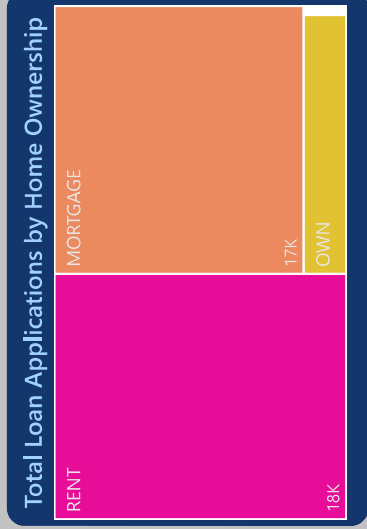
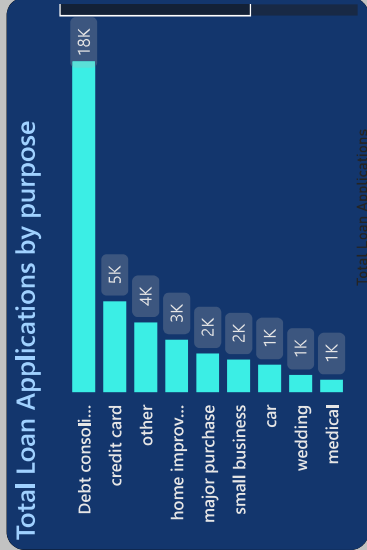
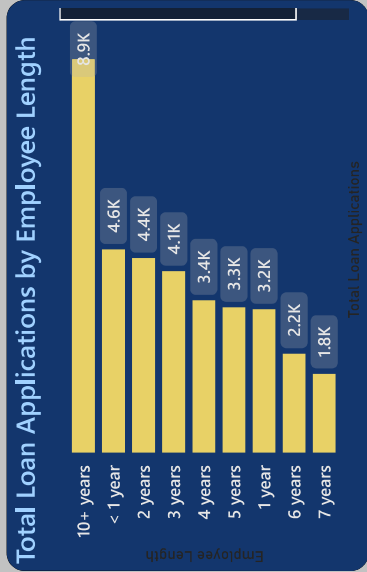
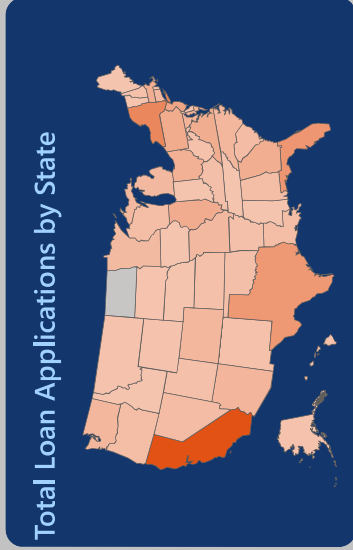
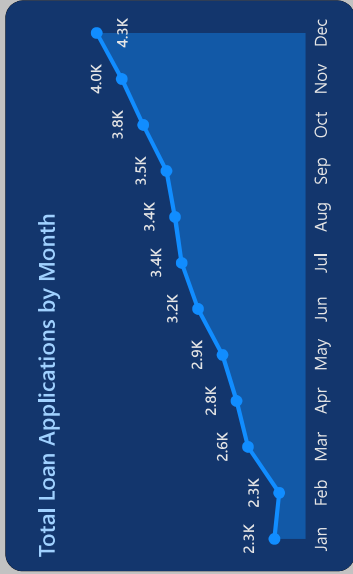

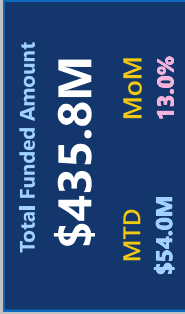
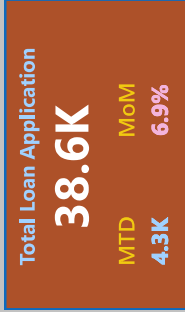
Purpose

All

## LOAN STATUS

Loan Status	Total Loan Applications	Total Funded Amount	Total Amount Received	MTD Funded Amount	MTD Amount Received	MTD Avg Interest Rate	MTD Avg DTI
Charged Off	311	\$60,02,350	\$36,25,544	\$9,54,450	\$6,41,327	20.51%	13.86%
Current	71	\$15,79,925	\$22,35,646	\$3,66,275	\$5,21,876	21.41%	12.44%
Fully Paid	646	\$1,13,28,175	\$1,51,55,548	\$12,69,475	\$16,41,481	20.00%	14.51%
Grand Total	1028	\$1,89,10,450	\$2,10,16,738	\$25,90,200	\$28,04,684	20.34%	14.04%

# BANK LOAN REPORT | OVERVIEW



Select Measure

Total Loan Applications

State

All

Grade

All

Good vs Bad Loans

All

## BANK LOAN REPORT | DETAILS

Total Loan Application

38.6K

MTD  
4.3K

MoM  
6.9%

Total Funded Amount

\$435.8M

MTD  
\$54.0M

MoM  
13.0%

Total Amount Received

\$473.1M

MTD  
\$58.1M

MoM  
15.8%

Average Interest Rate

12.0%

MTD  
12.4%

MoM  
3.5%

Average DTI

13.3%

MTD  
13.7%

MoM  
2.7%

Select Measure

Total Loan Applications

State

All

Grade

All

Good vs Bad Loans

All

Id	Purpose	Home Ownership	Grade	Sub Grade	Issue Date	Total Funded Amount	Interest Rate	Installment	Total Amount Received
989285	Debt consolidation	RENT	G	G1	11 October 2021	\$35,000	0.23	981.45	\$58,564
812976	Debt consolidation	MORTGAGE	G	G2	11 August 2021	\$35,000	0.22	976.24	\$58,480
972576	credit card	MORTGAGE	F	F5	11 October 2021	\$35,000	0.22	973.64	\$57,835
874599	Debt consolidation	MORTGAGE	G	G3	11 September 2021	\$35,000	0.23	983.66	\$56,849
768930	small business	MORTGAGE	F	F3	11 June 2021	\$35,000	0.21	946.68	\$56,663
674448	Debt consolidation	MORTGAGE	G	G2	11 February 2021	\$35,000	0.20	936.66	\$56,199
914211	Debt consolidation	MORTGAGE	F	F1	11 October 2021	\$35,000	0.21	944.71	\$55,907
772157	small business	RENT	G	G1	11 June 2021	\$35,000	0.22	968.86	\$55,769
1057770	Debt consolidation	MORTGAGE	E	E5	11 December 2021	\$35,000	0.20	933.14	\$55,139
833224	Debt consolidation	MORTGAGE	F	F2	11 August 2021	\$35,000	0.21	939.41	\$55,106
698163	home improvement	MORTGAGE	G	G2	11 March 2021	\$35,000	0.20	936.66	\$54,774
762870	Debt consolidation	OWN	E	E4	11 May 2021	\$35,000	0.19	913.52	\$54,746
768153	home improvement	MORTGAGE	F	F2	11 June 2021	\$35,000	0.21	939.41	\$54,715
1057239	Debt consolidation	RENT	E	E3	11 December 2021	\$35,000	0.19	916.03	\$54,427
1034299	credit card	MORTGAGE	E	E3	11 December 2021	\$35,000	0.19	916.03	\$54,287
1008529	Debt consolidation	MORTGAGE	E	E5	11 November 2021	\$35,000	0.20	933.14	\$54,182
733401	credit card	RENT	G	G4	11 April 2021	\$35,000	0.21	951.21	\$54,132
821705	Debt consolidation	MORTGAGE	E	E4	11 July 2021	\$35,000	0.19	913.52	\$54,112
970684	Debt consolidation	RENT	E	E4	11 October 2021	\$35,000	0.20	925.54	\$54,005
1011008	Debt consolidation	MORTGAGE	F	F2	11 November 2021	\$35,000	0.20	916.03	\$53,953