



ROAD ACCIDENT ANALYSIS

Weather Conditions

All

Road Surface

All

CY Casualties

195.7K

-11.9%

Total CY Accidents

144.4K

-11.7%

CY Fatal Casualties

1.5K

-35.6%

CY Serious Casualties

27.0K

-16.2%

CY Slight Casualties

165.8K

-10.6%



Agricultural

399



Bike

15610



Bus

6573



Car

155804



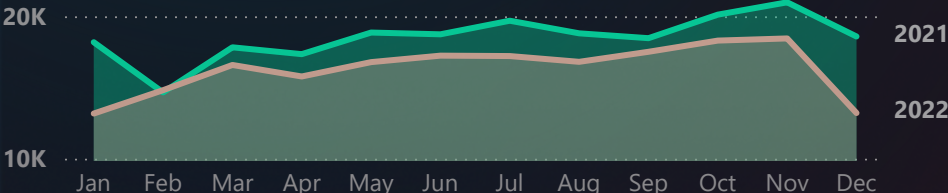
Other

1446

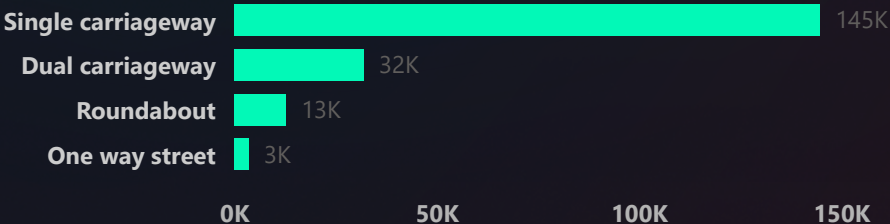


Van

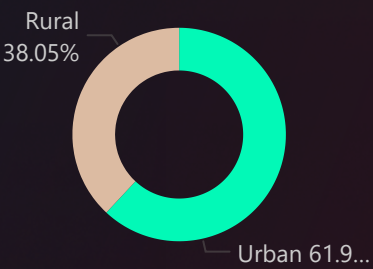
CY Casualties vs PY Casualties Monthly Trend



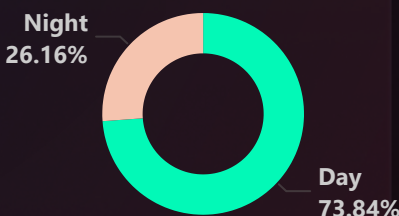
Casualties by Road Type



Casualties by Urban/ Rural



Casualties by Light Condition



Casualties by Location

