


Select Confirmed Cases Range

Category, Country

Filter Category, Country

By Confirmed



☒ >= 1000

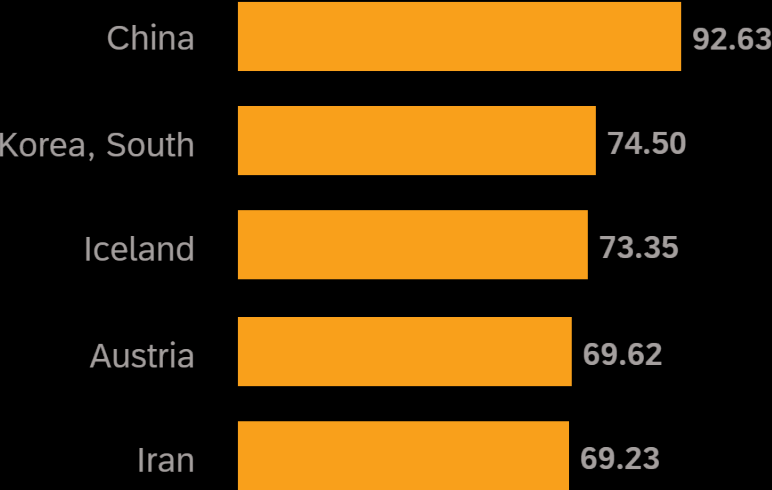
Select dimension

☐ Province/State

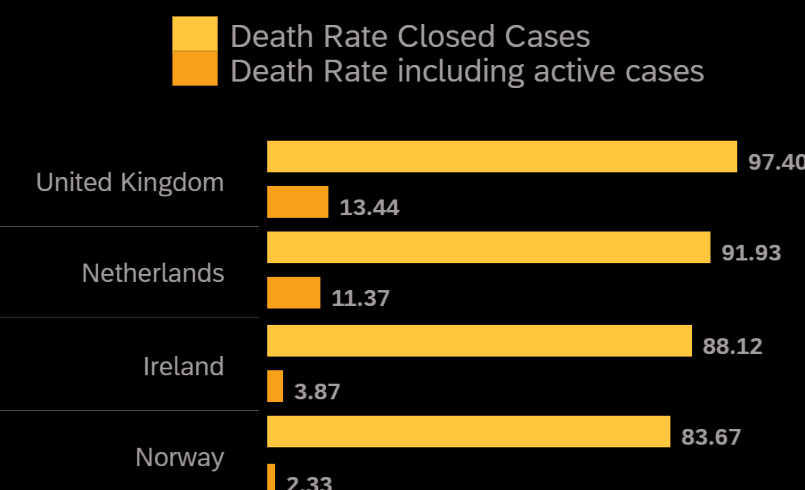
☒ Country

# Top 5 countries by confirmed cases ,Active cases ,Mortality Rate and Recovery Rate

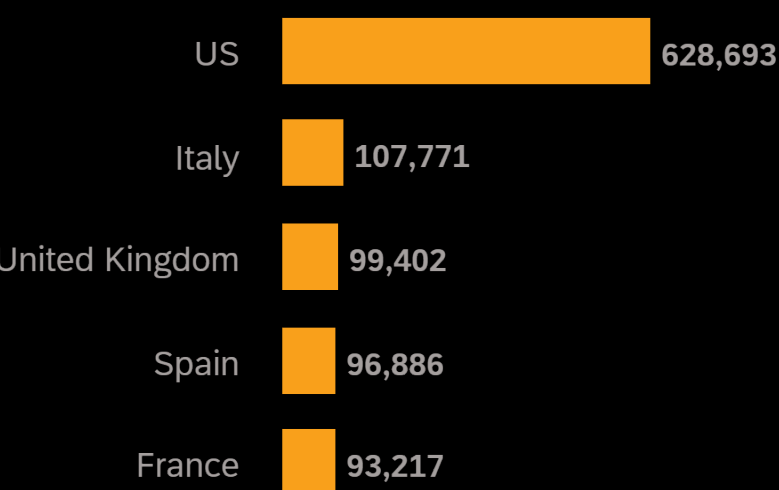
Recovery Rate % per Country



Mortality Rate % per Country



Active/Current cases per Country



	Confirmed	Deaths	Recovered
Country			
US	732,197	38,664	64,840
Spain	191,726	20,043	74,797
Italy	175,925	23,227	44,927
France	149,149	19,345	36,587
Germany	143,342	4,459	85,400
United Kingdom	115,214	15,409	41,400

2,317,758

Confirmed

159,509

Deaths


581,345

Recovered

185

Affected Countries

Select Country

-  Country
- ☒

 All
- ☒

 Afghanistan
- ☒

 Albania
- ☒

 Algeria
- ☒

 Andorra
- ☒

 Angola
- ☒

 Antigua and Barbuda
- ☒

 Argentina
- ☒

 Armenia
- ☒

 Australia
- ☒

 Austria
- ☒

 Azerbaijan
- ☒

 Bahamas
- ☒

 Bahrain
- ☒

 Bangladesh
- ☒

 Barbados
- ☒

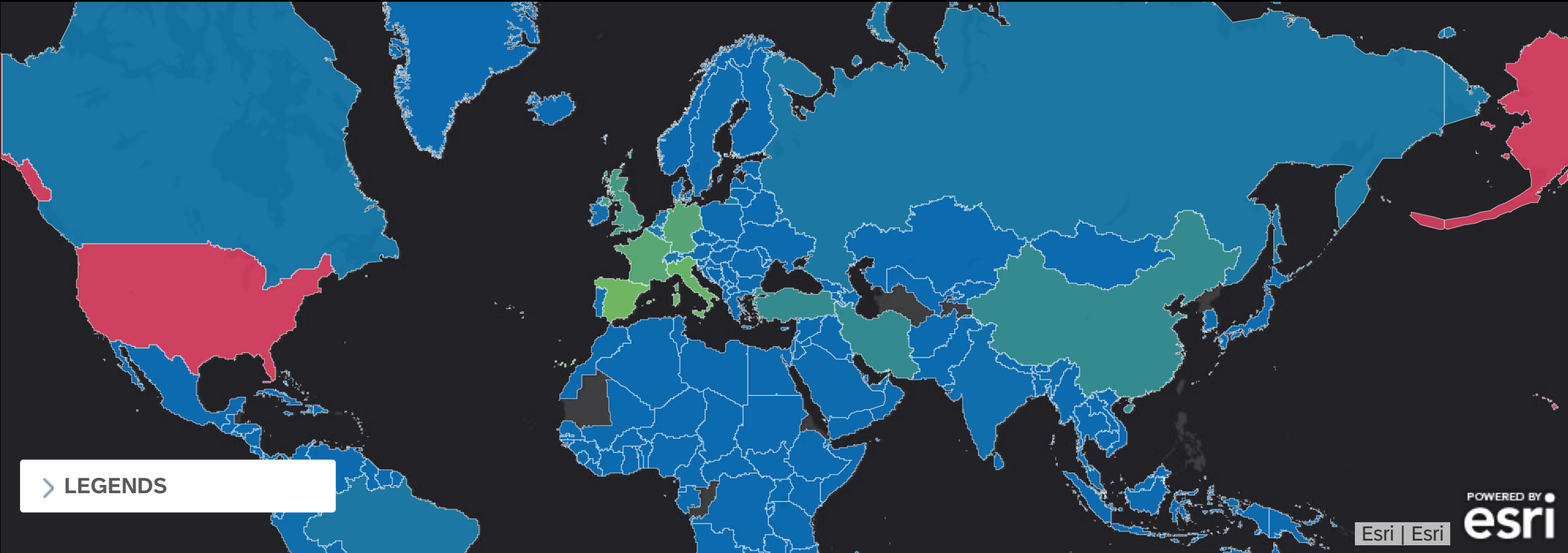
 Belarus
- ☒

 Belgium
- ☒

 Belize
- ☒

 Benin
- ☐

 --



Select Country

Detailed view for Afghanistan, Albania, Algeria, Andorra, Angola, Ant

Detailed view by province

- ☒ All
- ☐ Afghanistan
- ☐ Albania
- ☐ Algeria
- ☐ Andorra
- ☐ Angola
- ☐ Antigua and Barbuda
- ☐ Argentina
- ☐ Armenia
- ☐ Australia
- ☐ Austria
- ☐ Azerbaijan
- ☐ Bahamas

2,317,758

Confirmed

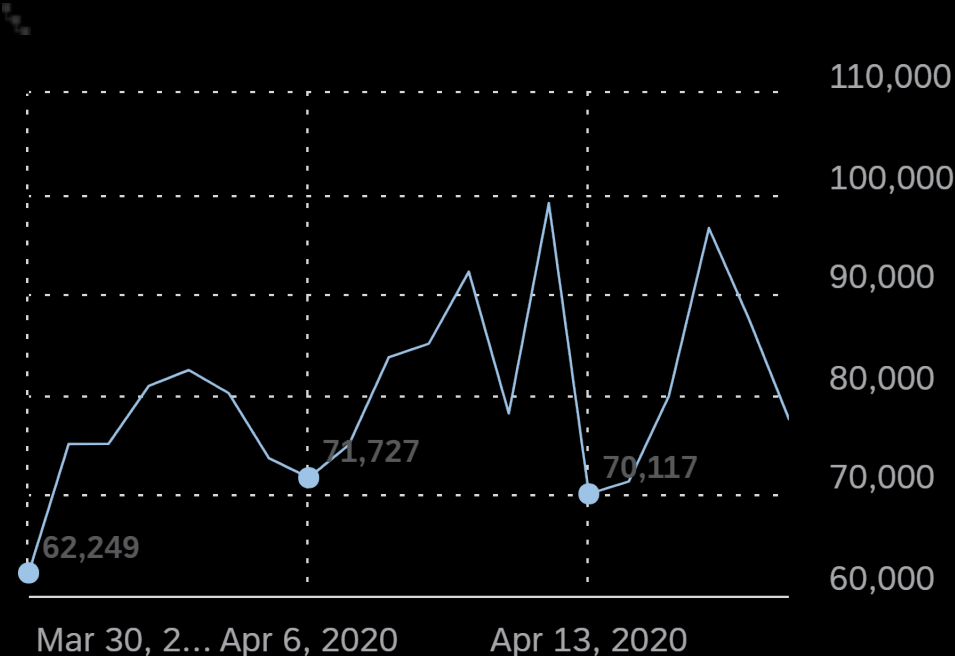
159,509

Deaths

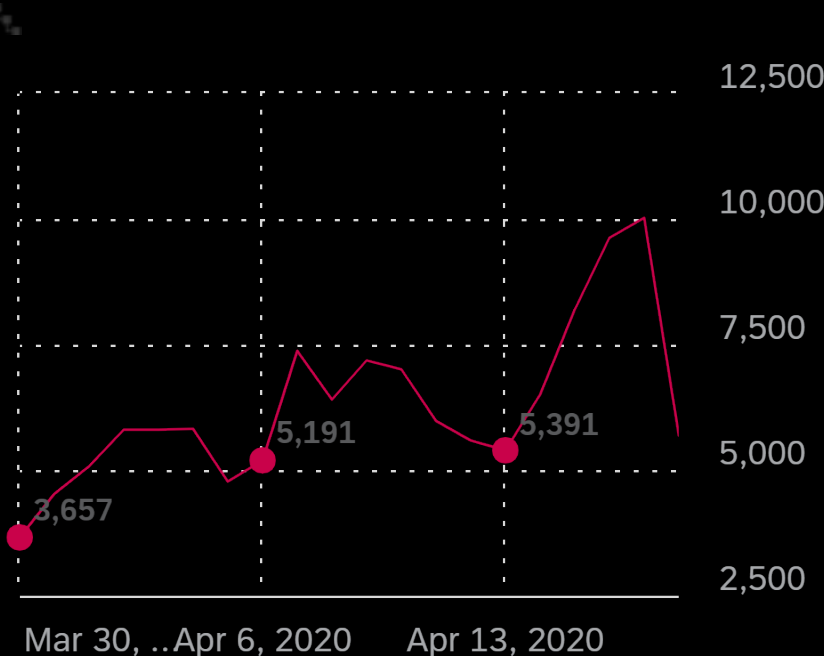
581,345

Recovered

Confirmed Cases for past 20 days



Mortalities for past 20 days



	Confirmed	Deaths	Recovered
Province/State			
Not defined	2,190,420.00	153,339.00	498,338.00
Hubei	68,128.00	4,512.00	63,494.00
Quebec	17,521.00	688.00	—
Ontario	11,013.00	564.00	—
New South Wales	2,926.00	26.00	1,379.00
Alberta	2,562.00	51.00	—
British Columbia	1,618.00	78.00	—
Guangdong	1,579.00	8.00	1,482.00
Victoria	1,319.00	14.00	1,172.00
Henan	1,276.00	22.00	1,254.00
Zhejiang	1,268.00	1.00	1,246.00
Hong Kong	1,024.00	4.00	568.00
Hunan	1,019.00	4.00	1,015.00
Queensland	1,015.00	6.00	738.00
Anhui	991.00	6.00	984.00
Jiangxi	937.00	1.00	936.00
Heilongjiang	892.00	13.00	472.00
Shandong	787.00	7.00	765.00
Jiangsu	653.00	0.00	643.00
Nova Scotia	619.00	7.00	—



Country



All



Afghanistan



Albania



Algeria



Andorra



Angola



Antigua and Barbuda



Argentina



Armenia



Australia



Austria



Azerbaijan



Bahamas

# Forecast for confirmed cases per Day: (All)



Forecast

From

Jan 22, 2020

To

May 5, 2020



Country

Total Cases Trend: (All)

- ☒ All
- ☒ Afghanistan
- ☒ Albania
- ☒ Algeria
- ☒ Andorra
- ☒ Angola
- ☒ Antigua and Barbuda
- ☒ Argentina
- ☒ Armenia
- ☒ Australia
- ☒ Austria
- ☒ Azerbaijan
- ☒ Bahamas

  Forecast

4,000,000

3,000,000

2,000,000

1,000,000

0

Jan

Feb

Mar

Apr

May

Q1

Q2

2020

654

2,118

6,166

16,787

30,794

42,762

66,885

75,136

78,572

81,388

88,369

97,886

113,590

156,101

242,570

418,041

720,140

1,013,466

1,321,481

1,657,526

1,976,191

2,240,190

# Comparison of India with other countries for Past 30 days

Select Country

Total Cases

Cases Per Day

Confirmed - YTD

Confirmed

- ☐ All
- ☒ India
- ☒ US
- ☒ Spain
- ☒ Italy
- ☒ United Kingdom
- ☐ China

Confirmed - YTD

Confirmed

United Kingdom US Spain Italy India

United Kingdom US Spain Italy India

