



HR dashboard: Presence Insights

April, 2022

May, 2022

June, 2022

91.83%

Present %

10.00%

WFH %

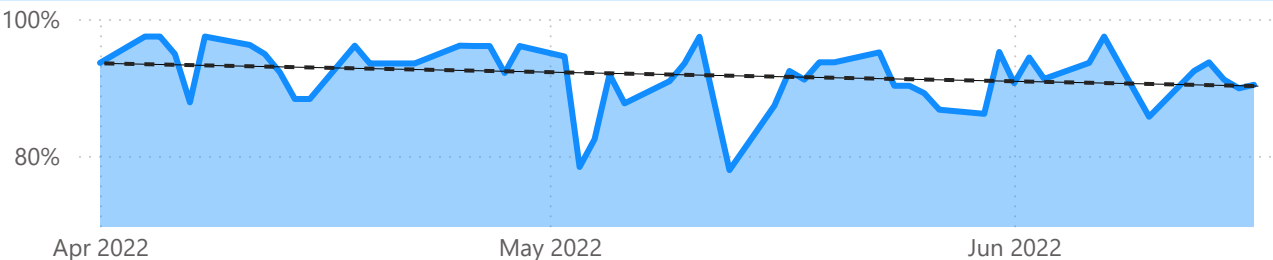
1.10%

SL %

Name	Present %	WFH %	SL %
Aditya Walls	93.33%	7.14%	0.00%
Adriel Pace	98.21%	5.45%	0.00%
Adyson Moyer	98.21%	10.91%	0.00%
Alexander Davenport	100.00%	100.00%	0.00%
Alyson Huber	100.00%	0.00%	0.00%
Ana Little	76.36%	0.00%	1.82%
Total	91.83%	10.00%	1.10%

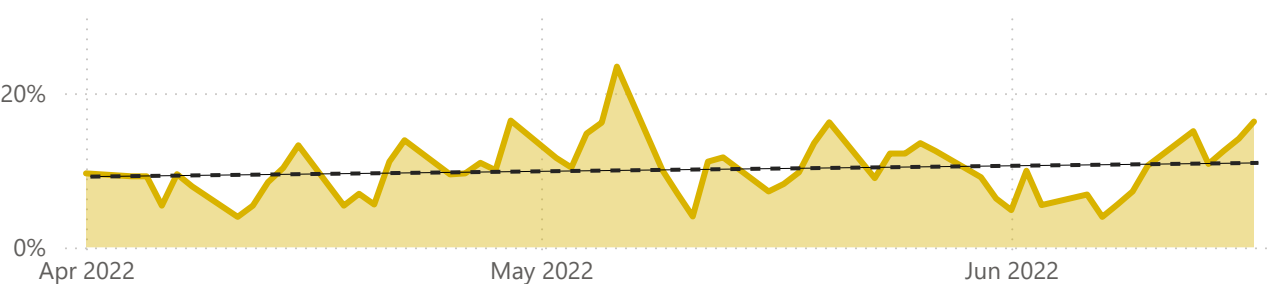
Name	01 April 2022	04 April 2022	05 April 2022
Aditya Walls			
Adriel Pace	P	P	P
Adyson Moyer	P	P	P
Alexander Davenport			
Alyson Huber			
Ana Little	P	P	HPL
Andrew Cummings	P	P	P
April Ayers	P	P	P
Athena Rios			
Ayanna Atkins	WFH	P	P
Bo Cordova	P	P	P

Present % by Date



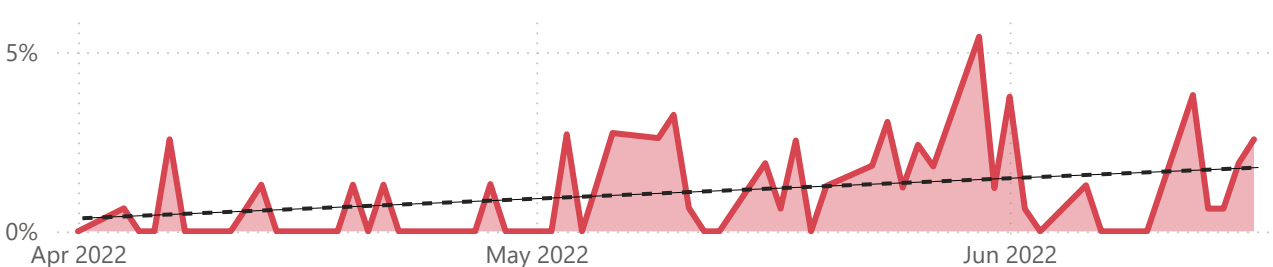
Day of week	Present %
Mon	93.21%
Tue	93.03%
Wed	92.11%
Thu	90.72%
Fri	90.19%
Total	91.83%

WFH % by Date



Day of week	WFH %
Tue	8.11%
Wed	8.43%
Mon	8.77%
Thu	11.51%
Fri	13.01%
Total	10.00%

SL % by Date



Day of week	SL %
Mon	1.62%
Tue	1.22%
Thu	1.05%
Wed	0.93%
Fri	0.70%
Total	1.10%