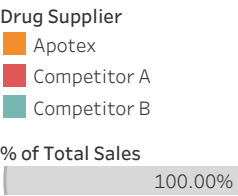
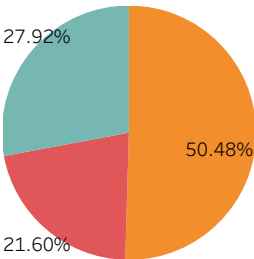



Apotex Data Analysis

Overall Market Share Analysis- Apotex Vs C..	Market Share Analysis By Product- Apotex V..	Sales Analysis-Region Wise	Apotex Sales Analysis - Year -On- Year	Apotex Sales Performance Analysis..	Sales and Quantity By Drug Supplier - Year-..
--	--	----------------------------	--	-------------------------------------	---



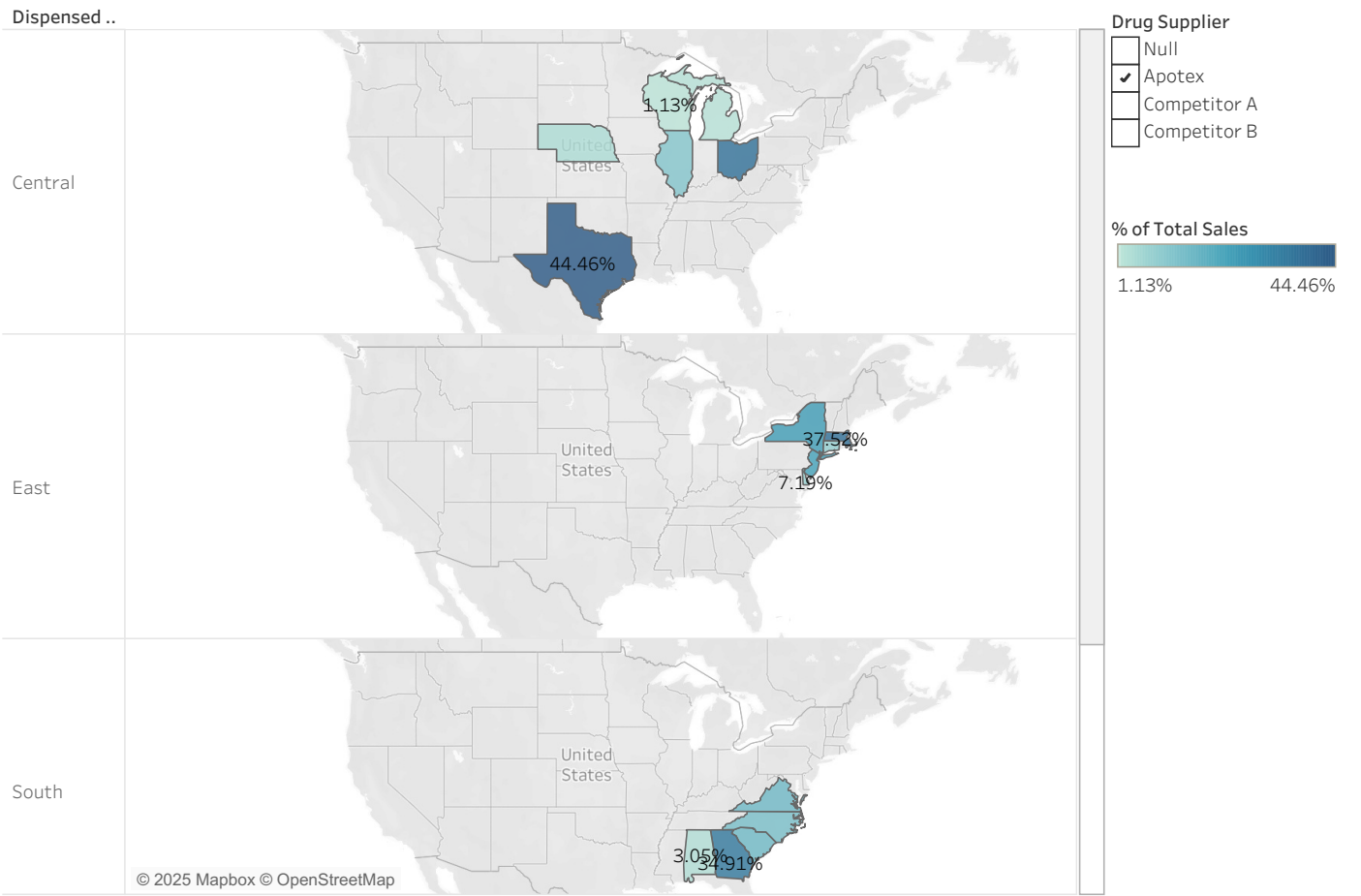
Apotex Data Analysis

Overall Market Share Analysis- Apotex Vs C..	Market Share Analysis By Product- Apotex V..	Sales Analysis-Region Wise	Apotex Sales Analysis - Year -On- Year	Apotex Sales Performance Analysis..	Sales and Quantity By Drug Supplier - Year-..
--	--	----------------------------	--	-------------------------------------	---



Apotex Data Analysis

Overall Market Share Analysis- Apotex Vs C..	Market Share Analysis By Product- Apotex V..	Sales Analysis-Region Wise	Apotex Sales Analysis - Year -On- Year	Apotex Sales Performance Analysis..	Sales and Quantity By Drug Supplier - Year-..
--	--	----------------------------	--	-------------------------------------	---



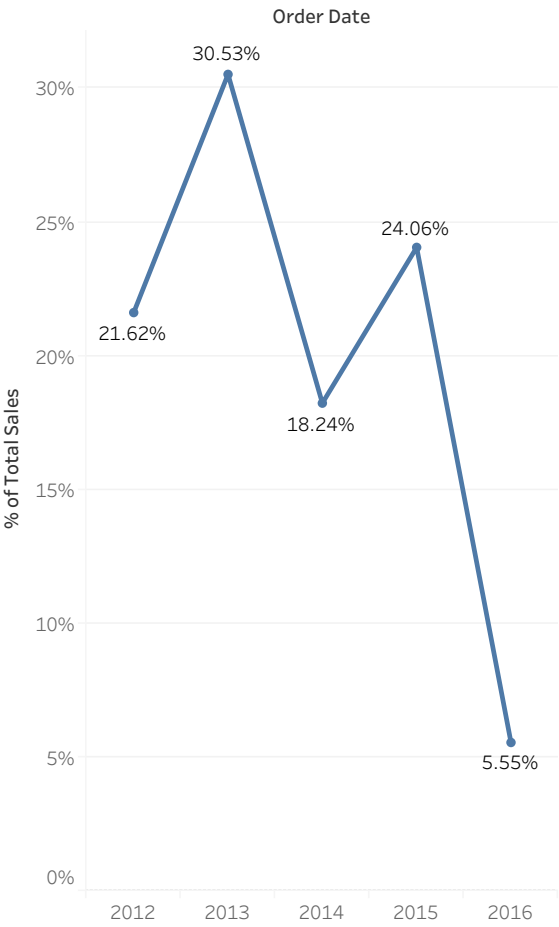
Apotex Data Analysis

Overall Market ..	Market Share Analysis By Product- Apotex V..	Sales Analysis-Region Wise	Apotex Sales Analysis - Year -On- Year	Apotex Sales Performance Analysis..	Sales and Quantity By Drug Supplier - Year-..	Sales By Market Se..
-------------------	--	----------------------------	--	-------------------------------------	---	----------------------



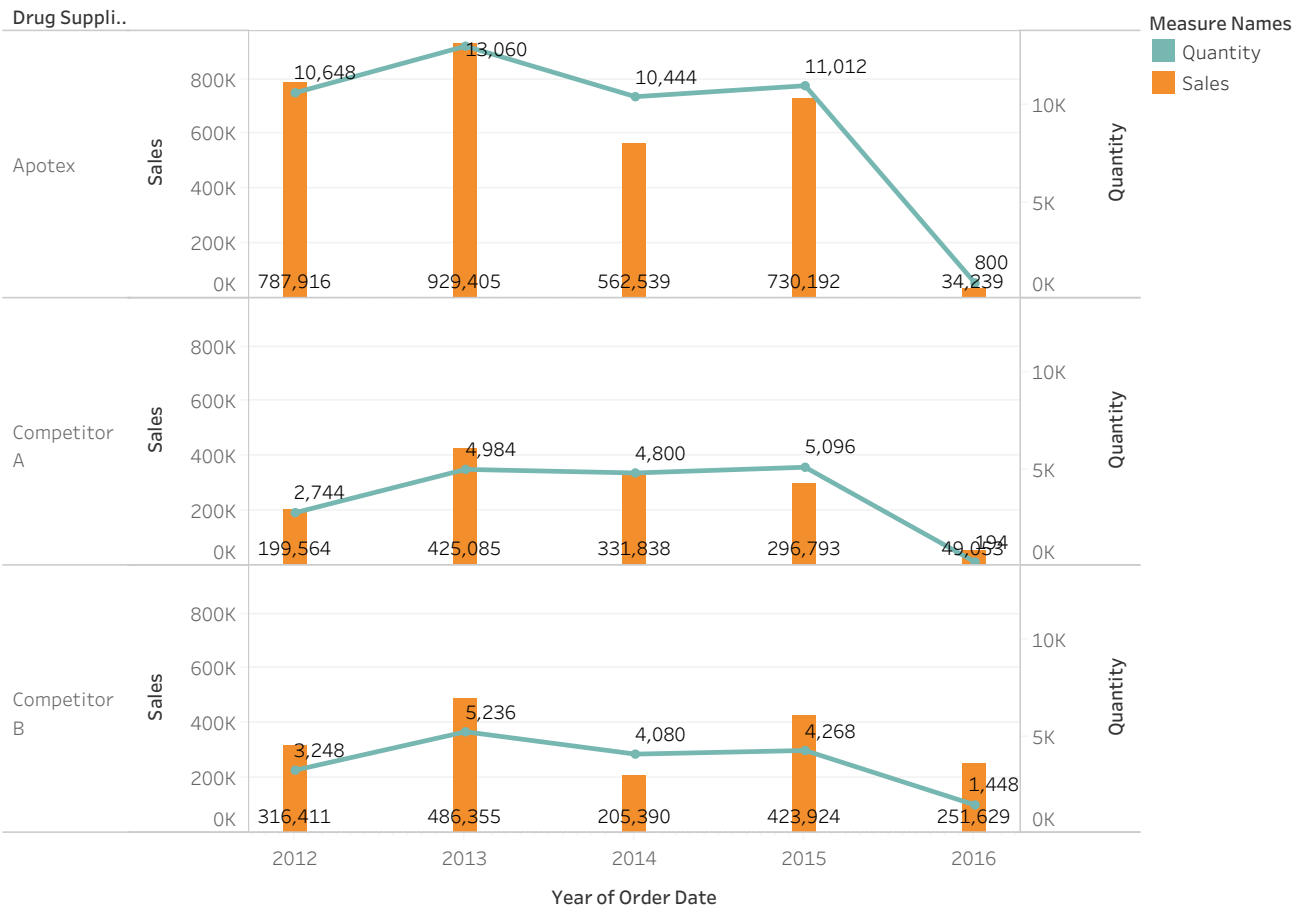
Apotex Data Analysis

Market Share A..	Sales Analysis-Region Wise	Apotex Sales Analysis - Year -On- Year	Apotex Sales Performance Analysis..	Sales and Quantity By Drug Supplier - Year-..	Sales By Market Segment and Drug Do..	Profit Analysis- ..
------------------	----------------------------	--	-------------------------------------	---	---------------------------------------	---------------------



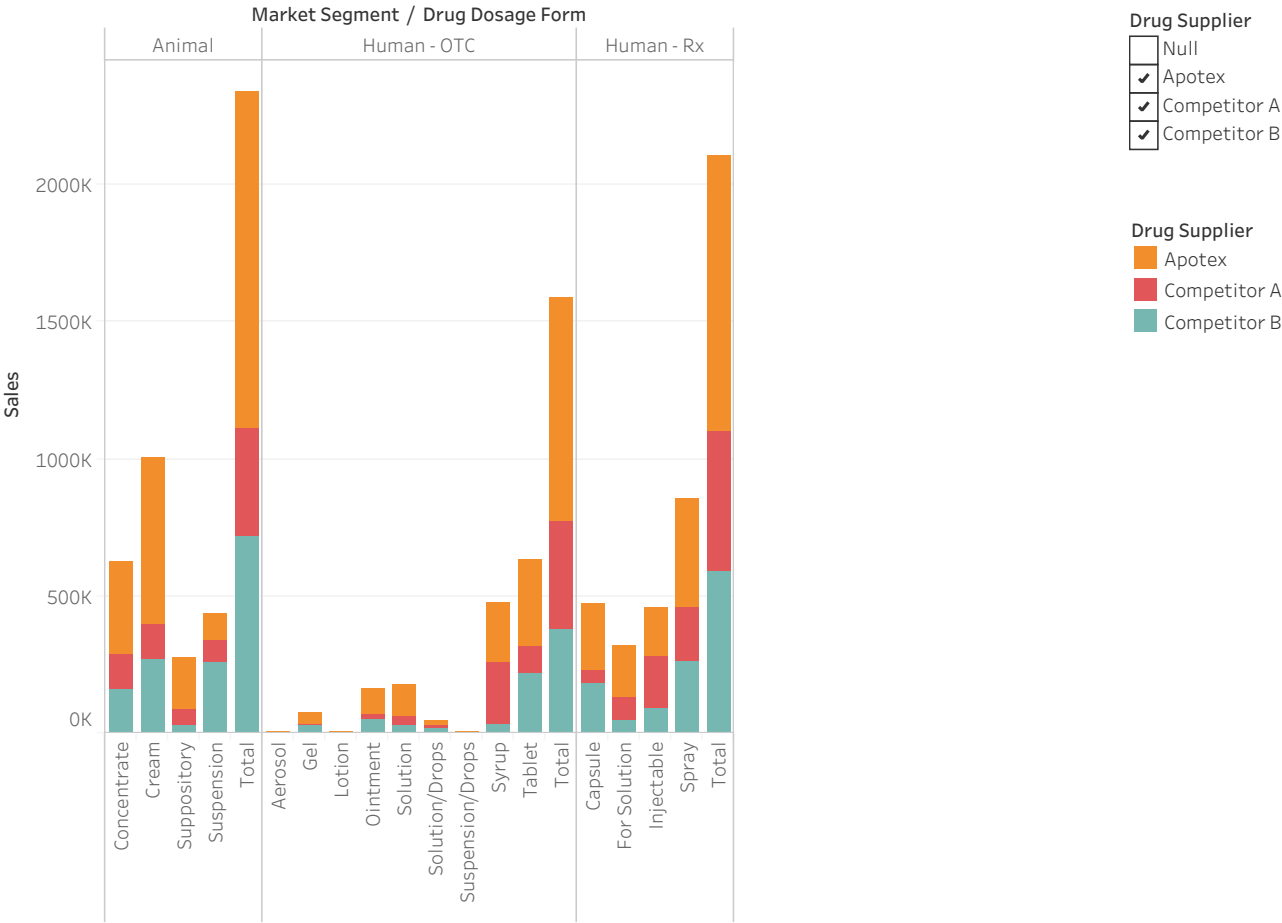
Apotex Data Analysis

Sales Analysis..	Apotex Sales Analysis - Year -On- Year	Apotex Sales Performance Analysis..	Sales and Quantity By Drug Supplier - Year-..	Sales By Market Segment and Drug Do..	Profit Analysis- Region Wise	Year-On- Year Profi..
------------------	--	-------------------------------------	---	---------------------------------------	------------------------------	-----------------------



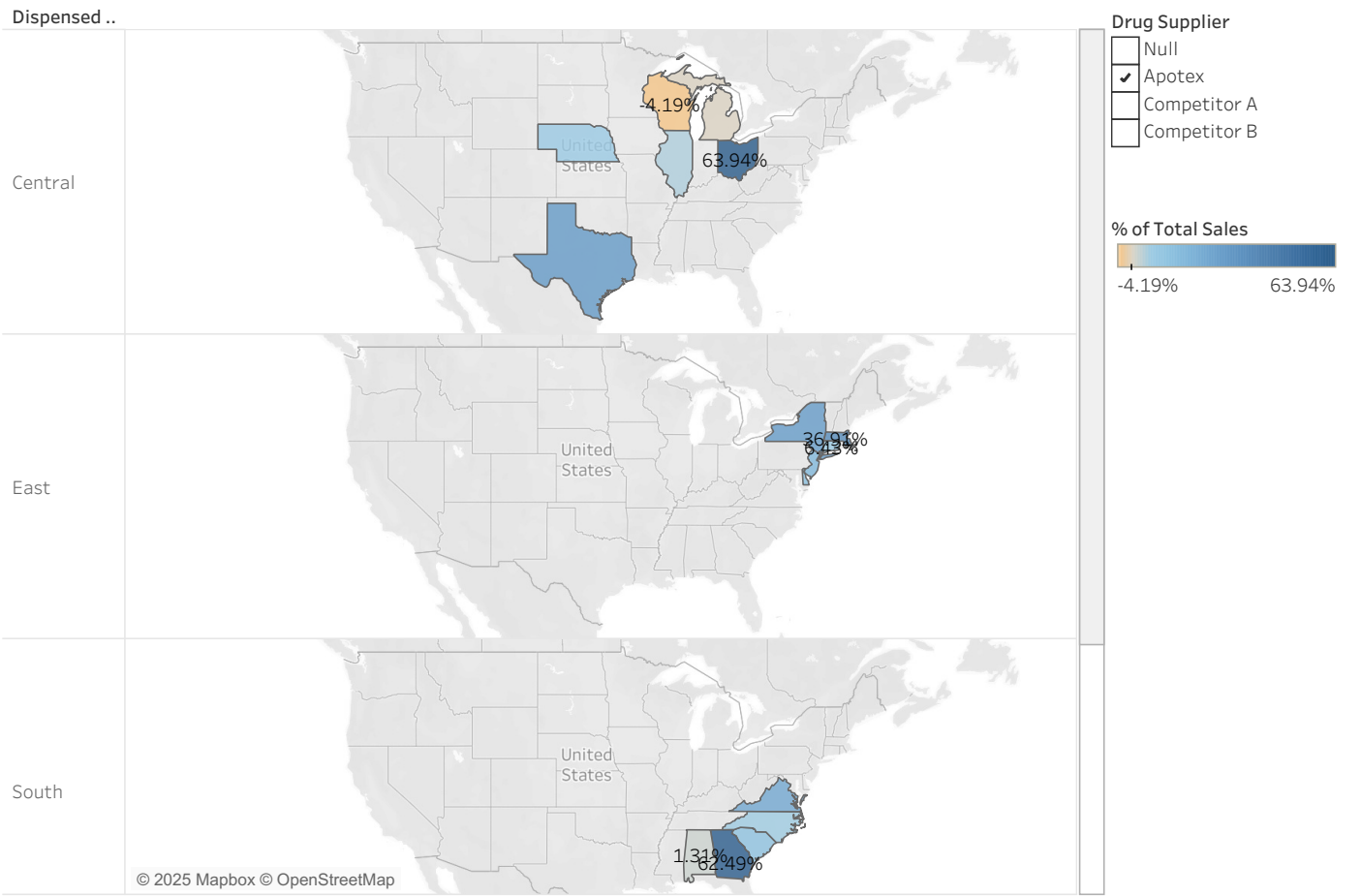
Apotex Data Analysis

Apotex Sales A..	Apotex Sales Performance Analysis..	Sales and Quantity By Drug Supplier - Year-..	Sales By Market Segment and Drug Do..	Profit Analysis- Region Wise	Year-On-Year Profit Analysis Apotex Vs Co..	Profit By Market Se..
------------------	-------------------------------------	---	---------------------------------------	------------------------------	---	-----------------------



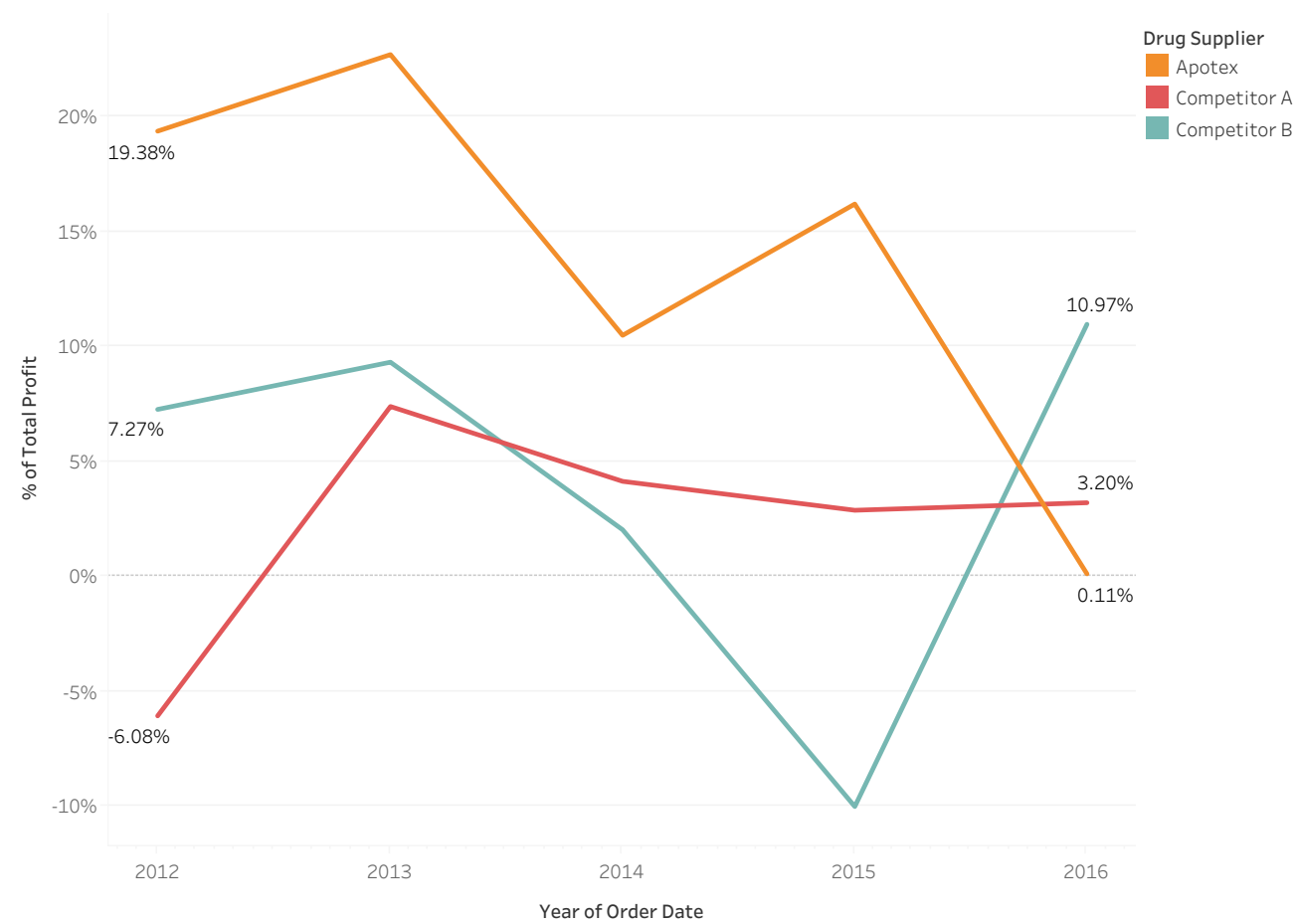
Apotex Data Analysis

Apotex Sales P..	Sales and Quantity By Drug Supplier - Year-..	Sales By Market Segment and Drug Do..	Profit Analysis- Region Wise	Year-On-Year Profit Analysis Apotex Vs Co..	Profit By Market Segment and Drug Do..	Product Base Marg..
------------------	---	---------------------------------------	------------------------------	---	--	---------------------



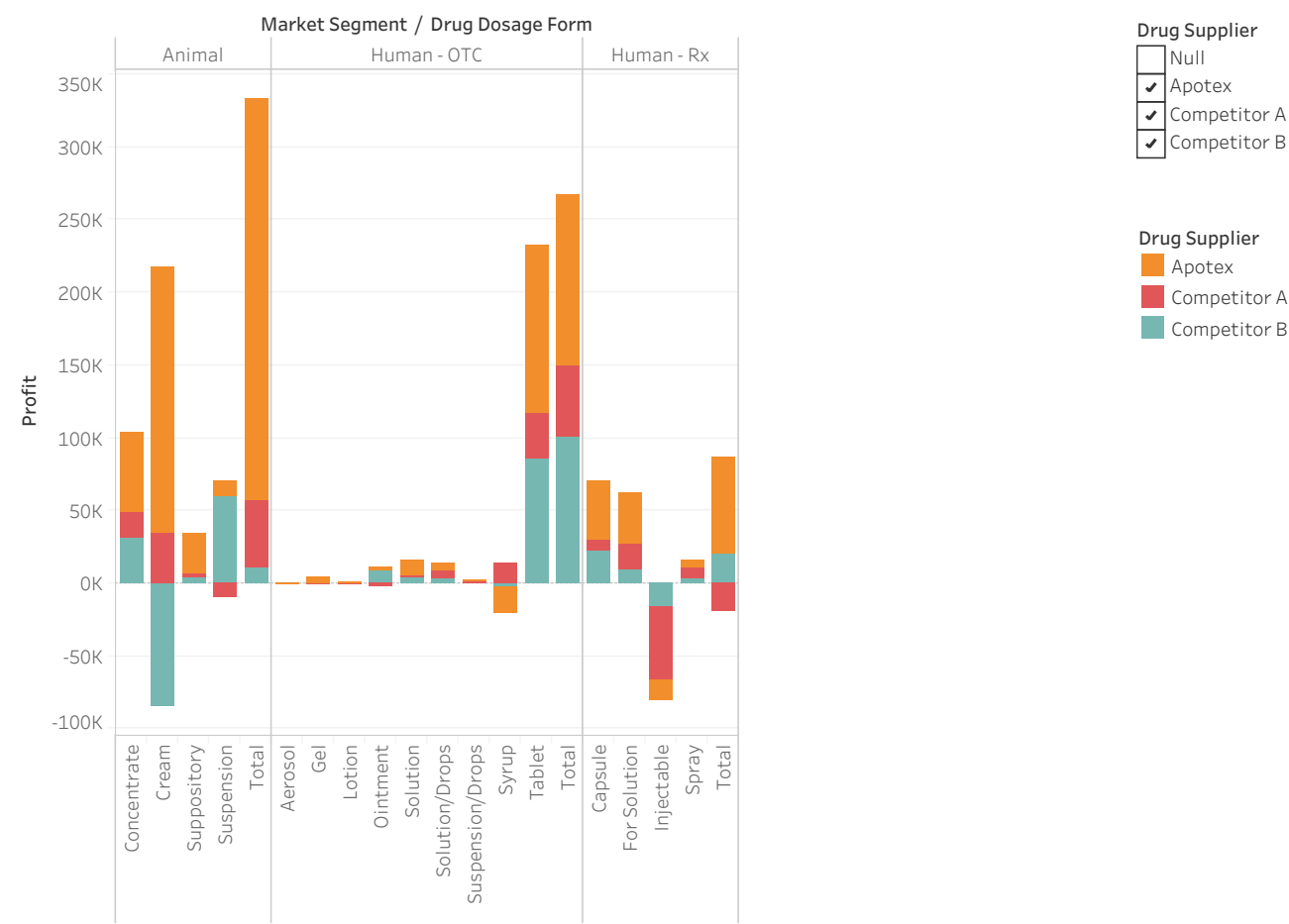
Apotex Data Analysis

Sales and Qu..	Sales By Market Segment and Drug Do..	Profit Analysis- Region Wise	Year-On-Year Profit Analysis Apotex Vs Co..	Profit By Market Segment and Drug Do..	Product Base Margin % By Drug Suppliers	Apotex Product B..
----------------	---------------------------------------	------------------------------	---	--	---	--------------------



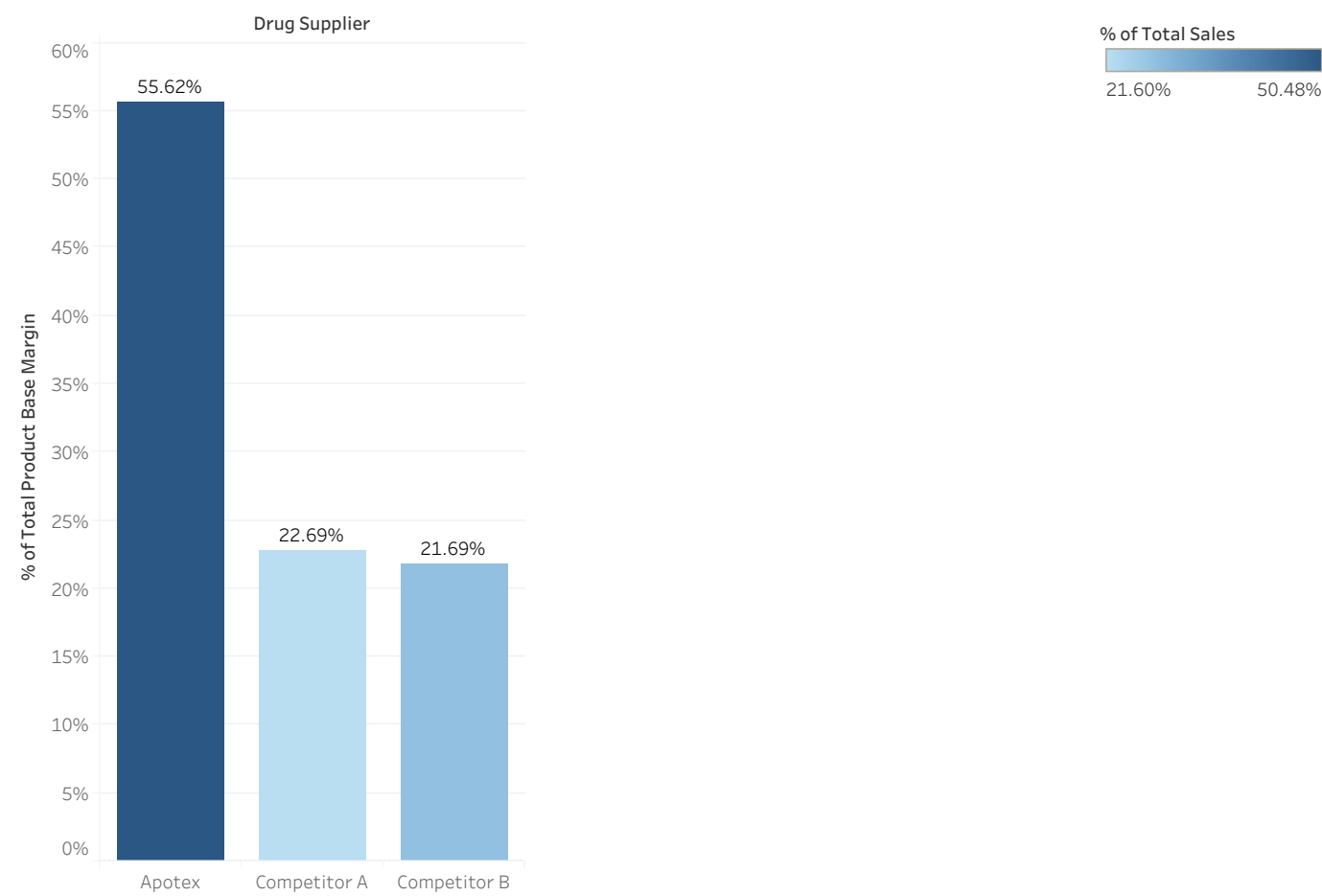
Apotex Data Analysis

Sales By Market ..	Profit Analysis- Region Wise	Year-On-Year Profit Analysis Apotex Vs Co..	Profit By Market Segment and Drug Do..	Product Base Margin % By Drug Suppliers	Apotex Product Base Margin - Product Wis..	Distributio n Cost Ana..
--------------------	------------------------------	---	--	---	--	--------------------------



Apotex Data Analysis

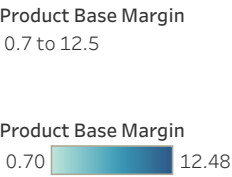
Profit Analysi..	Year-On-Year Profit Analysis Apotex Vs Co..	Profit By Market Segment and Drug Do..	Product Base Margin % By Drug Suppliers	Apotex Product Base Margin - Product Wis..	Distribution Cost Analysis-Region Wise	Distributio n Cost and..
---------------------	--	---	--	---	---	-----------------------------



Apotex Data Analysis

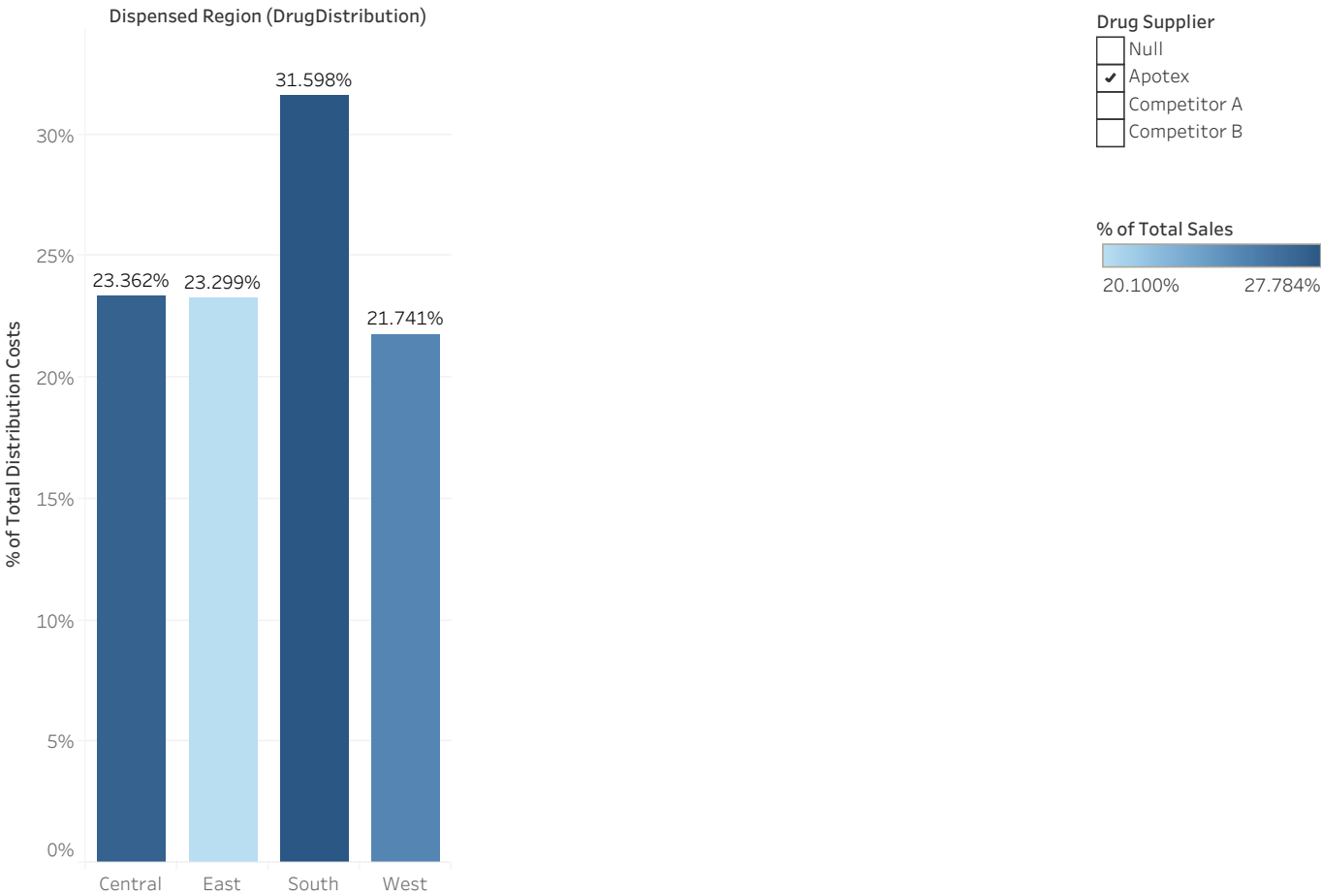
Year-On- Year Pr..	Profit By Market Segment and Drug Do..	Product Base Margin % By Drug Suppliers	Apotex Product Base Margin - Product Wis..	Distribution Cost Analysis-Region Wise	Distribution Cost and Sales By Drug Supplie..	Year-On- Year Distri..
-----------------------	---	--	---	---	--	---------------------------

Drug Name	
Acephen	1.52
Acetaminophen, Caffeine,..	3.60
Acetasol Hc	0.78
Acetohexamide	1.40
Actidil	0.80
Actos	1.52
Adderall Xr 5	2.28
Advair Diskus 500/50	1.16
Aerolate Sr	3.54
Ak-Fluor 25%	2.32
Aktob	3.42
Aldoril D50	1.56
Alimta	4.40
Alinia	6.24
Allopurinol Sodium	1.10
Alocril	2.32
Alphacaine	3.24
Amantadine Hydrochloride	1.38
Amerge	2.28
Amikin	1.76
Aminohippurate Sodium	3.40
Aminosyn 3.5% W/ Dextro..	2.28
Aminosyn li 3.5% In Dextr..	3.12
Aminosyn li 3.5% M In De..	2.28
Aminosyn li 5%	0.98
Aminosyn li 7% W/ Electr..	1.10
Aminosyn li 10% In Plasti..	2.36
Ammonium Chloride 0.9%..	2.24
Ammonium Chloride 0.9%..	1.10



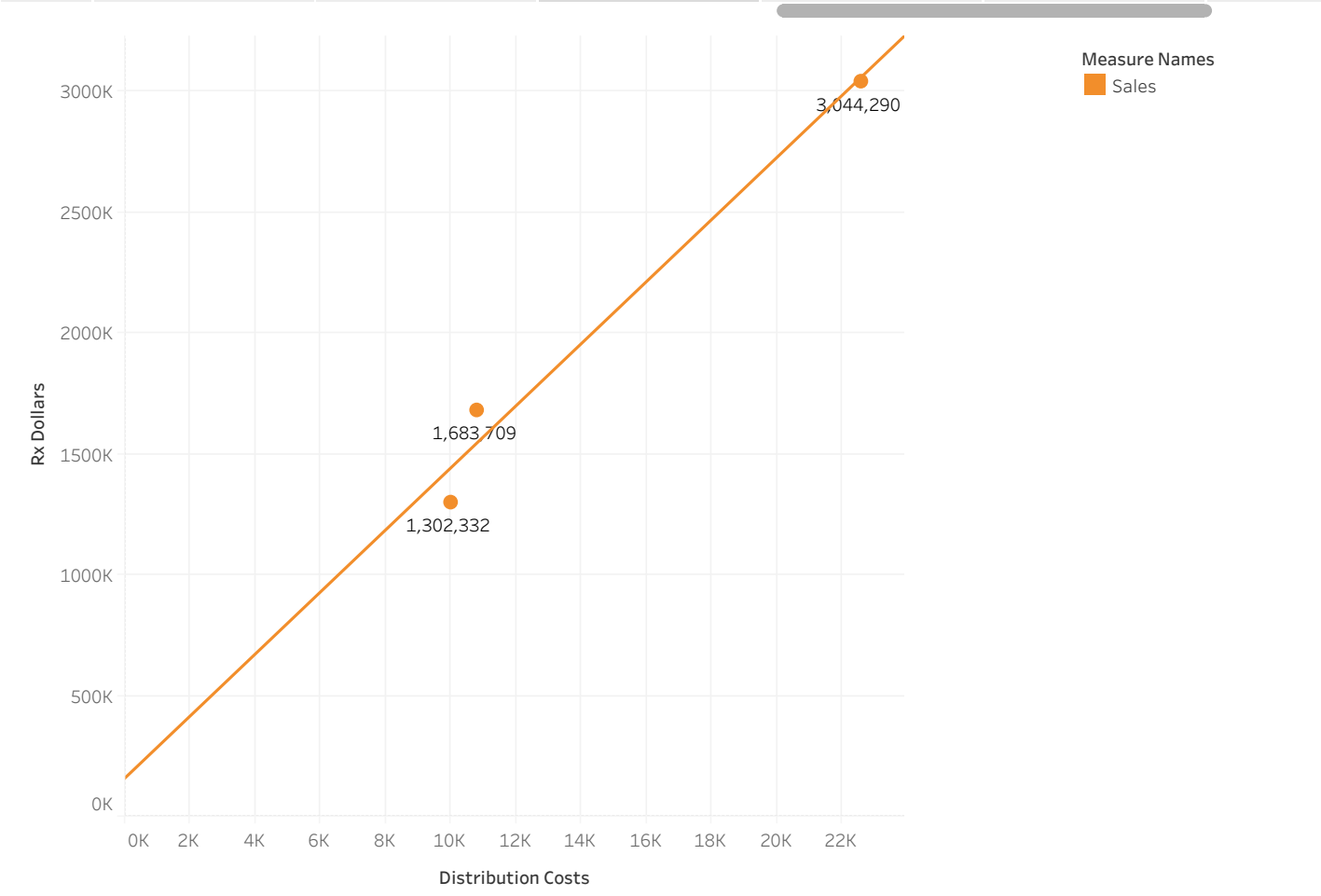
Apotex Data Analysis

Profit By Market ..	Product Base Margin % By Drug Suppliers	Apotex Product Base Margin - Product Wis..	Distribution Cost Analysis-Region Wise	Distribution Cost and Sales By Drug Supplie..	Year-On-Year Distribution Cost %- ..	Discount By Sales
---------------------	---	--	--	---	--------------------------------------	-------------------



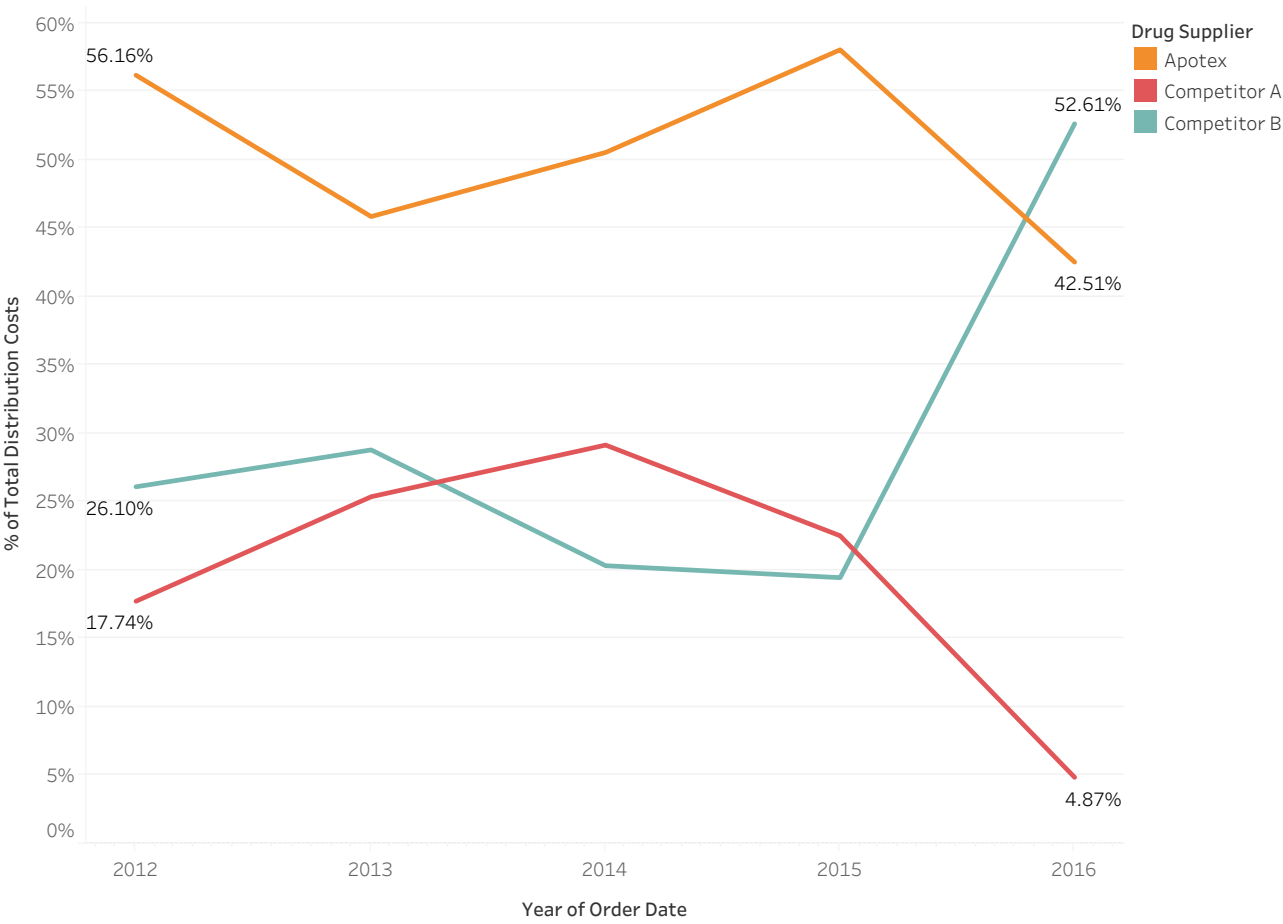
Apotex Data Analysis

Product Base M..	Apotex Product Base Margin - Product Wis..	Distribution Cost Analysis-Region Wise	Distribution Cost and Sales By Drug Supplie..	Year-On-Year Distribution Cost %- ..	Discount By Sales	Discount By Market Se..
------------------	--	--	---	--------------------------------------	-------------------	-------------------------



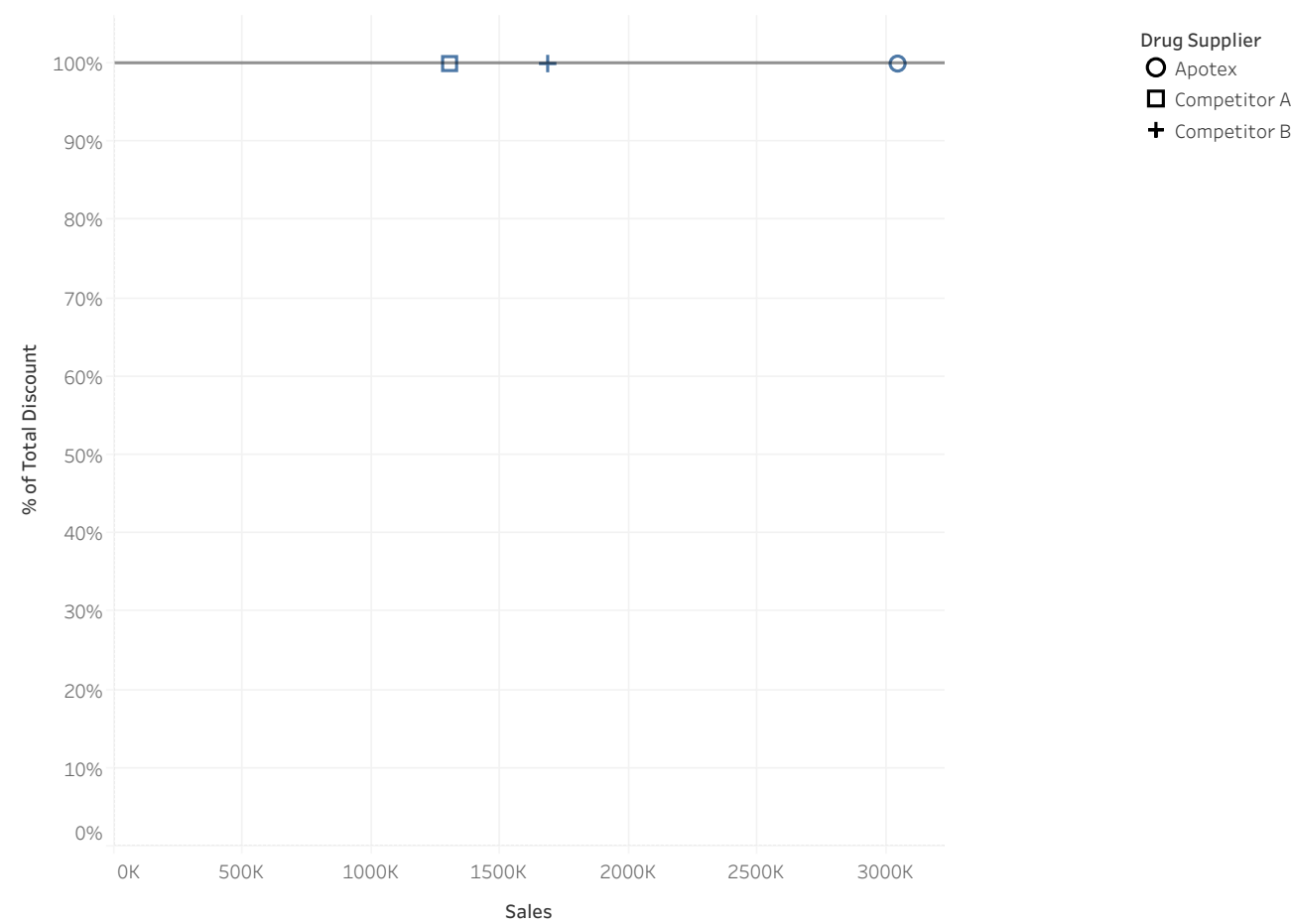
Apotex Data Analysis

Apotex Produc..	Distribution Cost Analysis-Region Wise	Distribution Cost and Sales By Drug Supplie..	Year-On-Year Distribution Cost %- ..	Discount By Sales	Discount By Market Segment-Apotex	Discount Vs Profit By ..
--------------------	---	--	---	-------------------	--------------------------------------	-----------------------------



Apotex Data Analysis

Distribution Cost Analysis-Region Wise	Distribution Cost and Sales By Drug Supplie..	Year-On-Year Distribution Cost %- ..	Discount By Sales	Discount By Market Segment-Apotex	Discount Vs Profit By Market Segment-Apo..
--	---	--------------------------------------	-------------------	-----------------------------------	--



Apotex Data Analysis

Distribution Cost
Analysis-Region Wise

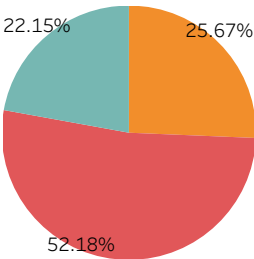
Distribution Cost and
Sales By Drug Supplie..

Year-On-Year
Distribution Cost %- ..

Discount By Sales

Discount By Market
Segment-Apotex

Discount Vs Profit By
Market Segment-Apo..



Market Segment

- Animal
- Human - OTC
- Human - Rx

% of Total Sales

100.00%

Apotex Data Analysis

Distribution Cost Analysis-Region Wise	Distribution Cost and Sales By Drug Supplie..	Year-On-Year Distribution Cost %- ..	Discount By Sales	Discount By Market Segment-Apotex	Discount Vs Profit By Market Segment-Apo..
---	--	---	-------------------	--------------------------------------	---

