

Filter by Month

Jun 22

Filter by City

All

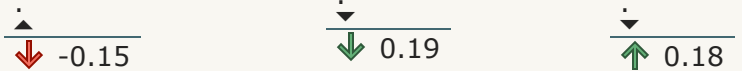
Filter by Class

All

553.9...
Revenue

7.30K
RevPar

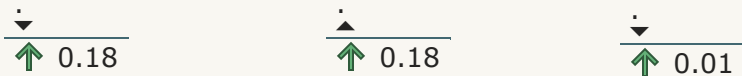
57.60
Occupancy%



1.46K
DSRN

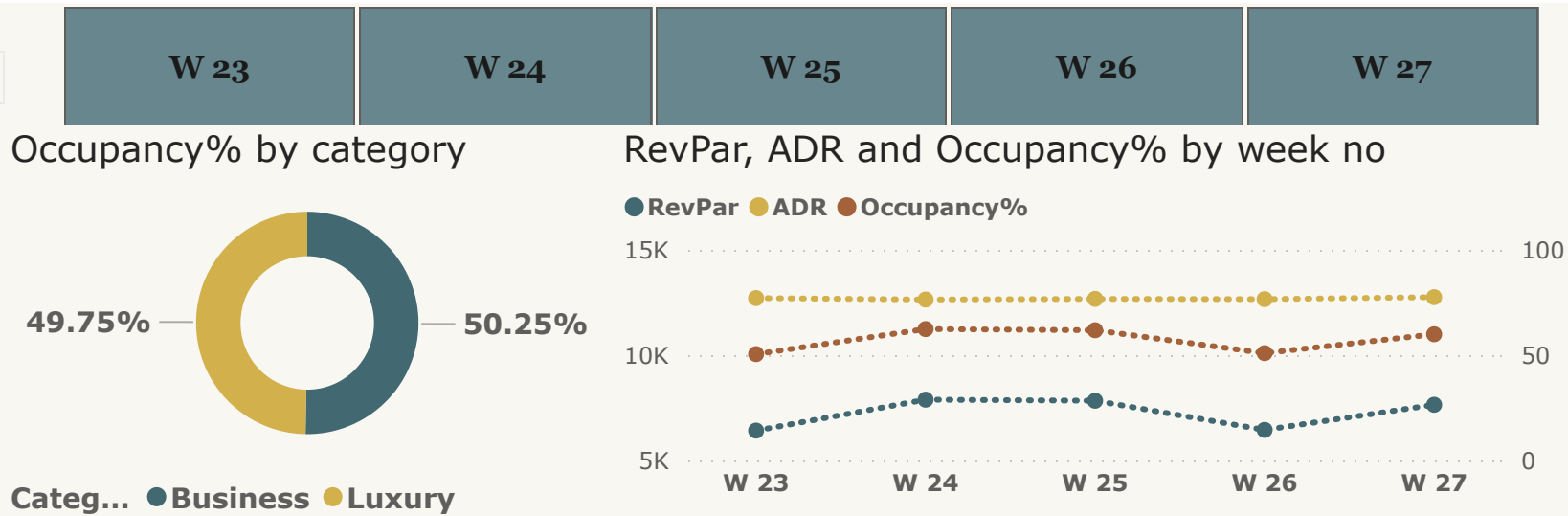
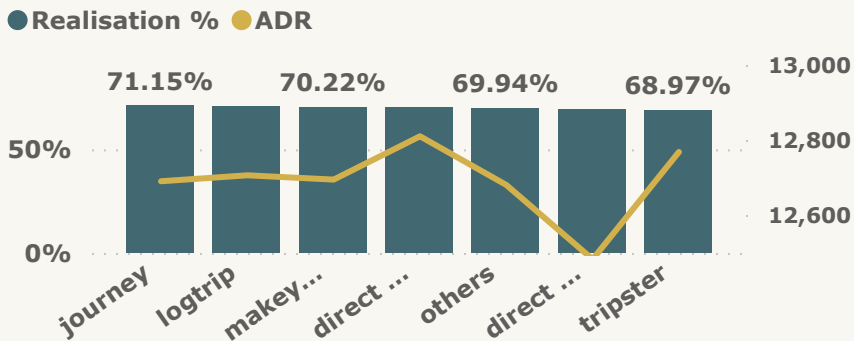
12.68K
ADR

70.0...
Realisation %



Day_type	Occupancy%	RevPar	Realisation %
Weekdays	56.18	7,125.61	69.93%
Weekend	61.49	7,794.43	70.37%
Total	57.60	7,303.96	70.05%

Realisation % and ADR by booking_platform



proper ty_id	property _name	city	Revenue	RevPar	Occup ancy %	ADR	DBRN	DSRN	DURN	Realisati on %	Cand lation %
1956 3	Atliq Palace	Bangalo re	22M	6,780.67	53.64	12,642	59.00	59.00	40.97	69.44%	25.8
1956 2	Atliq Bay	Bangalo re	27M	9,214.27	64.90	14,199	62.30	62.30	44.17	70.89%	24.8
1956 1	Atliq Blu	Bangalo re	24M	6,719.09	52.74	12,741	61.70	61.70	43.30	70.18%	24.8
1956 0	Atliq City	Bangalo re	26M	8,917.91	65.08	13,702	64.43	64.43	43.60	67.67%	27.8
1955 9	Atliq Exotica	Bangalo re	20M	6,942.89	53.93	12,874	51.23	51.23	37.17	72.54%	23.8
1955 8	Atliq Grands	Bangalo re	17M	5,428.21	44.05	12,323	47.13	47.13	32.20	68.32%	26.8
1856 3	Atliq Palace	Hyderab ad	14M	4,944.36	52.47	9,422	50.90	50.90	34.83	68.43%	26.8
1856 2	Atliq Bay	Hyderab ad	22M	6,148.32	65.01	9,457	78.67	78.67	55.73	70.85%	24.8
1856	Atliq	Hyderab	18M	5,682.37	65.61	8,661	70.20	70.20	49.47	70.47%	24.8
Total			554M	7,303.96	57.60	12,681	1,456.10	1,456.10	1,020.03	70.05%	25.8

Revenue by week no and category

category ● Business ● Luxury

