

Cucumber Report

16-Feb-2024, 5:21:53 pm

Start : Feb 16, 5:21:13.871 pm

End : Feb 16, 5:21:53.012 pm

Duration : 39.141 s

Features

Scenarios

Steps

PASSED - 3

FAILED - 0

SKIPPED - 0

PASSED - 7

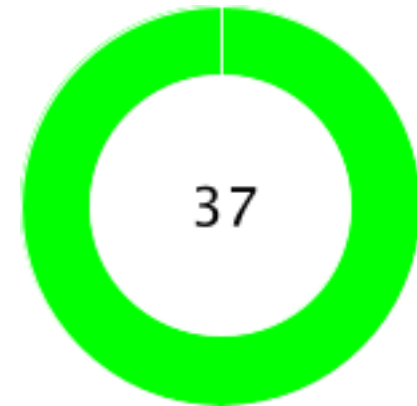
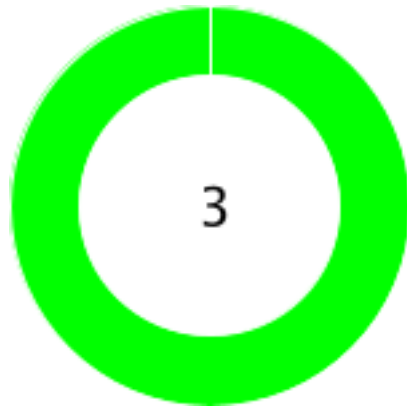
FAILED - 0

SKIPPED - 0

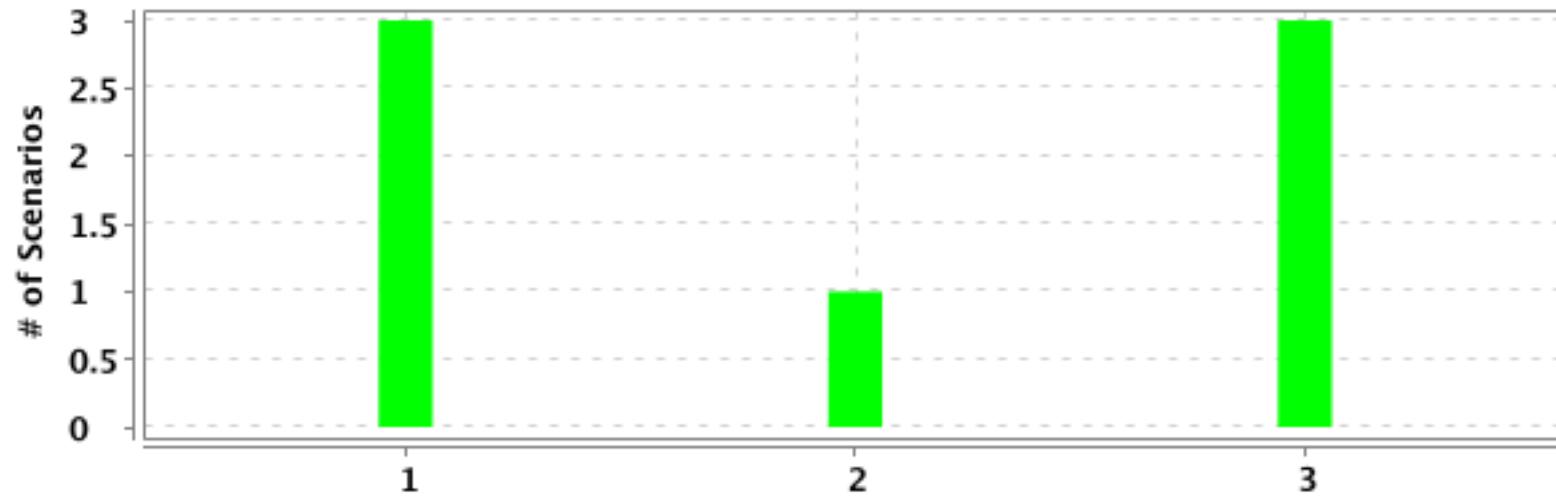
PASSED - 37

FAILED - 0

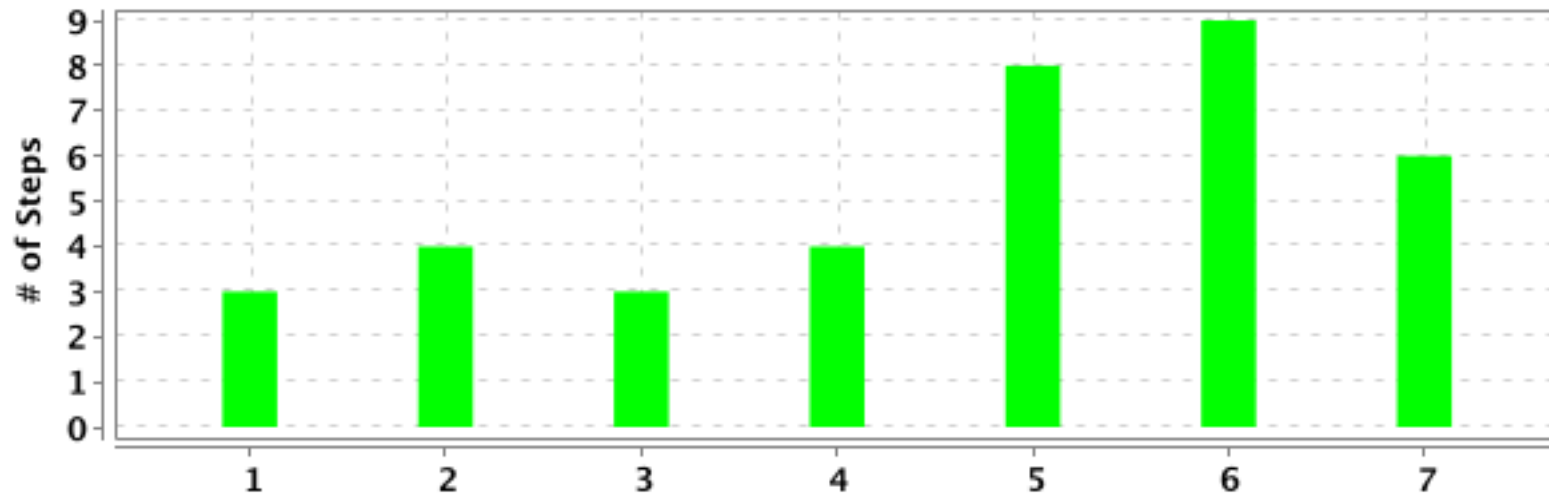
SKIPPED - 0



Feature		Scenario				Step			
Name	Duration	T	P	F	S	T	P	F	S
<u>Dashboard functionalities</u>	15.061 s	3	3	0	0	10	10	0	0
<u>Login to RoboDevops as super admin</u>	4.185 s	1	1	0	0	4	4	0	0
<u>Add/Update/Delete Tenants</u>	19.869 s	3	3	0	0	23	23	0	0





#	Feature Name	T	P	F	S	Duration
1	<u>Dashboard functionalities</u>	3	3	0	0	15.061 s
2	<u>Login to RoboDevops as super admin</u>	1	1	0	0	4.185 s
3	<u>Add/Update/Delete Tenants</u>	3	3	0	0	19.869 s

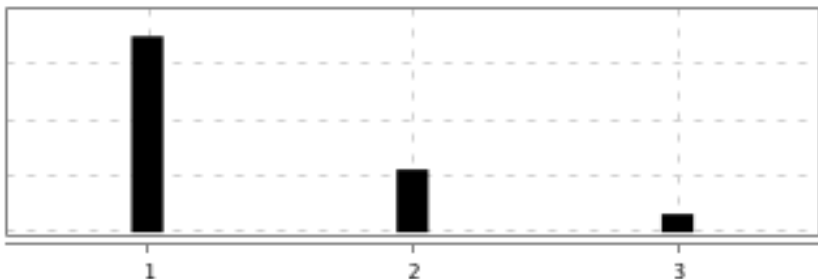



#	Feature Name	Scenario Name	T	P	F	S	Duration
1	<u>Dashboard functionalities</u>	<u>Dashboard statistics are displayed</u>	3	3	0	0	5.700 s
2		<u>Dashboard Build status information displayed</u>	4	4	0	0	4.876 s
3		<u>Dashboard Technology overview information displayed</u>	3	3	0	0	4.468 s
4	<u>Login to RoboDevops as super admin</u>	<u>Successful login with valid credentials</u>	4	4	0	0	4.184 s
5	<u>Add/Update/Delete Tenants</u>	<u>Adding a new tenant</u>	8	8	0	0	6.839 s
6		<u>Updating the tenant</u>	9	9	0	0	7.143 s
7		<u>Deleting the tenant</u>	6	6	0	0	5.875 s

Dashboard functionalities

PASSED	DURATION - 15.061 s	Scenarios		Steps	
/ 5:21:13.871 pm // 5:21:28.932 pm /		Total - 3		Total - 10	
		Pass - 3		Pass - 10	
		Fail - 0		Fail - 0	
		Skip - 0		Skip - 0	

Dashboard statistics are displayed

PASSED		DURATION - 5.700 s			Steps		
/ 5:21:13.873 pm // 5:21:19.573 pm /					Total - 3		
Dashboard functionalities					Pass - 3		
					Fail - 0		
					Skip - 0		

#	Step / Hook Details	Status	Duration
1	Given User signs in to the app	PASSED	1.756 s
2	When User is in Dashboard	PASSED	0.562 s
3	Then Statistics are displayed in Dashboard	PASSED	0.165 s
	Total Projects		
	Total Users		
	Total Applications		
	Total Pipelines		

Dashboard Build status information displayed

PASSED	DURATION - 4.876 s		Steps Total - 4 Pass - 4 Fail - 0 Skip - 0	
/ 5:21:19.582 pm // 5:21:24.458 pm /				
Dashboard functionalities				



#	Step / Hook Details	Status	Duration
1	Given User signs in to the app	PASSED	2.232 s
2	When User is in Dashboard	PASSED	0.553 s
3	Then Build status pie chart is displayed	PASSED	0.036 s
4	And Build status information are displayed	PASSED	0.035 s

Dashboard Technology overview information displayed

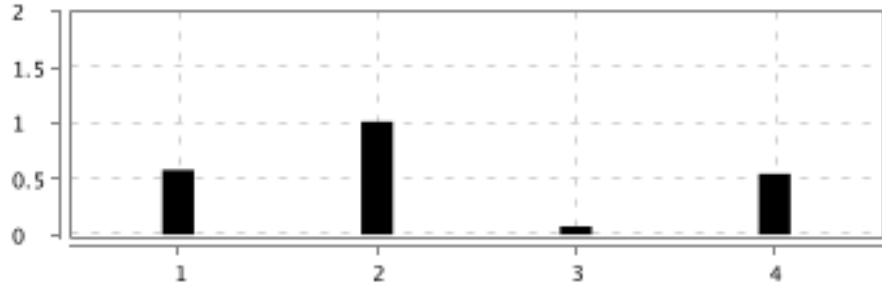

PASSED	DURATION - 4.468 s		Steps Total - 3 Pass - 3 Fail - 0 Skip - 0	
/ 5:21:24.464 pm // 5:21:28.932 pm /				
Dashboard functionalities				

#	Step / Hook Details	Status	Duration
1	Given User signs in to the app	PASSED	1.837 s
2	When User is in Dashboard	PASSED	0.551 s
3	Then Technology overview pie chart is displayed	PASSED	0.038 s

Login to RoboDevops as super admin



PASSED	DURATION - 4.185 s	Scenarios		Steps	
/ 5:21:28.945 pm // 5:21:33.130 pm /		Total - 1		Total - 4	
		Pass - 1		Pass - 4	
		Fail - 0		Fail - 0	
		Skip - 0		Skip - 0	

Successful login with valid credentials

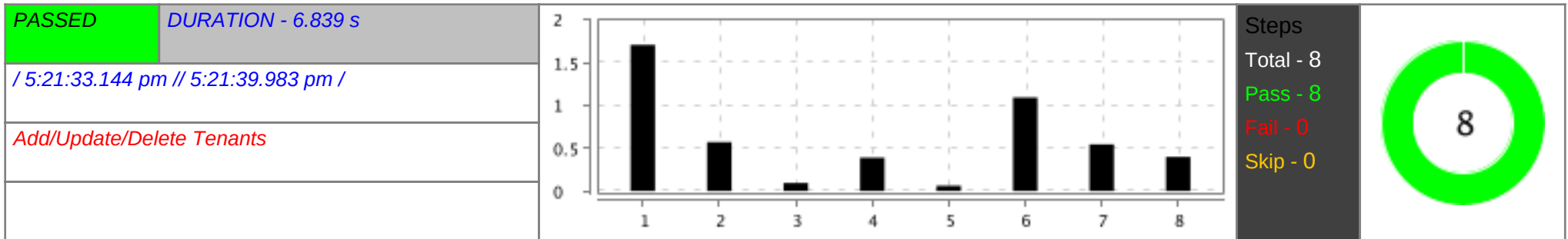
<div>PASSED</div> <div>DURATION - 4.184 s</div>		Steps	
/ 5:21:28.946 pm // 5:21:33.130 pm /		Total - 4	
Login to RoboDevops as super admin		Pass - 4	
		Fail - 0	
		Skip - 0	

#	Step / Hook Details	Status	Duration
1	Given User opens the RoboDevops login page	PASSED	0.580 s
2	When Enters username "manju.p@roboso.com" and password "Robo@1234"	PASSED	1.015 s
3	And Clicks on Continue button	PASSED	0.072 s
4	Then Successfully logged into the application	PASSED	0.546 s

Add/Update/Delete Tenants

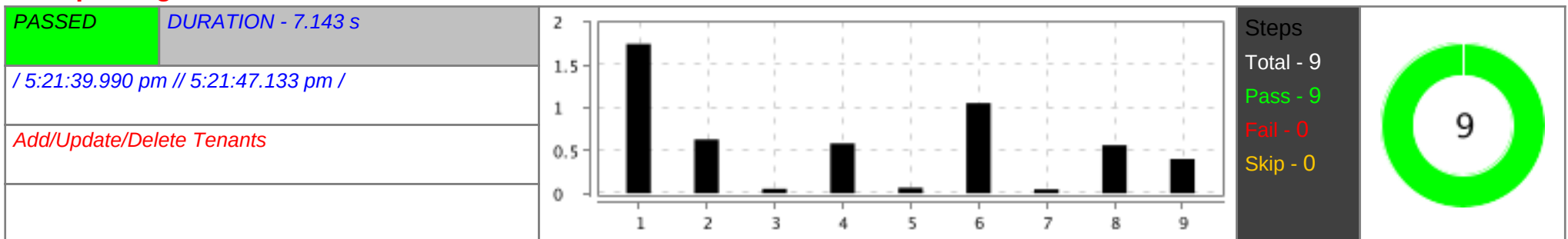
<div>PASSED</div>	<div>DURATION - 19.869 s</div>	<div>Scenarios</div> <div>Total - 3</div> <div>Pass - 3</div> <div>Fail - 0</div> <div>Skip - 0</div>	<div></div>	<div>Steps</div> <div>Total - 23</div> <div>Pass - 23</div> <div>Fail - 0</div> <div>Skip - 0</div>	<div></div>
<div>/ 5:21:33.143 pm // 5:21:53.012 pm /</div>					

Adding a new tenant



#	Step / Hook Details	Status	Duration
1	Given User signs in to the app	PASSED	1.710 s
2	When User clicks on Tenants menu	PASSED	0.572 s
3	Then Tenants page is displayed	PASSED	0.093 s
4	And Clicks on Add button	PASSED	0.390 s
5	Then Create tenant page is displayed	PASSED	0.063 s
6	When Enters tenants details and clicks on Create button	PASSED	1.095 s
	QA organization QA admin akshaya@robosoftin.com robosoftin.com		
7	Then Tenant created successfully message is displayed	PASSED	0.545 s
8	And Tenant is listed in tenants list	PASSED	0.400 s



Updating the tenant



#	Step / Hook Details	Status	Duration
1	Given User signs in to the app	PASSED	1.749 s
2	When User clicks on Tenants menu	PASSED	0.630 s
3	Then Tenants page is displayed	PASSED	0.052 s
4	And Clicks on Update button	PASSED	0.583 s

#	Step / Hook Details	Status	Duration
	QA organization		
5	And Update tenant page is displayed	PASSED	0.066 s
6	Then Update the tenant information	PASSED	1.057 s
	QA organization1 QA admin1 akshaya1@robosoftin.com robosoftin1.com		
7	Then Click on Update button	PASSED	0.046 s
8	Then Tenant updated successfully message is displayed	PASSED	0.563 s
9	Then Tenant is updated in the tenants list	PASSED	0.401 s
	QA organization1		

Deleting the tenant

PASSED		DURATION - 5.875 s			<div>Steps</div> <div>Total - 6</div> <div>Pass - 6</div> <div>Fail - 0</div> <div>Skip - 0</div>	
/ 5:21:47.137 pm // 5:21:53.012 pm /						
Add/Update/Delete Tenants						

#	Step / Hook Details	Status	Duration
1	Given User signs in to the app	PASSED	1.613 s
2	When User clicks on Tenants menu	PASSED	0.584 s
3	Then Tenants page is displayed	PASSED	0.082 s
4	And Clicks on Delete button and confirms deletion	PASSED	0.967 s
	QA organization		
5	Then Tenant deleted successfully message is displayed	PASSED	0.557 s
6	Then Tenant is removed from the tenants list	PASSED	0.000 s
	QA organization		